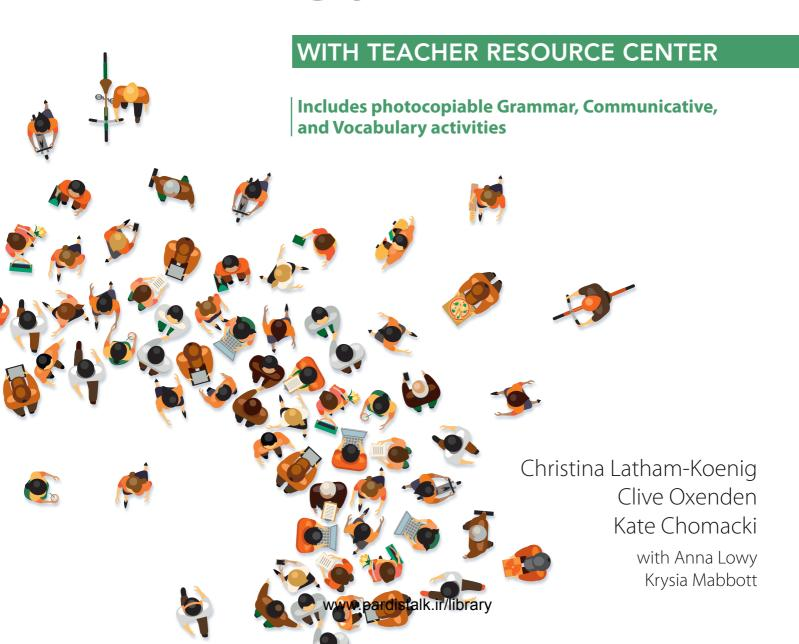


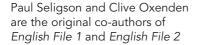
TEACHER'S GUIDE





TEACHER'S GUIDE

Christina Latham-Koenig Clive Oxenden Kate Chomacki with Anna Lowy Krysia Mabbott







198 Madison Avenue New York, NY 10016 USA

Great Clarendon Street, Oxford, 0x2 6DP, United Kingdom

Oxford University Press is a department of the University of Oxford. It furthers the University's objective of excellence in research, scholarship, and education by publishing worldwide. Oxford is a registered trade mark of Oxford University Press in the UK and in certain other countries

© Oxford University Press 2021

The moral rights of the author have been asserted First published in 2021 2025 2024 2023 2022 2021

10 9 8 7 6 5 4 3 2 1

All rights reserved. No part of this publication may be reproduced, stored in a retrieval system, or transmitted, in any form or by any means, without the prior permission in writing of Oxford University Press, or as expressly permitted by law, by licence or under terms agreed with the appropriate reprographics rights organization. Enquiries concerning reproduction outside the scope of the above should be sent to the ELT Rights Department, Oxford University Press, at the address above

You must not circulate this work in any other form and you must impose this same condition on any acquirer

Links to third party websites are provided by Oxford in good faith and for information only. Oxford disclaims any responsibility for the materials contained in any third party website referenced in this work

Photocopying

The Publisher grants permission for the photocopying of those pages marked 'photocopiable' according to the following conditions. Individual purchasers may make copies for their own use or for use by classes that they teach. School purchasers may make copies for use by staff and students, but this permission does not extend to additional schools or branches

Under no circumstances may any part of this book be photocopied for resale $% \left(1\right) =\left(1\right) \left(1\right)$

ISBN: 9780194906876 TEACHER'S GUIDE (PACK)

ISBN: 9780194906883 TEACHER'S GUIDE (PACK COMPONENT)

ISBN: 9780194906890 TEACHER RESOURCE CENTER ACCESS CARD (PACK COMPONENT)

ISBN: 9780194906906 TEACHER RESOURCE CENTER (PACK COMPONENT)

Printed in China

This book is printed on paper from certified and well-managed sources

ACKNOWLEDGMENTS

Back cover photograph: Oxford University Press building/David Fisher The authors would like to thank all the teachers and students round the world whose feedback has helped us to shape *English File*.

The authors would also like to thank: all those at Oxford University Press (both in Oxford and around the world) and the design team who have contributed their skills and ideas to producing this course.

Finally, very special thanks from Clive to Maria Angeles, Lucia, and Eric, and from Christina to Cristina, for all their support and encouragement. Christina would also like to thank her children Joaquin, Marco, and Krysia for their constant inspiration.

We would also like to thank the following for permission to reproduce the following photographs: Alamy pp.163 (Kiwi bird/Alamy Stock Photo), 172 (couple smiling/ PhotoAlto), 181 (Mont Blanc, Damiano Lavati), 195 (stethoscope/Michael Willis), 200 (black bear/FLPA), (rioting on the streets, Belfast/Michel Phillipot), (great white shark/Fuse), 206 (frightened couple/Aleksandr Davydov), 207 (fruit and vegetables/Image Source Plus), 212 (Lake Como/Ingold Pompe 93), Astronaut Buzz Aldrin/NASA Archive), 221 (woman eating chocolates/Blend Images); 227 (stack of newspapers/Johnny Greig), Frasers Autographs p.193 (Leo Tolstoy, Shulz, Charles Dickens, Elijah Wood, Damien Hirst); Getty pp.161 (mother and daughter/Image Source), 163 (man in suit/Goodluz); Shutterstock pp.163 (man in suit/Goodluz), 172 (smiling woman/dibrova, man), 176 (police officer/Betto Rodrigues), 180 (children in science lab), 181 (Moscow church), 193 (Wireimage/Britney Spears, Lindsay Lohan, PCA/Paris Hilton), (Barack Obama, Startraks Photo/Paris Hilton, Sipa Press/Usain Bolt, Peter Brooker/Paul McCartney, Ken McKay/Sean Connery), 200 (quicksand/ Daniel Lee Nutley), (fire/Julia Senkevich), 206 (upset family/Iakov Filimonov), (sad boy/wavebreakmedia), (man and woman with laptop), 207 (muzzled dog/ lightpoet), 208 (microphone/beau lark), 207 (man driving car/Minerva Studio, Swedish town), 218 (blood pressure monitor/romiri, pills/Mega Pixel, plaster/ Copter Pixel), 222 (tropical storm/Marc Serota); Oxford University Press pp.163 (penguin/Photodisc) 200 (Brazillian snake/Photodisc).

Illustrations by: Meiklejohn/Gavin Reece p.179; Roger Penwill pp.162, 166–168, 182, 196–198; John Haslam pp.164, 171, 174–175; Bess Harding p.170.

Contents

p.4 Syllabus checklist

p.8 Course overview

- Introduction
- What do Level 4 students need?
- For students

Student Book

Online Practice

Workbook

For teachers

Teacher's Guide

Teacher Resource Center

Classroom Presentation Tool

Class audio

Video

p.12 **Lesson plans**

p.12	File 1 A-B	Colloquial English 1
p.28	File 2 A–B	1&2 Review and Check
p.43	File 3 A-B	Colloquial English 2&3
p.60	File 4 A-B	3&4 Review and Check
p.72	File 5 A-B	Colloquial English 4&5
p.88	File 6 A-B	5&6 Review and Check
p.101	File 7 A-B	Colloquial English 6&7
p.117	File 8 A-B	7&8 Review and Check
p.129	File 9 A-B	Colloquial English 8&9
p.145	File 10 A-B	9&10 Review and Check

p.158 Photocopiable activities

p.158	Introduction
p.159	Grammar activity answers
p.161	Grammar activity masters
p.183	Communicative activity instructions
p.190	Communicative activity masters
p.214	Vocabulary activity instructions
p.218	Vocabulary activity masters

p.231 Workbook Answer Key

Syllabus checklist

		GRAMMAR	VOCABULARY	PRONUNCIATION
1				
6	A Questions and answers	question formation	figuring out meaning from context	intonation: showing interest
10	B It's a mystery	auxiliary verbs, the, the + comparatives	compound adjectives, modifiers	intonation and sentence rhythm
14	Colloquial English 1 gettin	g a job		

2				
16	A Doctor, doctor!	present perfect simple and continuous	illnesses and injuries	/ʃ/, /dʒ/, /tʃ/, and /k/
20	B Act your age	using adjectives as nouns, adjective order	clothes and fashion	vowel sounds
24	Review and Check 1&2			

3				
26	A Fasten your seat belts	narrative tenses, past perfect continuous, so / suchthat	air travel	irregular past forms, sentence rhythm
30	B A really good ending?	the position of adverbs and adverbial phrases	adverbs and adverbial phrases	word stress and intonation
34	Colloquial English 2&3 bo	oks		

4				
36	A Stormy weather	future perfect and future continuous	the environment, weather	vowel sounds
40	B A risky business	zero and first conditionals, future time clauses	expressions with take	linked phrases
44	Review and Check 3&4			

5				
46	A I'm a survivor	unreal conditionals	feelings	word stress in three- or four-syllable adjectives
50	B Wish you were here	wish for present / future, wish for past regrets	expressing feelings with verbs or <i>-ed / -ing</i> adjectives	sentence rhythm and intonation
54	Colloquial English 4&5 w	vaste		

SPEAKING	LISTENING	READING
politely refusing to answer a question, reacting to what someone says, tough questions	understanding the stages of a short interview	understanding questions, figuring out meaning from context
reacting to a story about something strange, You're psychic, aren't you?	following instructions	understanding facts vs theories
Doctor, doctor, health	understanding an anecdote	reading and summarizing
	3	
The joy of the age-gap friendship, managing discussions, politely disagreeing	understanding a discussion – opinions, explanations, examples	scanning several texts
Flight stories, telling an anecdote	understanding formal language	using a diagram to understand a text
	in announcements	gg
reading habits	predicting information	reading for pleasure
.caag .azc	president g morniage.	reading for product
the environment,	understanding examples	scanning for examples
climate change		
risk-taking	focusing on the main points	summarizing an argument
om organizations	undonatoralina uno a donal for alterna	ro co quining manifely and
emergency situations	understanding mood and feelings	recognizing positive and negative experiences
ways of talking about how we feel, wishes	understanding a poem	checking hypotheses

		GRAMMAR	VOCABULARY	PRONUNCIATION
6				
56	A Night night	used to, be used to, get used to	sleep	/s/ and /z/
60	B Music to my ears	gerunds and infinitives	music	words from other languages
64	Review and Check 5&6			

7				
66	A Let's not argue	past modals: must have, etc., would rather	verbs often confused	weak form of have
70	B It's all an act	verbs of the senses	the body	silent consonants
74	Colloquial English 6&7 pe	rformances		

8				
76	A Cutting crime	the passive (all forms); have something done; it is said that, he is thought to, etc.	crime and punishment	the letter u
80	B Fake news	reporting verbs	the media	word stress
84	Review and Check 7&8			

9				
86	A Good business?	clauses of contrast and purpose	advertising, business	changing stress on nouns and verbs
90	B Super cities	uncountable and plural nouns	word building: prefixes and suffixes	word stress with prefixes and suffixes
94	Colloquial English 8&9 adv	vertising		

10						
96	A Science fact, science fiction	quantifiers: all, every, both, etc.		science		stress in word families
100	B Free speech	articles		collocation: word pairs		pausing and sentence stress
104	Review and Check 9&10					
106	Communication	115 Writing	122	Listening	132	Grammar Bank

SPEAKING	LISTENING	READING	
sleep	understanding reasons	using contextual clues	
·			
music	understanding a talk	scanning across several texts	
role-playing an argument	understanding advice	identifying solutions to problems	
Guess what it is, describing photos	understanding instructions	understanding the principle of an experiment	
		'	
Beat the burglar, crime	using your knowledge of the world to help you understand	understanding truth and lies	
	formal advice		
Strange but true, the media	identifying the main	using heading to understand	
	events in news stories	the main point of a paragraph	
Misleading ads, advertising, business	understanding explanations	dealing with an authentic text	
cities	understanding place names	identifying advantages	
		and disadvantages	
science, talking about future possibilities	understanding specific explanations	understanding the language of speculation	
public speaking	identifying dos and don'ts	understanding context	
152 Vocabulary Bank 164	Appendix 165 Irregul	ar verbs 166 Sound Bar	

Course overview

Introduction .

Our aim with American English File third edition has been to make every lesson better and to make the package more student- and teacher-friendly. As well as the main A and B Student Book lessons, there is a range of material that you can use according to your students' needs, and the time and resources you have available. Don't forget:

- videos that can be used in class in every File: Colloquial English, Video Listening, and Can you understand these people?
- Quick Tests and File tests for every File, as well as Progress Tests, an End-of-course Test, and an Entry Test, which you can use at the beginning of the course
- photocopiable Grammar and Communicative activities for every A and B lesson, and a Vocabulary activity for every Vocabulary Bank

Online Practice and the **Workbook** provide review, support, and practice for students outside the class.

The **Teacher's Guide** suggests different ways of exploiting the Student Book depending on the level of your class. We very much hope you enjoy using *American English File third edition*.

What do Level 4 students need?

Level 4 students rightly feel that they are now high-level learners of English, and are ready to "push on" to become very proficient users of the language. To achieve this they need motivating materials and challenging tasks. They need clear objectives to focus on taking their skills to a higher level, as well as dealing with more complex language input. Finally, they need classes to be as fun and dynamic as they were at lower levels: there is no reason why higher-level lessons should become dry and over-serious. Students still want to enjoy their English classes – role-plays, language games, challenges, and quizzes are still as valuable pedagogically as ever, and can often be exploited more effectively at this level.

Grammar

- Improve their control of main structures
- Learn more complex grammar structures
- Opportunities to use and test their language instinct American English File third edition Level 4 puts an emphasis on reinforcing and putting into practice known grammar as well as learning new structures. It provides contexts for new language that will engage students, using real-life stories and situations, humor, and suspense. The **Grammar Banks** give students a single, easy-to-access grammar reference section, with example sentences on audio, clear rules, and common errors to avoid. There are at least two practice exercises for each grammar point. Students can look again at the grammar presented in the lesson on **Online Practice**. The **Workbook** provides a variety of practice exercises and the opportunity for students to use the new grammar to express their own ideas.

Vocabulary

- Systematic expansion of topic-based lexical areas
- Increase the range and variety of their vocabulary
- Opportunities to put new vocabulary into practice
 At this level, expanding students' vocabulary is the most
 visible and motivating measure of their progress. Many
 lessons are linked to the **Vocabulary Banks** which help
 present and practice the vocabulary in class, give an audio
 model of each word, and provide a clear reference so
 students can review and test themselves on their own.
 Students can also review the meaning and the pronunciation
 of new vocabulary on **Online Practice**, and find further
 practice in the **Workbook**.


Pronunciation

- "Fine-tuning" of pronunciation of difficult sounds
- Continue to develop their instinct for rules and patterns
- The ability to use appropriate rhythm and intonation Clear, *intelligible* pronunciation (not perfection) should be the goal of students at this level. There is a pronunciation focus in every lesson, which integrates clear pronunciation into grammar and vocabulary practice. There is an emphasis on the sounds most useful for communication, on word stress, and on sentence rhythm. **Online Practice** contains the Sound Bank videos which show students the mouth positions to make English vowels and consonants. They can also review the pronunciation from the lesson at their own speed. There is more practice of pronunciation in the **Workbook**, with audio, which can be found on **Online Practice**.

Speaking

- Up-to-date, stimulating topics to get them talking and exchanging opinions
- The key words and phrases necessary to discuss a topic
- Practice in more extended speaking
- Improvement in accuracy as well as further development of their fluency

We believe that a good topic or text is very important in motivating students to speak in class. Every lesson in *American English File Level 4* has a speaking activity which enables students to contribute their own knowledge, opinions, or experience.



Listening

- Motivating, integrated listening material
- Achievable tasks but with an increasing level of challenge
- Exposure to longer listenings and a wide variety of accents
- Exposure to authentic and colloquial spoken language For most students, listening is still the hardest skill and it is vital that listening material is both interesting and provides the right level of challenge. American English File Level 4 introduces some unscripted authentic listening alongside more controlled material in the main lessons to provide challenge and support appropriate to the level. These expose students to a wider variety of language, accent, and speed of speech with achievable but challenging tasks. The Colloquial English lessons give students practice in listening to unscripted authentic speech. On **Online Practice**, for each File students can find further listening practice related to the topic. They can also access the listening activities from every lesson, to practice on their own, and to read the script

Reading

• Engaging topics and stimulating material

to check anything that they have found difficult.

- Exposure to a wide variety of authentic text types
- Challenging tasks that help them read more skillfully
 Many students need to read in English for their work

Many students need to read in English for their work or studies, and reading is also important in helping to build vocabulary and to reinforce grammar. The key to encouraging students to read is to provide material where they feel there is a reason to read and tasks that help them to get the most out of a text. This level contains a variety of readings from real sources (newspapers, magazines, websites, forums, infographics) and have been chosen for their intrinsic interest and potential to generate a reaction. The opinions expressed in these texts do not necessarily reflect the views of the *American English File* authors or of Oxford University Press.

Writing

- Practice in planning, organizing, writing, and checking
- An awareness of register, structure, and fixed phrases
- A focus on "micro" writing skills

It is often difficult to motivate students to write at this level. In *American English File Level 4* each guided writing activity flows out of a main lesson to ensure that students have plenty of ideas to start with and focuses on key areas of language, style, and organization to help break the writing process down into a series of achievable tasks.

Students can use **Online Practice** to develop their writing skills further. The Discussion board also provides opportunities for informal written interaction.

Colloquial English

- Get used to listening to authentic colloquial speech
- The ability to deal with different speeds and accents
- Exposure to high-frequency colloquial phrases and idioms
- Techniques and strategies for participating in a conversation


The five Colloquial English lessons focus on an unscripted interview with a person who is an expert in his / her field and a spontaneous conversation between three people answering a question related to the lesson topic. There is also a "Looking at Language" focus, which looks at a particular aspect of functional language as used by the speaker. On **Online Practice**, students can use the interactive video to record themselves and hear their own voice as part of the conversation. The **Workbook** provides practice of all the language from the Colloquial English lessons.

Review

- Regular review
- Motivating reference and practice material
- A sense of progress

Students will usually only assimilate and remember new language if they have the chance to see it and use it several times. Grammar, Vocabulary, and Pronunciation are recycled throughout the course. After every two Files there is a two-page Review & Check section. The left-hand page reviews the grammar, vocabulary, and pronunciation of each File. The right-hand page provides a series of skills-based challenges, including street interviews, and helps students to measure their progress in terms of competence. These pages are designed to be used flexibly according to the

needs of your students. On **Online Practice**, for each File, there are three Check your progress activities. The first is a multiple choice activity for students to test themselves on the Grammar and Vocabulary from the File. The second is a dictation related to the topic and the language of the File for students to practice the new language in context. Finally, there is a **Challenge** activity, which involves a mini-research project based on a topic from the File. After every two Files, the Workbook contains a Can vou remember...? page, which provides a cumulative review of language students have covered in the Student Book.



Course overview

For students

Student Book -

The Student Book has 10 Files. Each File is organized like this:

A and B lessons


Each File contains two four-page lessons that present and practice **Grammar, Vocabulary**, and **Pronunciation** with a balance of reading and listening activities, and lots of opportunities for speaking. Every two Files (starting from File 2), the B lesson ends with a **Video Listening** section. All lessons have clear references to the **Grammar Bank, Vocabulary Bank**, and where relevant, to the **Sound Bank** at the back of the book.

Colloquial English

Every two Files (starting from File 1) there is a two-page lesson where students develop their ability to listen to authentic English and look at elements of natural language. Integrated into every Colloquial English lesson is an interview with an expert in his / her field, and a conversation.

Review & Check

Every two Files (starting from File 2) there is a two-page section reviewing the **Grammar**, **Vocabulary**, and **Pronunciation** of each File and providing **Reading**, **Listening**, and **Speaking**. The "Can you…?" section challenges students with engaging reading texts and street interview videos, which give students exposure to real-life English.




The back of the Student Book

The lessons contain references to these sections: Communication, Writing, Listening, Grammar Bank, Vocabulary Bank, and Sound Bank.

Online Practice _

For students to practice and develop their language and skills or catch up on a class they have missed.

- Look again: students can review the language from every lesson.
- **Practice:** students can develop their skills with extra Reading, Writing, Listening, and Speaking practice.
- **Check your progress:** students can test themselves on the main language from the lesson and get instant feedback, and try an extra challenge.
- **Interactive video** to practice the language from the Colloquial English lessons.
- **Sound Bank videos** to learn and practice pronunciation of English sounds.
- **Resources:** All Student Book audio, video, scripts, wordlists, and CEFR mapping documents.



Workbook

For language practice after class.

- All the Grammar, Vocabulary, and Colloquial English
 - Pronunciation exercises with audio.
 The audio can be accessed on Online Practice
 - Can you remember...? exercises for students to check their progress
 - Available with or without key



Say It app

For students to learn and practice the sounds of English

- Individual sounds
- Sounds in key words
- Speak and record functionality



10

For teachers

Teacher's Guide.

Step-by-step procedural notes for all the lessons including:

- an optional "books-closed" lead-in for every lesson.
- Extra challenge suggestions for ways of exploiting the Student Book material in a more challenging way if you have a stronger class.
- Extra support suggestions for ways of adapting activities or exercises to make them work with weaker students.
- Extra ideas for optional activities.

All lesson plans include answer keys and audio scripts. Over 50 pages of photocopiable activities.

Grammar

see pp. 159-182

 An activity for every Grammar Bank, which can be used in class or for self-study extra practice

Communicative

see pp.183-213

• Extra speaking practice for every A and B lesson

Vocabulary

see pp. 214-230

 An activity for every Vocabulary Bank, which can be used in class or for self-study extra practice

There is more information on page 158 of this Teacher's Guide about the photocopiable worksheets and tips on how best to use them.

Teacher Resource Center



- All the Student Book audio/video files and scripts
- Detailed lesson plans from the Teacher's Guide
- All the photocopiable activities from the Teacher's Guide
- All the Workbook audio files and scripts
- Tests and assessment material, including: an Entry Test;
 Progress Tests; an End-of-course Test; a Quick Test for every
 File; and complete test for every File. There are A and B
 versions of all the main tests and audio files for all the
 Listening tests
- CEFR documents





- The complete Student Book
- The complete Workbook
- All class audio and video, with interactive scripts
- Answer keys for exercises in the Student Book and Workbook

Class audio _

All the listening materials for the Student Book can be found on the **Teacher Resource Center**, **Classroom Presentation Tool**, **Online Practice**, and the **Class Audio CDs**.



Video listening

 Short documentaries for students at the end of even-numbered B lessons (2B, 4B, 6B, etc.)

Colloquial English


 Interviews and conversations that go with the Colloquial English lessons in the Student Book

Review & Check video

 Street interviews filmed in London, New York, and Oxford to accompany the Review & Check section

All the video materials for the Student Book can be found on the **Teacher Resource Center**, **Classroom Presentation Tool**,

Online Practice, and the Class DVD.



Questions and answers

G question formation

V figuring out meaning from context

P intonation: showing interest

Lesson plan

The topic and the grammar focus of this first lesson is questions. Even at this level, many Sts still have problems forming questions correctly. This lesson aims to review all aspects of question formation, including indirect questions, negative questions, and questions that end with a preposition. By the end of the lesson, Sts should be forming questions more accurately and more confidently, and we suggest that from then onwards you insist on questions always being formed correctly.

The lesson has two distinct halves. In the first half, Sts read two interviews from Q&A, a regular feature in *The Guardian* newspaper, with the gymnast Simone Biles and the actor Dan Stevens. They then focus on the grammar of guestion formation and this is followed by Pronunciation, which reviews how to use intonation in questions to show interest.

In the second half, the topic is job interviews and Sts read an article about the kind of "extreme" questions that some companies now use. The vocabulary focus is on figuring out the meaning of new words in a text from context. This is followed by a listening where Sts hear four speakers talk about strange questions they have been asked in interviews. The lesson ends with Speaking, where Sts role-play extreme interviews and write a question of their own.

If you would like to begin the first lesson without the book, there are two photocopiable "first day" activities on p.161 and pp.190-191 (instructions p.183).

There is an Entry Test in the Teacher Resource Center, which you can give Sts before starting the course.

More materials

For teachers

Photocopiables

Grammar introduction p.161 question formation p.162 Communicative Tell me about it pp.190–191 (instructions p.183) Ask me a question p.192

Teacher Resource Center

(instructions p.183)

Entry test

For students

Workbook 1A

Online Practice 1A

OPTIONAL LEAD-IN – THE QUOTE

Write the quote at the top of p.6 on the board and the name of the person who said it, or get Sts to open their books and

You could point out / elicit that Oscar Wilde (1854–1900), a playwright and poet, is famous in particular for his novel The Picture of Dorian Gray and play The Importance of Being Earnest. Elicit / Explain what indiscreet means.

Get Sts to discuss what they think it means. Do they agree with the quote?

1 READING & SPEAKING understanding

a Focus on the photos and ask Sts if they know anything about the two people. Elicit as much information as you can. If they don't know them at all, tell Sts that they are both very well known, and that after reading about them, they may want to watch Simone's competitions and / or watch some of Dan's TV shows or movies.

Give Sts time to read about who they are.

Elicit answers to the two questions and tell Sts if you know them and what you think of them.

b Focus on the two interviews and ask Sts what the title *Q&A* means (= *Questions and Answers*).

Then give Sts time to read the interviews and complete the questions. Point out the **Glossary**. You may also want to elicit / explain wallpaper (= the background pattern or picture you choose to have on the screen of your phone, computer, etc.) and the expression a quilty pleasure (= sth you enjoy, but think you shouldn't) in Dan's questions. Get Sts to compare with a partner, and then check

answers. You may want to point out that although Who would also fit Dan's question 4, it would not be a natural question to ask someone in an interview, as it would presuppose that the answer was a person, whereas the answer could be anything, e.g., a neighbor's dog, worrying about something, etc.

EXTRA SUPPORT Before Sts read the interviews the first time, check whether you need to pre-teach any vocabulary.

Simone Biles

1 What 2 did 3 don't 4 was 5 who 6 would 7 When 8 How 9 Which

Dan Stevens

1 When 2 do 3 What 4 What 5 Who 6 would 7 How 8 does 9 Do

c Focus on guestions 1–8 and go through them guickly, making sure Sts understand all the vocabulary. Highlight that the questions begin Who do you think...? not Who...? because the answers are implied rather than directly stated.

Now tell Sts to read the interviews again and to answer the questions with the celebrities' initials.

Get Sts to compare with a partner, and then check answers.

- 1 D question 9
- 2 S question 5
- 3 D question 7
- 4 S question 4
- 5 D questions 1 and 8
- 6 D questions 1, 2, 3, and 4
- 7 S question 7
- 8 S question 3

EXTRA CHALLENGE You could get Sts to close their books, and then call out some of the answers (or part of the answers) from the two *Q&A* questionnaires, to see if Sts can remember the questions, e.g.,

T I go for walks in Griffith Park, in LA.

Sts How do you relax?

T Oh, my gosh.

Sts What word or phrase do you most overuse?

Help with any other new vocabulary. Elicit or model the pronunciation of any difficult words.

- **d** Put Sts in pairs to decide which question is the most and least interesting, or too personal to ask a person you don't know well. You might want to tell Sts that they don't have to agree with each other.
 - Get feedback from various pairs.
- **e** Focus on the task and put Sts in pairs. Give them time to choose their six questions.

Now focus on the **Politely refusing to answer a question** box and go through it with the class. Elicit / Explain that these answers should be said very politely because usually, whoever asked you the question, didn't mean to be rude or intrusive.

Get Sts to ask and answer their questions. Encourage "questioners" to ask for more information where possible. Get feedback by asking Sts for any interesting / funny answers, and help with any vocabulary problems that came up.

EXTRA SUPPORT Demonstrate the activity by getting Sts to choose questions to ask you. Give reasonably full answers and encourage Sts to ask follow-up questions.

2 GRAMMAR question formation

a 1.2 Focus on the instructions and make sure Sts understand the situation.

Play the audio once the whole way through for Sts just to listen

Now play the audio again for Sts to write the four questions. If necessary, give Sts the first word of each question: *What, How, Don't, Can.*

Get Sts to compare with a partner, and then play the audio again if necessary.

Check answers.

- 1 What brings you to Toronto?
- 2 How long are you going to be in Toronto for?
- 3 Don't you like Toronto?
- 4 Can you tell us if there's any truth in that?

1.2

(script in the Student Book on p.122)

J = journalist, C = Cindy

All four journalists Excuse me..., Cindy..., Excuse me..., Cindy..., Excuse me....

- J1 Just a few questions...
- **C** OK, OK, but you have just one minute.
- J1 What brings you to Toronto?
- (I'm here to accept an award and do some interviews.
- J2 How long are you going to be in Toronto for?
- C Just 48 hours, then I'm flying back to the States.
- J3 That's a very short stay. Don't you like Toronto?
- C I love Toronto, but unfortunately my new movie starts shooting on Monday.
- J4 There've been rumors that you and your husband are having relationship problems. Can you tell us if there's any truth in that?
- No, no, no, no. No comment. No, no more questions.
- **b** Focus on the task and go through the questions. Make sure Sts remember what, for example, an auxiliary verb is (*do*, *have*, etc.).

Do it as a whole-class activity, or put Sts in pairs and then check answers.

a question that ends with a preposition = 2 a subject question, where there is no auxiliary verb = 1 a question that uses a negative auxiliary verb = 3 an indirect question = 4

c Tell Sts to go to **Grammar Bank 1A** on *p.132*. If your Sts have not used the *American English File* series before, explain that all the grammar rules and exercises are in this part of the book.

Grammar notes

The **Grammar notes** in this Teacher's Guide aim to add more information to the notes and rules on the **Grammar Bank** pages in the Student Book. There is a direct link between the number of each rule in the Teacher's Guide and the Student Book. If there is no extra information about a rule in the Teacher's Guide, this is either because we assume that Sts at this level should already know it, or because all the information needed is on the Student Book page.

Question formation

• Rule 1: basic word order in questions

Sts at this level should be familiar with basic rules regarding question formation, though they may still be making mistakes, especially when they speak.

• Rule 2: word order in negative questions

The word order is the same as in regular questions, i.e., just add *n't* to the auxiliary verb, e.g., *Aren't* you going to come? Why didn't you tell me?

You may want to point out that when full forms are used, you have to put the *not* between the subject and verb, e.g., *Are you* **not** *going to come? Why did you* **not** *tell me?*

You should point out to Sts that it is much more common to use the contracted negative, especially in spoken English.

Indirect questions

You may want to highlight that in this kind of question, the question is formed in the first part (*Can you tell me...?* etc.) and the main question becomes a regular clause.

Other expressions followed by the word order of indirect questions

Highlight that we only use a question mark when the introductory phrase is a question, e.g., Could you tell me...? Do you have any idea...? Where the introductory phrase is <u>not</u> a question, e.g., *I'm not sure..., I wonder...*, then the sentence ends with a period.

Focus on the example sentences for **question formation** and play audio **1.3** for Sts to listen and repeat. Encourage them to copy the rhythm. Then go through the rules with the class.

Repeat for indirect questions **1.4**.

Then go through the **Other expressions followed by** the word order of indirect questions box with the class.

Now focus on the exercises and get Sts to do them individually or in pairs.

If they do them individually, get them to compare with a partner. Check answers, getting Sts to read the full questions.

- 1 Should I tell her how I feel?
- 2 How long have you known your best friend?
- 3 Could you tell me when the next train leaves?
- 4 What are you thinking about?
- 5 What do you like doing on the weekend?
- **6** What kind of music does Junko like listening to?
- 7 Do you know what time the movie finishes?
- 8 How many students came to class yesterday?
- **9** Do you remember where the restaurant is?
- 10 Who does the housework in your family?

h

- 1 How often do you usually exercise?
- 2 Who wrote The Great Gatsby?
- 3 Could you tell me how much this book costs?
- 4 I can't remember where I parked my car this morning.
- **5 Did you enjoy** your trip to Paris last weekend?
- 6 What kind of work does your sister do?
- 7 Who ate / has eaten the last cookie?
- 8 Do you know what time the swimming pool opens on Saturdays?
- 9 Why didn't / doesn't your sister like the present you gave her?
- **10 Do you have to** play your music so loud?

Tell Sts to go back to the main lesson 1A.

EXTRA SUPPORT If you think Sts need more practice, you may want to give them the **Grammar** photocopiable activity at this point.

d Put Sts in pairs, **A** and **B**, preferably face-to-face. Tell them to go to **Communication Indirect questions**, **A** on p.106, **B** on *p.110*.

Go through the instructions and make sure Sts know what they have to do.

Monitor and help where necessary.

Check answers by getting some Sts to ask their questions. Finally, help with any new vocabulary, and elicit or model the pronunciation.

Tell Sts to go back to the main lesson 1A.

3 PRONUNCIATION intonation: showing interest

Pronunciation notes

Non-native speakers can unintentionally sound uninterested or even unfriendly if they use very flat intonation. The first two exercises focus on encouraging Sts to use a wide voice range when asking questions, and on stressing words.

These exercises do not focus specifically on distinguishing between the different intonation patterns for yes / no questions and question-word questions (yes / no questions usually have a rising intonation and question-word questions a falling intonation). In practice, we think it is very hard for Sts to notice this distinction, and, in addition, native speaker intonation is constantly changing, especially among young people.

In exercises **c**, **d**, and **e**, Sts focus on using interested intonation to respond to what someone says. This is another context in which using flat intonation (e.g., when responding Really?) can unintentionally convey a lack of interest.

a **1.5** Focus on the task. Tell Sts they are going to hear someone asking each question twice – once with interested intonation and once not – and they must decide which one has the more interested intonation. Play the audio once the whole way through for Sts just to listen.

Now play the audio again, pausing if necessary after each question has been asked twice.

Check answers. Elicit what difference Sts notice between the interested and uninterested intonation.

1 a 2 b 3 b 4 a 5 b

1.5

See guestions in the Student Book on p.7

b 1.6 Tell Sts they will hear the five questions again with interested intonation. They must listen and then repeat the question, copying the intonation.

Play the audio, pausing after each question for Sts to listen and repeat.

1.6

See questions in a in the Student Book on p.7

Now repeat the activity, getting individual Sts to repeat each question.

c **1.7** Focus on the **Reacting to what someone says** box and go through it with the class.

Tell Sts they are going to hear five conversations, each starting with the guestions in **a** in the same order, and they must fill in the blanks in the four reactions. Point out that the first one (Wow) has been done for them, and make sure Sts remember what a vegan is.

Play the audio once the whole way through for Sts just to listen.

Then play the audio again, pausing after each conversation for Sts to complete the expressions and questions. Get Sts to compare with a partner, and then play the audio again as necessary.

Check answers.

2 Why not 3 Me too 4 How interesting 5 Oh, really

① 1.7

W = woman, M = man

1

W Do you have a big family?

M Yes, actually, I'm one of seven. I have five sisters and a brother.

W Wow! That's a huge family.

2

M What don't you like about the place where you live?

W Well, for one thing, I don't like my neighbors very much.

M Why not? What's wrong with them?

3

W What sports or games are you good at?

M Well, I'm not really very athletic, but I'm quite good at chess.

W Me too! We could play a game one day.

4

W Do you think you have a healthy diet?

M Yes, very. In fact I'm a vegan, so I only eat fruit and vegetables, and grains, and no meat or fish.

W How interesting! How long have you been a vegan?

5

M What makes you feel happy?

 $\ensuremath{\mathsf{W}}$ Lots of things. Uh…like buying new shoes.

M Oh really? I can't think of anything worse!

d 1.8 Tell Sts that this time they are just going to hear the responses and they must repeat them. Highlight that with these responses, it is also very important to use interested intonation. Encourage them to use a wide voice range and to get the correct rhythm.

Play the audio, pausing after each response for Sts to listen and repeat.

1.8

- 1 Wow! That's a huge family.
- 2 Why not? What's wrong with them?
- 3 Me too! We could play a game one day.
- 4 How interesting! How long have you been a vegan?
- 5 Oh really? I can't think of anything worse!

Now repeat the activity, eliciting responses from individual Sts.

e Put Sts in pairs and get them to ask and answer the questions in **a**. Encourage them to use interested intonation and to react to their partner's answers. You could get some pairs to practice in front of the class.

4 READING & VOCABULARY figuring out meaning from context

- **a** Focus on the cartoon and do the questions as a whole-class activity, or put Sts in pairs and then get some feedback.
- **b** Focus on the task and give Sts time to read the title and first paragraph.

Now focus on questions A–G and make sure Sts understand all the vocabulary, especially a *résumé* (= a written record of your education and the jobs you have done).

Put Sts in pairs and get them to answer the questions. Get some feedback and elicit which question Sts would least like to answer. You could tell Sts which question you would least like to be asked. **EXTRA SUPPORT** Read aloud the title and first paragraph, and do the task as a whole class, asking the questions to individual Sts.

c Focus on the article and give Sts time to read it and complete it with questions A–G, and find out how the questions should be answered.

Get Sts to compare with a partner, and then check answers.

EXTRAIDEA You may want to tell Sts what kind of companies the ones mentioned in the article are:

The Phoenix Partnership, Palantir Technologies, and Clearwater Analytics are software companies.

Condé Nast is a mass media company that publishes magazines.

Page Group and Switch Consulting are recruitment companies. Badoo is a dating-focused social network.

EXTRA SUPPORT Before Sts read the article the first time, check whether you need to pre-teach any vocabulary, but not the highlighted words and phrases.

1 G 2 C 3 E 4 B 5 D 6 A 7 F

Finally, ask Sts if they would now feel more confident answering the questions.

- d Focus on the Guessing the meaning of new words and **phrases** box and go through it with the class. Many of the texts in American English File Level 4 have glossaries, but obviously there will sometimes be other words whose meaning Sts can't guess and will want to check with a dictionary. Nowadays, many Sts will use online dictionaries via their phones. While these can be very useful, it's worth pointing out to Sts that there are circumstances, e.g., in exams, when they need to try to guess the meaning of words, and that if they always rely on their phones, they won't develop this skill. It is also sometimes not easy to find phrases or idioms in dictionaries, which is another reason for developing the skill of guessing from context. Now tell Sts to read the article again, trying to guess what the highlighted words and phrases mean. In pairs, Sts compare guesses.
- e Now get Sts to match the highlighted words and phrases to definitions 1–8.
 Check answers. Elicit or model pronunciation.
- 1 gut feeling
 2 foolproof
 3 light-hearted response
 4 geek
 5 work-life balance
 6 the point of
 7 good-natured rivalry
 8 job-seekers

Find out how many of the words Sts guessed correctly and help with any other vocabulary problems.

f Focus on the task and make sure Sts understand *genuine* /'dʒenyuɪn/ (= real). Elicit or model its pronunciation.

Quickly go through the questions, making sure Sts understand all the vocabulary. If Sts ask about the companies mentioned in parentheses, you could tell them that Airbnb allows people to rent accommodations, Banana Republic and Next are clothing companies, Redbox software is a computing company, TES Global helps teachers and schools worldwide, and General Electrics is a multinational company dealing in transportation, renewable energy, healthcare, etc.

Put Sts in pairs or small groups to discuss what the questions tell the interviewers about the candidate, and whether this type of question really helps to choose the best candidate.

Get some feedback from various pairs or groups. You could tell Sts what you think or if you have been asked any similar questions at interviews.

g Put Sts in pairs and have them choose two questions in **f** to ask their partner.

Get some feedback for each question if possible, or ask Sts for the most interesting answers they heard.

5 LISTENING understanding the stages of a short interview

- **a** Focus on the questions and elicit answers from the class. If you have a class of older adults, all of whom are likely to have had some kind of job interview, you could put Sts in pairs and then get some class feedback. Find out if any Sts have been asked tough interview questions as in the article in **4**.
- **b 1.9** Focus on the task and the chart. Give Sts time to look at the four fill-in-the-blank questions, and elicit / teach the meaning of *reincarnated* in 4.

Play Speaker 1 all the way through and then pause the audio. Get Sts to complete the question.

Check the answer.

Now repeat the process for the other three speakers.

EXTRA SUPPORT Read through the script and decide if you need to pre-teach any new vocabulary before Sts listen.

- 1 have dinner, three people
- 2 have, boyfriend, get pregnant
- 3 practice philosophy
- 4 What animal

1.9

(script in the Student Book on p.122)

I = interviewer, D = Dominic, H = Heidi, S = Sean, A = Alice

- 1 Dominic
- I Have you ever been asked a strange question in an interview?
- D Yes, it was my first interview when I was applying to Sarah Lawrence University in New York – where I'm studying now.
- I What was the question?
- D The question was, "If you could have dinner with three people from the past, who would you choose and why?"
- I And what did you answer?
- I It was one of the first questions I was asked, and I said, "I can't answer this right now. Can I answer at the end?" because I couldn't think of anyone. So they said "OK," and then they asked me the question again later, and I said something ridiculous like John Lennon, um, Picasso, and...uh...I can't even remember who the third person was, it was another sort of artist or musician I think.
- I Do you think it was a good question?
- D Yes, because it made me think I mean, it wasn't something I was expecting at all, and all the other ones were more yes / no, direct questions, so this one made me think a little more.
- I And you got in?
- D Yes, I did.
- 2 Heid
- Have you ever been asked a strange question in an interview?
- H Yes, I have. That was many years ago, it was one of my first job interviews, in London, actually, after I moved to London from Germany. It was for a financial department, and the manager who interviewed me, I can't remember, but I believe he, he must have been German he asked me, "Do you have a boyfriend?" and "Are you planning to get pregnant?"

- I That's illegal now, isn't it?
- H Yes, I know, I believe that was illegal then.
- I And what did you answer?
- H I said no, I didn't have a boyfriend, and I had no plans to get pregnant any time soon, but at that point, it was pretty clear to me that I did not want to work for that company.
- 3 Sean
- Have you ever been asked a strange question in an interview?
- S Yes. I was being interviewed for a job with an advertising agency and the interviewer kept checking information on my résumé and then asking me about it, and he saw that I'd studied philosophy in college, and he said, "Oh, I see that you studied philosophy in college. Do you still practice philosophy?"
- I What did you answer?
- S I said the first thing that came into my head I said, "Well, I still think a lot."
- I Was the interviewer impressed?
- 5 Well, he obviously liked the answer, because I got the job.
- 4 Alice
- I Have you ever been asked a strange question in an interview?
- A There's one I can think of, which was when I was being interviewed for a job with a company in Canada.
- I What was it?
- A Well, the interviewer asked me, "What animal would you like to be reincarnated as?"
- I Weird guestion!
- A Totally.
- I What did you say?
- A So I said a cat because it was the first thing I thought of and because cats have a good life well, at least in the US they do. And then the interviewer immediately looked embarrassed and said that he'd been told to ask me that question to see how I'd react, but that he thought it was a stupid question.
- I What happened in the end?
- A I didn't get the job, so maybe the interviewer wasn't very fond of cats!
- **c** Now tell Sts they will hear the audio again and this time they must take notes on how the people answered the questions and what happened in the end. Give Sts time to see if they can remember any of the answers.

Play the audio, pausing after each speaker to give Sts time to take notes. Play again if necessary.

Get Sts to compare with a partner, and then check answers.

EXTRA SUPPORT Check the answers to the first question (*How did they answer?*), then play the audio again and check the answers to the final question.

	How did they answer?	What happened in the end?		
1	I can't answer this right now. Can I answer this at the end? John Lennon, Picasso, and another artist or musician (he can't remember).	He was accepted into the college.		
2	No, I don't have a boyfriend, and I have no plans to get pregnant.	She decided immediately that she didn't want to work for that company.		
3	Well, I still think a lot.	He got the job.		
4	A cat	She didn't get the job.		

EXTRA SUPPORT If there's time, you could get Sts to listen again with the script on *p.122*, so they can see exactly what they understood / didn't understand. Translate / Explain any new words or phrases.

d Do this as a whole-class activity and elicit opinions.

6 SPEAKING

a Put Sts in pairs, A and B, preferably face-to-face. Tell them to go to Communication Tough questions, A on p.106, B on p.110.

Go through the instructions and make sure Sts know what they have to do. Make sure too that Sts understand the questions they're going to ask. You may need to explain, for example, *aspect* and *desert island* in **A**'s questions and *treat*, *superhero*, and *lead role* in **B**'s questions.

Get Sts to decide what kind of company they are interviewing for and then tell each other.

Tell Sts **A** to start by asking their partner the eight interview questions.

Monitor and help Sts, correcting any errors with question formation.

When they have finished, Sts **A** should tell their partner if they have got the job and why, or why not if they didn't succeed.

Then they switch roles.

Get feedback to find out if there were any particularly interesting answers. With a show of hands, you could also find out how many Sts got the jobs.

Finally, help with any new vocabulary, and elicit or model the pronunciation.

Tell Sts to go back to the main lesson 1A.

b Focus on the task and give Sts time to write their question. You might want to remind Sts that the aim of the question is for potential future employers to get information about the candidate's personality and / or abilities.

EXTRA SUPPORT You could tell Sts to look back at all the previous questions in the lesson to help them with ideas, or elicit a few possible questions from the class so that Sts know what they have to do. Then get Sts to write their question in pairs. For **c**, divide the class in half (with one student from each pair in each group) for the mingle.

Monitor and correct any mistakes in question formation.

EXTRA CHALLENGE Get Sts to write two or three questions.

- c If possible, get Sts to stand up and move around the class, asking as many other Sts as possible their question.

 Help with any general vocabulary problems that came up.
- **d** Do this as a whole-class activity and elicit opinions.

1B It's a mystery



- **V** compound adjectives, modifiers
- P intonation and sentence rhythm

Lesson plan

The topic of the lesson is understanding and explaining mysterious and unusual events.

The first half of the lesson starts with a reading based on a true story of the disappearance of three lighthouse keepers in Scotland. Sts then listen to the end of the story, in which a detective tries to solve the mysterious disappearance of the men. This is followed by the grammar focus on auxiliary verbs, which includes both review of tag questions and So do I / Neither do I, and the use of auxiliaries for emphasis and in reply questions. Sts then work on intonation and sentence rhythm in questions and sentences using auxiliaries. Finally, the first half of the lesson ends with Sts pretending to be psychics and completing sentences about a partner.

In the second half of the lesson, the focus shifts to an unusual personality test. Sts listen to a mysterious voice guiding them on a walk through a forest. They listen to some instructions, make notes, and then analyze their answers. Sts then discuss other non-mainstream ways of analyzing personality. Grammar in Context focuses on how to use the structure the..., the... + comparatives, e.g., the sooner, the better. This is followed by Vocabulary, where Sts expand their vocabulary of compound adjectives to describe personality, and use modifiers and compound adjectives to talk about people they know.

More materials

For teachers

Photocopiables

Grammar auxiliary verbs p.163 Communicative What's in a signature? p.193 (instructions p.183)

For students

Workbook 1B

Online Practice 1B

OPTIONAL LEAD-IN – THE QUOTE

Write the quote at the top of *p.10* on the board and the name of the person who said it, or get Sts to open their books and read it.

Elicit who Sherlock Holmes and Arthur Conan Doyle (1859–1930) are.

Get Sts to say what they think the quote means and whether they agree with it. You may want to tell them that this sentence, or slight variants of it, is something that Holmes says in many different stories and is one of his main strategies for detecting.

1 READING & LISTENING understanding facts vs. theories

a Do the questions as a whole-class activity. If Sts don't recognize any of the names, tell them not to worry because they are going to find out.

EXTRA SUPPORT If Sts have heard about some of these mysteries, write their ideas on the board to help with the listening in **b**.

b 1.10 Play the audio, pausing after each story to elicit as much information as possible about each mystery. Now ask Sts what the three stories have in common.

They are all unsolved mysteries.

1.10

(script in the Student Book on p.122)

On December 4th, 1872, a ship called the *Mary Celeste* was found floating in the Atlantic. There was no one on board. The ship wasn't damaged, and everything was in order, although the lifeboat was missing. None of the crew or passengers were ever seen again. On March 4th, 1989, a huge ship called the *USS Cyclops* left Barbados with 300 people on board, and sailed into what we now call the Bermuda Triangle. Then it disappeared without a trace. No distress call was made, and no bad weather was reported in the region. A huge search for the *Cyclops* was launched – boats and planes scoured the area for wreckage or survivors – but nothing of the enormous ship was ever seen again.

On July 2nd, 1937, Amelia Earhart, the famous American aviator, took off with her navigator from New Guinea, in a small plane, on the last stage of their around-the-world flight. It was the last time they were seen alive. Four million dollars were spent on the search, but no trace of Amelia or the navigator was ever found.

Finally, ask Sts if they think we will ever find out what happened. You might want to tell Sts the following:

- After looking at all the facts, the most likely conclusion is that the captain and crew of the *Mary Celeste* panicked, thinking their ship was going to sink because the pump was making a strange sound, and took the lifeboat along with the navigational instruments. There was a terrible storm, and their lifeboat probably sank.
- The U.S. Navy says in its official statement about the *Cyclops*, "The disappearance of this ship has been one of the most baffling mysteries in the annals of the Navy, all attempts to locate her having proved unsuccessful."
- Some remains were found in 2018 on Nikumaroro island, in the western Pacific Ocean, that might be Amelia Earhart's.
- **c 1.11** Focus on the article and the photos to make sure Sts know what a *lighthouse* is (= a tower or other building that contains a strong light to warn and guide ships near the coast) and *lighthouse keepers*. Highlight that this is a true story, and the photo of the men is one that appeared in newspapers at the time.

Now focus on the task. Play the audio for Sts to read and listen at the same time. You might want to tell them that 75 ft (feet) = 23 m.

EXTRAIDEA You may want to tell Sts that a movie about this mystery, called *The Vanishing*, was released in 2019.

EXTRA SUPPORT Read through the article and decide if you need to pre-teach any new vocabulary before Sts listen, but not the words in **d**.

1.11

See article in the Student Book on p.10

Now tell Sts to cover the article. Focus on the two sections and questions 1–5, making sure Sts know the meaning of *facts* and *theories*.

Put Sts in pairs and get them to answer the questions. Focus on *The facts* and check answers to questions 1 and 2. Then focus on *The theories*, eliciting the ones mentioned in the article, and getting Sts to respond to them in questions 4 and 5.

- 1 Three new lighthouse keepers arrived at the island to relieve the men who had been working there for three months, but they had all disappeared.
- 2 the lighthouse door was unlocked a chair was knocked over one rain jacket was hanging on its hook, but the other two had disappeared the clocks had stopped the last entry in the log book was 9 a.m. on December 15th
- 3 The men had argued about a woman; they had been kidnapped by German agents; they had been carried away by a sea serpent, a giant bird, or a boat full of ghosts.
- **d** Tell Sts to uncover the article and complete the definitions. Get Sts to compare with a partner, and then check answers. Elicit or model the pronunciation, and highlight that the first *a* in *extraordinary* is silent.
- 1 puzzle 2 baffle 3 remote 4 extraordinary 5 trace 6 solve
- e **① 1.12** Tell Sts that they are going to listen to the rest of the story. Focus on the task and elicit who Muirhead /'myurhed/ is (an Edinburgh police officer). Point out the **Glossary** and go through it with the class.

Play the audio once the whole way through for Sts just to listen and get the gist of the story. You might also want to tell them that 100 ft (feet) = 30 m.

If necessary, play the audio again, pausing at intervals to give Sts time to answer the questions.

Check answers.

EXTRA SUPPORT Read through the script and decide if you need to pre-teach any new vocabulary before Sts listen.

Muirhead thought that the men had been washed away by an enormous wave.

People rejected his idea at the time.

Now people think that small waves can combine to create a huge wave, which swept the men away.

1.12

(script in the Student Book on p.122)

An Edinburgh police officer, Robert Muirhead, was sent to the island to solve the mystery. Muirhead was a hard-working, practical investigator, and not at all superstitious. Among other clues, he

found equipment lying all over the island, and also a huge rock, much too heavy for any men to carry, lying on the steps leading up to the lighthouse. In the end, the only explanation he could think of was that the men had been carried off by an enormous wave. Muirhead's explanation was immediately rejected. But more than 100 years later, in 1995, the ship *Queen Elizabeth II* was hit by a 100-foot wave that, according to her captain, "came out of the darkness" and "looked like the White Cliffs of Dover." Then a paper published in a scientific journal recently proved that the "monster wave," which for centuries had been considered a sailors' myth, is a mathematical reality: many smaller waves can suddenly combine in mid-ocean and create a huge wave of devastating force. Most marine scientists now agree that it is a naturally occurring – though rare – event.

So finally, the only explanation that fits the facts is that the three

So finally, the only explanation that fits the facts is that the three lighthouse men had rushed out to attend to some emergency and had then been swept away by an enormous wave. Inspector Muirhead, it now appears, was almost certainly right. He solved the case back in 1901, but he had to wait another century for the proof.

However, science still cannot answer all the questions surrounding the Flannan Islands mystery. Why did one man leave his rain jacket behind? Why were the bodies of the men never found? Maybe these are things we will never know.

- f Focus on the task and give Sts time to read items 1–5.
 Play the audio again, pausing after each item has been mentioned to give Sts time to make notes.
 Get Sts to compare with a partner, and then check answers.
- 1 A huge rock was lying on the steps leading up to the lighthouse, but it would have been too heavy for anyone to carry, so it adds evidence to the idea of the huge wave.
- 2 The ship *Queen Elizabeth II* was hit by a 100-ft wave in 1995, a modern example of Muirhead's theory.
- 3 A paper in a scientific journal has recently been published saying that monster waves really exist.
- **4** 1901 was the date when Muirhead actually solved the mystery, but then there was no proof.
- **5** There are some things we will never know the answers to.

EXTRA SUPPORT If there's time, you could get Sts to listen again with the scripts on *p.122*, so they can see exactly what they understood / didn't understand. Translate / Explain any new words or phrases.

2 GRAMMAR auxiliary verbs

a Tell Sts they are now going to tell each other about some more mysteries or unusual events that are difficult to explain, sharing any experiences they have had or stories they have heard. You could teach the term *paranormal* (= that cannot be explained by science or reason and that seems to involve mysterious forces).

Focus on the **Reacting to a story about something strange** box and go through it with the class.

Now focus on the task and make sure Sts understand all the vocabulary, especially a *UFO* (= an unidentified flying object), a *psychic* (= a person who claims to be able to predict the future or communicate with dead people), and a *faith healer* (= a person who treats sick people through the power of belief or prayer). Elicit or model pronunciation, especially *psychic* /'saɪkɪk/.

Give Sts a few minutes to think about a story they want to tell.

Put Sts in small groups of four or five and get them to tell their stories. The Sts who are speaking should give as many details as possible, and those listening should try to react to the stories.

Monitor and help, if necessary, while Sts are talking. Help with any general vocabulary problems that come up. Get some feedback from the class. You could also tell the class how you feel about the paranormal and relate any experiences you have had or stories you have heard.

- **b** Focus on the task and give Sts time to fill in the blanks with the correct auxiliary verbs. Conversations 1, 2, and 3 should be review, but Sts may not be familiar with the emphatic use of the auxiliary in conversation 4. Get them to compare with a partner.
- c 1.13 Play the audio for Sts to listen and check. Check answers.

1 Did 2 do 3 have 4 have 5 did

1.13

- 1 A I heard a noise in the middle of the night.
 - B You did? What kind of noise?
- 2 A You don't believe in ghosts, do you?
 - B No, I don't.
- 3 A I've never been to a fortune-teller.
 - B Neither have I.
 - C I have. It was really interesting.
- 4 A I don't believe you really saw a UFO.
 - B I did see one! It couldn't have been anything else.

Now put Sts in pairs and get them to match auxiliaries 1–5 in **b** to A–E.

Check answers.

A 5 B 4 C 2 D 1 E 3

d Tell Sts to go to Grammar Bank 1B on p.133.

Grammar notes

Auxiliary verbs

Auxiliary verbs (are, is, do, did, will, etc.) and modal verbs (can, must, etc.) have a variety of uses in English, and a good command of these will help Sts become more proficient speakers. Sts will be familiar with the basic uses, i.e., in question formation and short answers.

- Rule 2: to say that someone / something is the same Highlight that *neither* can be pronounced /'naɪðər/ or /'niðər/.
- Rule 3: to say that someone / something is different Highlight that in these kind of responses, you must stress the pronoun as well as the auxiliary, e.g.,

A I loved the movie. B Really? I didn't.

• Rule 4: reply questions

Highlight that these have a rising intonation (the voice goes up).

• Rule 5: using auxiliaries to show emphasis

This will probably be new for many Sts, who may find it strange to see an auxiliary verb used in a positive sentence. This use of auxiliaries is common when we contradict or deny what someone has said, or when we want to give extra emphasis, e.g.,

A Are you a vegetarian?

B No, I <u>do</u> eat meat, but I prefer fish.

A You can't swim, can you?

B I <u>can</u> swim, but not very well.

Highlight that:

- if the auxiliary verb is part of the tense, e.g., is, will, or a modal, the main verb can be left out, i.e., in the second example above you could also say I can, but not very well.
- Sts must stress the auxiliary verb in these sentences.

• Rule 6: tag questions

These probably won't be new to most Sts, but they are not easy to use with fluency because they require quick manipulation of auxiliaries. In many languages, this kind of question is covered by the simpler "..., no?" You may want to demonstrate the two different types and their intonation to Sts.

Focus on the example sentences and play audio **1.14** for Sts to listen and repeat. Encourage them to copy the rhythm. Then go through the rules with the class.

Now focus on the exercises and get Sts to do them individually or in pairs.

If they do them individually, get them to compare with a partner. Check answers, getting Sts to read the full sentences.

- 1 He's booked the flights, hasn't he?
- 2 It's hot today, isn't it?
- 3 I do like it, but it isn't my favorite.
- 4 Neither would I.
- 5 He is?
- 6 Tom liked it, but I didn't.
- 7 She does like you.
- 8 Yes, I am, and so is my boyfriend.
- **9** You'll remember to call me, **won't** you?
- 10 I really want to go to Thailand, but my wife doesn't.

- 1 It's a great club, **isn't** it?
- 2 You don't?
- 3 Neither have I.
- 4 Oh, you don't?
- 5 | do.
- **6** You **do**?
- 7 Why didn't you go?
- 8 I did go, but I got there really late because my car broke down.
- 9 So am I.

Tell Sts to go back to the main lesson 1B.

EXTRA SUPPORT If you think Sts need more practice, you may want to give them the **Grammar** photocopiable activity at this point.

3 PRONUNCIATION & SPEAKING intonation and sentence rhythm

Pronunciation notes Reply questions

The auxiliary is stressed and the intonation rises as in a normal question, e.g.,

A I'm a vegetarian. **B** You <u>are</u>?

The important thing is to encourage Sts to use a friendly, interested intonation.

To say that someone / something is different, both the subject and the auxiliary are stressed, e.g.,

A I've never been to a fortune teller. B <u>I</u> have.

So (do) I / Neither (do) I: In these responses, the auxiliary is usually unstressed, with the strong stress falling on the other two words, e.g.,

A I believe in ghosts. B So do L.

Tag questions

Here, equal stress falls on both the auxiliary and the subject. The intonation native speakers give to a tag question depends on whether we are asking a real question or not. If we genuinely don't know the answer, we tend to use the rising intonation of a question, e.g., You haven't seen my car keys, have you? (= I don't know if you have seen my car keys). However, if we are not asking a real question, but are just making conversation or asking for confirmation of something we already know to be true, our intonation falls and the tag question sounds like a statement, not a question, e.g., It's a beautiful day, isn't it? (= I know you will agree with me).

Using auxiliaries to show emphasis

In these sentences the auxiliary is stressed strongly. Because there are several issues of stress, rhythm, and intonation with auxiliary verbs, the pronunciation practice has been broken into parts. In **a**–**b**, Sts practice reply questions and auxiliaries for emphasis. In **d**, they practice *So / Neither do I*. In **e**, they then practice tag questions.

a 1.15 Focus on the task and the three conversations. Play the audio once the whole way through for Sts just to listen.

1.15

See conversations in the Student Book on p.11

Now play the audio again for Sts to listen and underline the highlighted auxiliaries that are stressed. Check answers.

- 1 You did?
- 2 I don't believe..., You don't.
- 3 You don't like...?, I do like them.
- b Give Sts a few minutes, in pairs, to practice the conversations, switching roles when they get to the end. Monitor and help them with their rhythm and intonation. You could get some pairs to practice in front of the class.

EXTRA SUPPORT Play the audio again, pausing after each line, for Sts to listen and repeat, copying the rhythm and intonation.

- **c** Focus on the task and give Sts time to complete the eight sentences about themselves. Make sure Sts understand what a *verb phrase* is in sentence 2 (= verb + noun).
- d Focus on the task, making sure Sts are clear that they should first respond with a reply question and then say if they are the same (*Neither am I*) or different (*I am*).
 Focus on the examples, or demonstrate the activity first by completing the first two sentences for yourself and getting Sts to respond.

Then put Sts in pairs, **A** and **B**, and get them to respond to each other.

EXTRA SUPPORT If you think your Sts are going to find the responses difficult, elicit what the "same" or "different" alternatives are for the sentences and write them on the board, i.e.,

YOU AREN'T?

YOU ARE?

SO AM I. / I'M NOT.

YOU DO?

SO DO I. / I DON'T.

YOU DON'T?

NEITHER DO I. / I DO.

YOU HAVEN'T?

NEITHER HAVE I. / I HAVE.

YOU WOULD?

YOU WERE? SO WAS I. / I WASN'T.
YOU DIDN'T? NEITHER DID I. / I DID.

e Put Sts in pairs, **A** and **B**, preferably face-to-face. Tell them to go to **Communication You're psychic, aren't you?**, **A** on *p.106*, **B** on *p.111*.

Focus on the title and the instructions for **a**. Elicit / Explain that the word *psychic* is both an adjective and a noun. Remind Sts of its meaning and pronunciation.

Go through the instructions and make sure Sts know what they have to do. Elicit that when they check their guesses, they should be using rising intonation on the tag questions unless they are 100% sure of the information. Get feedback to find out who was the better psychic in each pair

Finally, help with any new vocabulary, and elicit or model the pronunciation.

Tell Sts to go back to the main lesson 1B.

4 LISTENING & SPEAKING following instructions

- **a** Do the question as a whole-class activity. You could also tell Sts how you would feel.
- **b 1.16** Focus on 1–6 and elicit what the icons represent. Focus on the task and tell Sts they must imagine themselves in the forest and follow the instructions they hear on the audio. Tell them that you won't pause the audio, so they must write the first answer they think of. There are some natural pauses in the audio (indicated by *** in the script) after each question. You could also tell Sts that you will play the audio a second time.

You might want to make sure Sts know what a *fence* is. Play the audio once the whole way through for Sts to listen and complete the task.

EXTRA SUPPORT Read through the script and decide if you need to pre-teach any new vocabulary before Sts listen.

1.16

(script in the Student Book on p.122)

A walk in the forest

I'm going to describe a situation and ask you some questions. Answer quickly without thinking about it too much - the first thing that comes into your head. Are you ready?

Imagine that you're walking through a beautiful forest. The sun is out; there's a light breeze. It's a really beautiful day. You're walking with one other person.

Question 1: Who are you walking with?

As you walk through the forest, you come across an animal. Question 2: What kind of animal is it? A big animal or a small one? How do you interact with the animal?

Now you're walking deeper into the forest, and you come to a clearing, where there are no trees. There's a house in the middle of the clearing.

Question 3: How big is the house? Does it have a fence around it or

You walk up to the door of the house and it's open. You go in, and you see a table.

Question 4: What is there on the table? Are there any people sitting around it?

You finish looking around the house and you leave out of the back door. There's a huge yard behind the house. You go into the yard, and in the middle you find a cup.

Question 5: What is the cup made of? Is it a ceramic cup? Metal? Plastic? Paper?

As you walk to the end of the yard, you come to some water. You must cross this water in order to get home.

Question 6: What kind of water is it? A lake? A river? A small pond? How do you cross it? How wet do you get?

- **c** Focus on the task and then play the audio again.
- **d 1.17** Focus on the task and the chart. Point out that the numbers in the chart correspond to the question numbers in **b**.

Now play the audio for Sts to listen and complete the explanations for 1-6.

Get Sts to compare with a partner, and then check answers.

EXTRA SUPPORT Read through the script and decide if you need to pre-teach any new vocabulary before Sts listen.

- 1 the person = an important person in your life
- 2 the animal = problems in your life how you interact with it = how you deal with your problems
- 3 the house = your ambitions no fence = you are open to new ideas a fence = you often think you are right
- 4 the table = how you are feeling right now
- 5 the cup = how strong your relationship is with the person you are walking with
- **6** the water = your friends how wet you get = how important your friends are to you (very wet = very important)

1.17

(script in the Student Book on p.123)

What you have just done is a psychological test that analyzes how you interact with other people. Now I'm going to tell you what your answers mean.

The person you were walking with is an important person in your life.

The animal represents problems in your life. The bigger the animal, the more problems you have.

How you interact with the animal represents how you deal with your problems. If you were aggressive or decisive, that means you confront your problems, try to solve them. If the interaction was peaceful, then you're a more passive person and often wait for problems to go away.

The house represents your ambitions. The bigger the house, the more ambitious you are. If there was no fence around the house, it means you're very open-minded, and welcome new ideas. If it had a fence, then you're more convinced that you're right, and tend to surround yourself by people who agree with you.

The table represents how you're feeling right now. If there was food or there were flowers on the table, and people sitting a round it, this suggests that you're feeling happy in your relationships. No food, flowers, or people suggests that someone in your family, or a friend, is making you unhappy.

The cup represents how strong your relationship is with the person you're walking with, and how long the relationship will last. The harder and more resistant the material of the cup is, the stronger your relationship is.

The water represents your friends. If you saw a large river or lake, you have a big social circle and like to be surrounded by people. If you got very wet when you crossed it, your friends are very important for you. If you hardly got wet at all, it means that you depend less on your friends and are more self-sufficient.

e Focus on the first part of the task and give Sts time to look at their answers in **b** and the interpretation in **d**. Now put Sts in pairs and tell them to discuss what they agree and disagree with.

You could elicit some feedback from various pairs.

EXTRA SUPPORT If there's time, you could get Sts to listen again with the scripts on p. 122–123, so they can see exactly what they understood / didn't understand. Translate / Explain any new words or phrases.

f Focus on the task and make sure Sts understand the vocabulary in the bullet points. Elicit or model the pronunciation of the words in parentheses, i.e., graphology /græˈfalədʒi/, palmistry /ˈpamɪstri/, and astrology /əˈstralədʒi/.

Do this as a whole-class activity, or put Sts in pairs or small groups and then get some feedback.

GRAMMAR IN CONTEXT

- **g** Focus on **Grammar in Context** and tell Sts that this regular feature focuses on extra, smaller language points that come out of a reading or listening. Go through the examples and then the rules. Highlight that:
- you can't separate the *more*, etc. from the adjective / adverb it goes with, e.g., The more interesting the book is, the more slowly I read. NOT The more the book is interesting...
- occasionally we just use the two comparatives, e.g., the sooner the better; the more the merrier, especially when one of them is better.

Now focus on sentences 1–4 and elicit the first one from the class (*The more you study, the more you learn*) and write the answer on the board.

Get Sts to do the other three.

1.18 Play the audio for Sts to listen and check.

Check answers. For 3, you could also accept *The more time* you have, the more slowly you do things.



- 1 The more you study, the more you learn.
- 2 The more coffee I drink, the worse I sleep.
- 3 The more time you have, the slower you do things.
- 4 The more in shape you are, the better you feel.

EXTRA SUPPORT Play the audio again, pausing after each sentence for Sts to listen and repeat. Tell them to try to copy the stress and rise–fall intonation.

h Focus on the task and give Sts time to complete each sentence. Monitor and help Sts, correcting any errors with the comparatives.

Get Sts to compare with a partner, and then elicit some ideas.

Possible answers

- 1 ...the more I spend. / the more I save.
- 2 ...the better I feel. / the worse I feel. / the more I do.
- 3 ...the more difficult they are to understand.
- 4 ...the thinner I get. / the hungrier I am. / the more badtempered I am.
- 5 ...the more I get done. / the more tired I am.
- 6 ...the better I feel. / the worse I feel. / the more I eat.

EXTRAIDEA Ask Sts if there are any common expressions in their language with this structure (like *the sooner the better*) and get them to work out how to say them in English.

5 VOCABULARY compound adjectives

a Tell Sts to look at the two extracts from the *A walk in the forest* listening. Give them time to figure out what the missing words might be.

EXTRA CHALLENGE Elicit some ideas before playing the audio.

b 1.19 Play the audio for Sts to listen and check. Check answers.

1 minded 2 sufficient

1.19

- 1 If there was no fence around the house, it means you are very open-minded, and welcome new ideas.
- 2 If you hardly got wet at all, it means that you depend less on your friends and are more self-sufficient.

Now elicit whether the compound adjectives in **a** have a positive or negative meaning.

They both have a positive meaning.

Finally, focus on the **Compound adjectives** box and go through it with the class.

c 1.20 Play the audio for Sts to listen and decide which word has the main stress.

Check the answer.

The second word

1.20

See compound adjectives in the Student Book on p.13

EXTRA CHALLENGE Elicit the answer before playing the audio.

EXTRA SUPPORT After checking the answer, play the audio again for Sts to listen and repeat.

d Put Sts in pairs and get them to look at each compound adjective in **c** and then decide what it means and whether it describes a positive or negative characteristic.

Check answers. You may want to point out to Sts that open-minded and narrow-minded are opposites.

Laid-back and easy going are very similar in meaning:

laid-back (informal) = calm and relaxed about everything;

easy going = relaxed and happy to accept things without worrying or getting angry.

You may also want to mention that depending on the context, some of the positive ones can be negative, e.g., if you say *He's a bit too laid-back*. Explain that *strong-willed*, though often negative, can also be used in a positive sense, depending on the context.

Positive

easy going = relaxed and happy to accept things without worrying or getting angry

good-tempered = cheerful and not easily made angry **laid-back** = calm and relaxed

open-minded = willing to listen to, think about, or accept different ideas

well-balanced = sensible and emotionally in controlwell-behaved = behaving in a way that other people think is polite or correct

Negative

absent minded = tending to forget things, perhaps because you are not thinking about what is around you, but about something else

bad-tempered = often angry; in an angry moodbig-headed = having a very high opinion of how important and clever you are

narrow-minded = not willing to listen to new ideas or to the opinions of others

self-centered = tending to think only about yourself and not thinking about the needs or feelings of other people

strong-willed = determined to do what you want to do, even if other people advise you not to

tight-fisted = not willing to spend or give much money **two-faced** = not sincere

EXTRA CHALLENGE Elicit a sentence to describe each of the adjectives, e.g., A person who is bad-tempered gets angry easily, often about small things, etc.

e Focus on the **Modifiers** box and go through it with the class. Highlight that *pretty* and *kind* of are more informal and *rather* is more often used with negative adjectives, e.g., *rather self-centered*.

Now focus on the task and example, showing that Sts need to explain why they have chosen a particular characteristic for someone they know.

Give Sts a few minutes to think of people with the characteristics listed in *Do you know somebody who is...?*

Then put Sts in pairs and get them to tell each other about the people they have chosen.

Monitor and help if necessary.

Get some feedback from various pairs.

EXTRA SUPPORT You could choose one or two characteristics and tell the class about two people you know.

Colloquial English Getting a job

Lesson plan

This is the first of five **Colloquial English** lessons featuring interviews and conversations commissioned and filmed specially for American English File. In the first section, **The Interview**, there is an interview related to one or more of the topics in the preceding Files. The interviewees (Jeff Neil, Marion Pomeranc, Candida Brady, Simon Callow, and George Tannenbaum) all have unique first-hand experience in their field and offer interesting perspectives on what they do, as well as giving Sts an opportunity to engage with authentic, unscripted speech. In the second part of each Colloquial English lesson, **The Conversation**, there is an authentic unedited conversation between three people about an aspect of the same topic. The focus in this part is to encourage Sts to become more confident about following a conversation at natural speed. It is often hard for Sts to follow a conversation on audio when three (or more) people are speaking amongst themselves, and having these conversations on video will enable Sts to follow more easily who is saying what, and to focus on aspects of language related to such conversations, e.g., emphasizing a point, responding to an idea, etc. This part ends with Sts discussing further questions related to the topic in small groups. We suggest that Sts watch the video a final time with the script or subtitles, either in class after each section or at home. This will let them see what they did / didn't understand, and help them to further develop their awareness of features of spoken English such as elision, false starts, discourse markers, hesitation devices, etc.

In this lesson, the person interviewed is Jeff Neil, a career coach, and the focus is on formal language.

Then, in The Conversation, Sts watch three people discussing whether it is OK to slightly exaggerate on your résumé when applying for a job. Sts then discuss this question as well as a couple of other questions related to the topic, focusing on ways to emphasize their ideas.

Teachers can find all the video for these lessons on the Teacher Resource Center. Sts can find all the video content on Online Practice.

These lessons can be used with the *Class DVD* or *Classroom Presentation Tool*.

More materials

For teachers

Teacher Resource Center

Video Colloquial English 1 Quick Test 1

File 1 Test For students

Workbook Colloquial English 1 Can you remember? 1

Online Practice Colloquial English 1 Check your progress

OPTIONAL LEAD-IN (BOOKS CLOSED)

Ask Sts to brainstorm their top three tips for a friend who has a job interview the next day.

Elicit ideas and write them on the board.

1 THE INTERVIEW Part 1

a Books open. Focus on the photo and the biographical information about Jeff Neil. Either read it out loud or give Sts time to read it.

Do the question as a whole-class activity and elicit / explain that working in HR helps Jeff understand the needs and qualifications for different positions in a company.

b Focus on the task and go through the **Glossary** with the class.

Give Sts time to read 1–6.

Play the video (**Part 1**) once the whole way through for Sts to check the things Jeff said.

Get Sts to compare with a partner, and then check answers

EXTRA SUPPORT Before playing the video, go through the listening scripts and decide if you need to pre-teach / check any vocabulary to help Sts when they listen.

Sts should have checked 1, 4, and 6.

I = interviewer, J = Jeff Neil

Part 1

- J My name is Jeff Neil. I'm a career coach, and I help people discover the right career for them and actually go get that job.
- I How important is the résumé when you're applying for a job?
- J The résumé is really important because it represents you. It's often the first presentation of your skills and abilities to an employer before they actually have a chance to talk with you.
- I What are some mistakes that people make with their résumés?
- J So some of the biggest mistakes that, that I've seen that people make on their résumé is they include everything. Right, as an employer, I don't care what you did 20 years ago or 30 years ago. You may have been a star at something that you did 25 years ago, but as an employer I'm thinking, this has no relevancy to me. You've changed over 25 years. The world has changed over 25 years. So people include far too much information on their résumés. My recommendation is that they only go back about 15 years.
- I Are there any other mistakes?
- J Another completely, another completely unforgivable mistake is grammatical errors, bad punctuation, and spelling errors. When I see a résumé that has, you know, more than one error, it's done. Right? We live in a world where résumés are expected to be perfect. So word processing has spell check on it. There's just no reason to have something misspelled.
- I How important is a candidate's social media presence?
- J Yeah, in today's world, almost all hiring managers and HR staff will look for you online before they interview you. So your online profile can actually either help you get an interview, or it can stop you from getting an interview. So for your social media, you want to be really careful, particularly when you're looking for a job. You want to be really careful about what pictures you're showing and what conversations you're posting, um, is public information. You also want to do a Google search on your own name.
- I Assuming a candidate gets an interview, how do you help them to prepare for it?

- J So the way I help candidates prepare for interviews is I, I have them take the job advertisement. Right, they can get the job advertisement if it's posted online, or a job description from the HR office. And to go through it and simply circle what are the skills and abilities that are required to do that kind of job? And to take an eight and a half sheet of paper and make three columns, and in the first column, list the key skills and abilities that are required to do that position. And then in the second column, list where they've used those skills and abilities in different roles in their career. And then in the third column, to actually create stories that demonstrate how they've used those skills in those different companies.
- **c** Play the video again the whole way through. Pause occasionally to allow students to take notes and finish writing before continuing the video.

You could get Sts to compare their notes with a partner before a class discussion about what information was most important.

EXTRA SUPPORT If there's time, you could get Sts to watch again with subtitles, so they can see exactly what they understood / didn't understand. Translate / Explain any new words or phrases.

Part 2

a Focus on the task and play the video (**Part 2**) once the whole way through for Sts to mark true or false and correct the false items.

Check answers.

- 1 T
- 2 T
- **3** F You should arrive at least 5 minutes early.
- 4 F Make sure your phone and electronic devices are turned off.
- 5 7

Part 2

- What tips can you give a candidate for the day itself? For example, how should people dress for an interview?
- J It's important to dress appropriately for an interview, because if you're underdressed for an interview it shows a lack of respect. Right? Companies, an employer's going to look at that and say, this isn't, this person's not taking this interview seriously. So I encourage my clients to actually overdress a little bit for an interview. Now, how can you determine the best way to dress for an interview? You might actually get on a company's LinkedIn page and look at their LinkedIn photos, because that'll give you a sense of that company's style. Are they all dressed in suits and they're really formal? Are they more relaxed? Another way, uh, outside of a big city is that you can often stake out the front door, you know, a couple days ahead of time and see how employees are actually going into that office. How are they dressed?
- I Obviously you shouldn't be late, but how early should you get there?
- J So you want to show up at an interview about 5 minutes early. If you get there earlier than that, just grab a cup of coffee in a nearby, uh, restaurant or shop. And then when you walk into the interview you don't want to have your headphones on. You want to make sure your cell phone is turned off. You don't want to have any interruptions.
- I Do you have any other tips before the interview starts?
- J As soon as you walk into the building for a job interview, you've already begun the interview. The way that you greet people, the way that you greet the receptionist at the front desk, and security if there is security, all those people are part of the interview process. Because if you don't handle it in the right way, they may

- tell the person that you're interviewing with how you approached them. And your chances of getting the job can actually be eliminated. So it's important that you treat everyone that you meet in the building as part of the interview process.
- **b** Focus on the question and the **Glossary**. Now give Sts time, in pairs, to give their opinions.

Play the video again the whole way through.

EXTRA SUPPORT If there's time, you could get Sts to watch again with subtitles, so they can see exactly what they understood / didn't understand. Translate / Explain any new words or phrases.

Part 3

Focus on the task and give Sts time to read the questions.
 Play the video (Part 3) once the whole way through for Sts to complete the task.

Check answers.

- 1 money / salary
- 2 Body / tone
- 3 personality

Part 3

- I Is it OK for a candidate to talk about money or salary during an interview?
- J It is OK for a candidate to talk about money and salary during an interview. But the real question is when should they talk about money and salary. And the answer is late. One of the biggest mistakes that job candidates make is they focus too much on their own needs. Right? So work–life balance is important. The number of hours I'm going to work, the amount of vacation I'm going to get, the pay, and the benefits, they're all very important. But we have to understand that the employer is giving us money. What's most important is I want to communicate that I can deliver enough value for this position that you offer me the job. Once an employer believes that I'm the right candidate, and then they offer me a position that's the right time to start talking about money and benefits. However, I wouldn't raise the topic. I would let the employer raise it first.
- I Do you have any other tips for candidates during the interview?
- J Body image and body language is really, really important in an interview. I can remember interviewing someone they were slouched back and they were down and their energy was really, really low and it just communicated to me, this person doesn't really want this job. They didn't feel motivated. And I can remember talking with candidates where they're leaning forward and their, their voice is stronger. They're making a lot of eye contact directly with me. I can tell that they're really listening to what I'm saying. They're hearing what I'm saying, and that they want to learn about this job to help me understand their value. So body language and eye contact are really, really important. The tone of voice is also really, really important, because when we're unsure or less confident we tend to, you know, not only slouch, but our voice goes down. And that's not communicating the confidence that you, that you're confident in your skills and abilities
- I And just to finish, did you ever ask extreme questions during interviews when you worked in HR?
- J As a director of HR, sometimes I would ask extreme questions, such as, if you could be any kind of tree in the world, what kind of tree would you want to be? Because I want to see what it reveals about someone's personality.
- I What would a good answer be?
- J So one good answer could be, I'd like to be an oak tree, because it's strong and it's steady. Another good answer could be, I'd like to be an apple tree, because it's beautiful when it's blooming

and it gives fruit to people that they would enjoy. Another answer could be, I'd like to be a cactus, because cactuses don't need a lot of support and they're very, very persistent. They can

b Focus on the task and give Sts time to read questions 1–6. Play the video again the whole way through for Sts to answer the questions.

Check answers.

EXTRA SUPPORT You could pause the video at the relevant places and, in pairs, get Sts to compare what they have understood before answering the questions.

- 1 One of the biggest mistakes is for candidates to focus too much on their own needs.
- 2 The most important thing is to communicate that you can deliver value to the employer for the job they are offering.
- 3 They are communicating they didn't want the job; they weren't motivated.
- 4 The strength and tone of voice can communicate confidence in your skills and abilities.
- 5 If you could be a tree, what would it be?
- 6 Jeff suggests an oak tree because it is strong and steady, an apple tree because it's beautiful and provides fruit, and a cactus because it doesn't need a lot of support and it is persistent.

EXTRA SUPPORT If there's time, you could get Sts to watch again with subtitles, so they can see exactly what they understood / didn't understand. Translate / Explain any new words or phrases.

2 LOOKING AT LANGUAGE

a This exercise focuses on the use of *make* and *do*, two verbs that are often confused by Ss because other languages often just have one word to mean both make and do in these circumstances.

Now focus on the task and give Sts time to read extracts 1-6.

Play the video, pausing after each extract to give Sts time to write.

If necessary, play again and then check answers.

EXTRA CHALLENGE Ask Sts if they can remember any of the highlighted words or phrases before they listen to the extracts.

1 make	3 do	5 make
2 did	4 make	6 making

- 1 ...so some of the biggest mistakes that, that I've seen that people make on their résumé is that they include everything.
- ...as an employer, I don't care what you did 20 years ago or 30 years ago.
- 3 You also want to do a Google search on your own name.
- ... and to take an eight and a half sheet of paper and make three
- You want to make sure your cell phone is turned off.
- 6 They're making a lot of eye contact directly with me.

b Focus on the task and give Sts time to read sentences 1–7. Play the excerpts again all the way through, pausing occasionally to give Ss time to write.

Check answers.

2 make	3 do	4 do
5 made	6 doing	7 make

3 THE CONVERSATION

a Focus on the photo and tell Sts they are going to watch the three people answer the question, which they will see on the screen. Focus on the task and make sure Sts understand what they have to do. Make sure Sts understand to exaggerate (= to make something seem larger, better, worse, or more important than it really is). Note: In the video, the British speaker uses the term CV, which stands for *curriculum vitae*. The American English

Don't ask Sts their opinion yet because they will be discussing this later in c.

Now play the video once the whole way through for Sts to write the initials in the appropriate place on the line. Check answers by drawing the line on the board and writing the initials in the correct place.

EXTRA SUPPORT Before playing the video, go through the listening script and decide if you need to pre-teach / check any vocabulary to help Sts when they listen.



Interviewer

When you're applying for a job, do you think it's OK to slightly exaggerate on your CV?

I think it's a terrible, terrible idea to even slightly exaggerate because I think it will always come back to hurt you. I think being as honest as you can – I think it doesn't matter if you, if you can't do something if you say "I'm willing to learn, I'm a good learner, I, like, I have these skills, I'm really open to learning some new ones," but to go into an interview or, or write on your CV. Um, "I can speak, you know, a very average amount of French" when you don't know anything, that... you might find yourself in a situation where you've wasted their time and you've just made yourself look really, really silly. I think it's a terrible idea and I would feel really uncomfortable – um, I'd say I'm quite an honest person so, if I can't do something, I'll just say it. Sarah

I've definitely exaggerated on a CV! Um, I think you have to be – I mean, I would still consider myself an honest person and I'm not going to say I speak fluent Chinese when I don't – but I think I've done, I've done it when it wouldn't be an essential skill for the job, maybe just to pad – well, not even pad things out because I'm talking very small exaggerations here, but, where it's more for the optional side of things - just to make it look a bit more...like, I might put a language on there that, yeah I can read a postcard or I can understand an airport announcement, but if you asked me to actually speak it...but I wouldn't do that if I knew the job was going to require me speaking that language because, like you say, you're going to be potentially in a very awkward situation if that ever comes up, um, and I've had, I have had job interviews where they suddenly start speaking to you in another language to check, to check whether you speak the language or not, so...but I think, I think white lies are OK, personally.

Debbie

I swing between both. Um, you shouldn't outright lie because you will get caught out and if it's – a lot of the times it could cost a company a lot of money if they employ you to do a job and then when you turn up, you cannot do it or to the ability that you have told them you could, and there's a lot of people to be affected. So, you shouldn't lie because you will be asked to use it. But...the question didn't say where on the CV, so I agree with you because when you're talking about hobbies, that is to see what sort of person you are, whether they would like you to work with them, so if you're quite a boring person and you don't have many hobbies, I think you should exaggerate a few to make yourself look a little bit more interesting. So, I cook every single night, but that doesn't mean I enjoy cooking, but I'm happy to put down that I love cooking.

b Focus on the task and give Sts time to read sentence beginnings 1–6 and endings A–F.

Play the video again, pausing after each speaker to give Sts time to match their two sentence halves.

Get Sts to compare with a partner, and then play again if necessary.

Check answers.

1 D 2 B 3 A 4 F 5 E 6 C

EXTRA SUPPORT If there's time, you could get Sts to watch again with subtitles, so they can see exactly what they understood / didn't understand. Translate / Explain any new words or phrases.

- **c** Either do the questions as a whole-class activity, or put Sts in pairs and then get some feedback.
- d Focus on the task and give Sts time to read extracts 1–3.
 Play the video for Sts to watch and fill in the blanks.
 Get Sts to compare with a partner, and then play again if necessary.

Check answers.

1 terrible, terrible 2 really, really 3 definitely

- 1 I think it's a terrible, terrible idea to even slightly exaggerate...
- ...you might find yourself in a situation where you've wasted their time and you've just made yourself look really, really silly.
- 3 I've definitely exaggerated on a CV.

- Highlight that we often repeat an adjective or adverb to be more emphatic. We can also use *definitely* to stress that we are sure about something.
- **e** Focus on the question and the extracts and give Sts time to read them.

Play the video for Sts to watch and fill in the blanks. Get Sts to compare with a partner, and then check answers.

1 speaking 2 will

Now ask Sts what the speakers do to make the missing word more emphatic.

They give the word extra stress.

- 1 ...but I wouldn't do that if I knew the job was going to require me speaking that language...
- 2 ...you shouldn't outright lie because you will get caught out and a lot of the times it could cost a company a lot of money...

EXTRA SUPPORT Play the extracts in **d** and **e** again and get Sts to try to copy each speaker's stress and intonation.

f Put Sts in small groups of three if possible. Focus on the questions and check that Sts understand what they mean. Then set a time limit for Sts to discuss them.

Monitor and help, and encourage them to use the different strategies focused on in $\bf d$ and $\bf e$ to emphasize what they think.

Get feedback from various groups. You could also tell the class what you think.

Doctor, doctor!

G present perfect simple and continuous

V illnesses and injuries

 $\mathbb{P}/\int/, d3/, t \int/, and /k/$

Lesson plan

starts with a quiz on first aid, testing the Sts' own knowledge and sparking discussion. Sts then expand their vocabulary of medical words to describe symptoms, illnesses, and treatment. This is followed by a pronunciation focus on consonant sounds. Then Sts listen to three speakers talking about a time when someone needed first aid. Finally, Sts discuss whether they have ever received or given first aid, and what they could do in certain emergency situations. The second half of the lesson starts with a light-hearted conversation between a doctor and a difficult patient, which leads into the grammar focus where Sts review and extend their knowledge of the present perfect simple and continuous. These verb forms can be problematic for many Sts because of L1 interference. After practicing the grammar, Sts read an article from *The Sunday Times* on cyberchondriacs, people who obsessively search for medical information online. Sts focus on summarizing each paragraph and on medical phrases, finishing with a discussion about hyperchondria and cyberchondria, and typical health concerns. Finally, the grammar and vocabulary are consolidated in the Writing Bank, where Sts write an informal email explaining to a friend why they haven't been well and saying what they have been doing recently.

The topic of the lesson is medicine. The first half of the lesson

More materials

For teachers

Photocopiables

Grammar present perfect simple and continuous p.164 Communicative Ask the doctor p.194 (instructions p.184) Vocabulary Illnesses and injuries p.218 (instructions p.214)

For students

Workbook 2A

Online Practice 2A

OPTIONAL LEAD-IN – THE QUOTE

Write the quote at the top of p.16 on the board and the name of the person who said it, or get Sts to open their books and read it.

You could tell Sts that Erma Bombeck (1927–1996) was a journalist and author of 15 books. She was a popular humorist in the US and Canada.

Ask Sts what they think the quote means and if they find it funny. You could ask them if there is anything else about a doctor or his / her office that would make them not want to go there.

1 VOCABULARY illnesses and injuries

a Focus on the title of the quiz, Medical myths or first-aid facts? Elicit the meaning of myths (= sth that many people believe, but that does not exist or is false) and first aid (= simple medical treatment that is given to someone before a doctor comes or before the person can be taken to a hospital).

Put Sts in pairs and give them time to read all six questions in the quiz and to decide what the highlighted words and phrases mean.

I Stress that Sts shouldn't answer the questions until they completely understand all the options.

Check answers by explaining / translating / miming, or by using the illustrations.

running water = water from the faucet or tap

damp cloth = slightly wet cloth

rub (v) = to press two surfaces against each other and move them backwards and forwards

press (v) = to push something closely and firmly against something

tip (v) = to move so that one end or side is higher than the other **pinch** (v) = to hold something tightly between the thumb and finger

bandage (n) = a strip of cloth used for tying around a part of the body that has been hurt, in order to protect or support it

Now tell Sts to look at all six questions again with their partner and to mark whether options a, b, and c are myths (M) or facts (F). You might want to pre-teach / check some vocabulary, e.g., sprained ankle, hypothermia, etc.

Then get feedback from various pairs, but <u>don't</u> tell them yet if they are correct.

EXTRA SUPPORT Read the introduction as a class, making sure Sts understand the aim of the guiz.

b Put Sts in pairs, **A** and **B**, and tell them to go to Communication Medical myths or first-aid facts?,

A on p.106, B on p.111, to each check the answers to half of the quiz.

When Sts have finished reading, ask them to close their books or to cover the answers and look at the illustrations on p.16, and tell their partner what the correct answer is for each one.

Check answers as a whole class, and find out how many Sts got the correct answers.

1 a and c are myths. 2 a is a myth. 3 a and b are myths. 4 a is a myth. 5 c is a myth. 6 c is a myth.

Finally, help with any new vocabulary, and elicit or model the pronunciation.

c Tell Sts to go to Vocabulary Bank Illnesses and injuries on *p.152*.

Vocabulary notes

Minor illnesses and conditions

Some of the words may be similar in Sts'L1, e.g., *diarrhea*, but the pronunciation is likely to be quite different.

You might want to point out that *cough* is both a noun

and a verb.

Highlight that be sick = vomit, but feel sick = might vomit. Sick is also used as a synonym for ill. Also highlight the meaning of swallow.

You may want to point out that the adjective swollen comes from the verb swell (swelled, swollen).

Highlight also that *ache*, *hurt*, and *pain* can all be used to describe the same thing, e.g., *I have a pain in my back*. */ My back hurts. / My back aches*. There is a slight difference between *ache* and *hurt: ache* = a continuous, dull pain; *hurts* = often stronger (especially sudden) pain, e.g., *Ouch! That hurts! Ache* is used both as a noun and a verb, whereas *hurt* is usually used as a poun

Phrasal verbs connected with illness

Other phrasal verbs related to illness that you may want to teach are *come down with* (e.g., *the flu*), *break out* (e.g., *an epidemic*), or *get over*.

Focus on the title of the **Vocabulary Bank** and explain / elicit the difference between *illness* and *injury*:

- illness (n) = the general term for the state of being unwell, e.g., My uncle has a serious illness.
- injury (n) = harm done to an animal or person's body, e.g., in an accident

Focus on **1 Minor illnesses and conditions** and check that Sts know the meaning of *minor* /'maɪnər/ (= not very large, important, or serious). Get Sts to do **a** individually or in pairs.

② 2.1 Now do **b**. Play the audio for Sts to listen and check.

Check answers.

① 2.1

Illnesses and injuries

1 Minor illnesses and conditions, b

- 9 a cough
- 6 a headache
- 1 a rash
- 4 a temperature
- 2 sunburn
- 8 She's sick. / She's vomiting.
- 10 She's sneezing.
- 3 Her ankle's swollen.
- 7 Her back hurts. / Her back aches.
- 5 Her finger's bleeding.

Now either use the audio to drill the pronunciation of the words and phrases, or model and drill them yourself. Give further practice of any words or phrases your Sts find difficult to pronounce.

Now get Sts to do **c** individually or in pairs.

① 2.2 Now do **d**. Play the audio for Sts to listen and check.

Check answers. You may also want to teach *he has a runny nose* as another symptom of a cold.

① 2.2

d

- 1 B He has a sore throat. It hurts when he talks or swallows food.
- 2 D He has diarrhea. He's been to the bathroom five times this morning.
- 3 E He feels sick. He feels like he's going to vomit.
- 4 C He's fainted. It's so hot in the room that he's lost consciousness.
- 5 H He has a blister on his foot. He's been walking in uncomfortable shoes.
- **6** F He has a cold. He's sneezing a lot and he has a cough.
- 7 A He has the flu. He has a temperature and he aches all over.
- 8 G He feels dizzy. He feels that everything is spinning a round.
- 9 I He's cut himself. He's bleeding.

Give further practice of any words or phrases your Sts find difficult to pronounce.

EXTRA SUPPORT Tell Sts to cover the words / sentences in **a**, look at the pictures, and see if they can remember them.

Focus on **2 Injuries and more serious conditions** and make sure Sts know the meaning of *symptom* /'simptəm/ (= a change in your body or mind that shows that you are not healthy). Get Sts to do **a** individually or in pairs.

② 2.3 Now do **b**. Play the audio for Sts to listen and check. Check answers.

① 2.3

2 Injuries and more serious conditions

- 1 C He's unconscious. He's breathing, but his eyes are closed and he can't hear or feel anything.
- 2 G He's had an allergic reaction. He was stung by a wasp and now he has a rash and has difficulty breathing.
- 3 B He's sprained his ankle. He fell badly and now it's swollen.
- 4 D He has high blood pressure. It's 180 over 140.
- 5 E He has food poisoning. He ate some chicken that wasn't fully cooked.
- 6 F He's choking. He was eating a steak and a piece got stuck in his throat.
- 7 A He's burned his hand. He spilled some boiling water on himself.

Give further practice of any words or phrases your Sts find difficult to pronounce.

Focus on the **Common treatments for...** box and go through it with the class. You might want to point out that *bandage* here is a verb, but it can also be a noun. You could also elicit or model the pronunciation of *sprained*, *allergic*, and *antihistamine* /ænti¹histəmin/.

Finally, focus on **Activation** and tell Sts to cover the illnesses or conditions in **1a** and (1–9) in **1c** as well as the injuries or conditions (1–7) in **2a**, look at the pictures, causes, or symptoms, and say the injuries or conditions.

Now focus on **3 Phrasal verbs connected with illness** and get Sts to do **a** individually or in pairs.

30 2.4 Now do **b**. Play the audio for Sts to listen and check.

Check answers, making sure Sts know the meaning of the new words / phrases.

1 2.4

3 Phrasal verbs connected with illness

- 1 pass out means faint
- lie down means put your body in a horizontal position
- 3 throw up means vomit, be sick
- 4 get over means get better, recover from something
- come around means become conscious again

Now either use the audio to drill the pronunciation of the phrasal verbs, or model and drill them yourself. Give further practice of any words or phrases your Sts find difficult to pronounce

EXTRA SUPPORT Tell Sts to cover 1–5 and try to remember the meaning of the phrasal verbs.

EXTRA IDEA Sts can take turns testing each other. Sts **B** close their books and Sts A define or explain a word for B to try and remember, e.g., What does the phrasal verb "to pass out" mean? After a few minutes, Sts can switch roles. In a monolingual class, Sts could also test each other by saying the word in their L1 for their partner to say in English.

Tell Sts to go back to the main lesson 2A.

EXTRA SUPPORT If you think Sts need more practice, you may want to give them the **Vocabulary** photocopiable activity at this point.

d Do this as a whole-class activity.

Possible answers

eating out: an allergic reaction, food-poisoning, diarrhea, feeling sick, vomiting, stomach ache, choking

hiking in the mountains: a blister, hypothermia, a sprained ankle, sunburn, be stung by an insect

playing sports: backache, a sprained ankle, a swollen ankle,

visiting a tropical country: sunburn, be stung by an insect

2 PRONUNCIATION /J/, /d3/, /tJ/, and /k/

Pronunciation notes English sounds

Sts who have used previous levels of American English File should recognize the sound pictures and be fairly confident with phonetic symbols. If your Sts are new to the series, you will need to explain to them that the sound pictures show the phonetic symbols and give a clear example of a word with the target sound to help them to remember the pronunciation of the symbol. There is one for each of the 45 sounds of English. Sts will see the chart and more example words when they go to the **Sound Bank** in **d**.

- a Focus on the four sound pictures and elicit the words and consonant sounds (shower $/\int/$, jazz /dz/, chess $/t\int/$, key /k/). Then give Sts time to put the words in the correct column. You might want to tell them that this kind of exercise is easier if they say the words aloud to themselves. Get Sts to compare with a partner.
- **b 1 2.5** Play the audio for Sts to listen and check. Check answers. You might want to remind Sts that temperature /'temprətfər/ has three syllables (the second e is silent).

① 2.5

shower /ʃ/ infection, pressure, rash, unconscious jazz/dʒ/ allergic, bandage, emergency, injury

chess /t ʃ/ choking, temperature ache, sick, stomach

Now play it again, pausing after each group of words for Sts to listen and repeat.

Then repeat the activity, eliciting responses from individual Sts.

- Finally, get Sts to practice saying the words in pairs.
- **c** Do this as a whole-class activity, or put Sts in pairs and then check answers.
- 1 ti (before on), ss, sh, ci; the most common is sh
- 3 /k/ and /t \int /; /t \int / is more common
- **d** Now tell Sts to go to the **Sound Bank** on *pp.166–167*. Explain that here they can find all the sounds of English and their phonetic symbols, and also the typical spellings for these sounds, plus some more irregular ones. Focus on the four sounds that Sts have just been working on and the typical spellings. Highlight that they have to be careful with *ch* because although it is usually pronounced $t \int /t \, dx$, it can also be /k/, as in *ache*, or occasionally /ʃ/, as in *machine*. You may also want to point out when checking rule 2 that q before y can be $d^2/d^2/d^2$ /g/, e.g., gym /dʒɪm/ or gynecology /gaɪnə'kalədʒi/. Tell Sts to go back to the main lesson 2A.

EXTRA SUPPORT If these sounds are difficult for your Sts, it will help to show them the mouth position. You could model this yourself or use the Sound Bank videos on the Teacher Resource Center.

e **① 2.6** Focus on the task and give Sts a few minutes to look at all the words.

EXTRA SUPPORT Let Sts use dictionaries, and get them to focus on the phonetics to see if the words are pronounced the same in English as in their L1.

Get Sts to compare with a partner.

Play the audio for Sts to listen and check.

EXTRA CHALLENGE You could also pause the audio before each word and get Sts to tell you how they think the word is pronounced, and then play the word.

Check answers and make sure that Sts know what all the words mean. Elicit or model pronunciation.

cholesterol = /k/ indigestion = /d3/, /t /injection = $\frac{d}{d}$, $\frac{d}{d}$ operation = $\frac{d}{d}$ scratch = $\frac{k}{t}$ surgeon = d_3 / syringe = d_3 /

cholesterol /kəˈlɛstə, rɔl/ = a substance found in blood, fat, and most tissues of the body. Too much cholesterol can cause heart disease

indigestion /IndI'd3 ε st $\int \vartheta n/=\varphi$ pain caused by difficulty in digesting food

injection $/\text{In}^{\dagger}\text{d}_{3}\epsilon\text{k}/\text{n}/=$ an act of injecting someone with a drug or other substance

operation $/\text{apa'rei} \ln / = \text{the process of cutting open a part of a}$ person's body in order to remove or repair a damaged part **scratch** /skræt \int / = cut or damage your skin slightly with something sharp

surgeon /'sərdʒən/ = a doctor who is trained to perform surgery (= medical operations that involve cutting open a person's body)

syringe /si'rindz/ = a plastic or glass tube with a long hollow needle that is used for putting drugs, etc., into a person's body or for taking a small amount of blood from a person

① 2.6

See words in the Student Book on p.17

Finally, play the audio again, pausing after each word for Sts to listen and repeat.

- **3 LISTENING & SPEAKING** understanding an anecdote where they were, who they were with, what happened, how they felt
- **a** Focus on the task and make sure that Sts understand the situation.

Put Sts in pairs and get them to tell their partner what they would do and why.

Get some feedback from various pairs. You could also have a class vote with a show of hands for each reaction, or simply tell the class what you would do.

b ① 2.7 Focus on the task and give Sts time to quickly read the extracts.

Play the audio once the whole way through for Sts to listen and fill in the blanks.

Get Sts to compare with a partner, and then play again if necessary.

Check answers. You might want to check Sts know the meaning of *sidewalk* and *stretcher*.

- 1 pulse, having a heart attack
- 2 calm her down
- 3 ambulance turned up
- 4 in shock
- 5 tripped and fell
- 6 was still conscious
- 7 really painful
- 8 fell backwards
- 9 called an ambulance
- 10 took him away

① 2.7

Bettina

- 1 ...he didn't have a pulse, so I thought he was probably having a heart attack.
- 2 ...he took her to one side to calm her down.
- 3 I kept going until the ambulance turned up...
- 4 ...because obviously she was in shock

Umesh

- 5 ...an old lady stepped off the sidewalk in front of me and she tripped and fell onto the street.
- 6 She'd fallen pretty hard, but she was still conscious...
- 7 It was obviously an effort for her to sit up, it was really painful... Alison
- 8 Then all of a sudden, he stopped walking and fell backwards...
- 9 Some teenagers in line called an ambulance...
- 10 ...then they put him on a stretcher and took him away.
- **c** ② 2.8 Tell Sts they are now going to listen to the stories and must make a note of whether the speaker helped or not when the incident happened, and why. Make sure Sts know what an *incident* is (= something that happens, especially something unusual or unpleasant).

Now play the audio, pausing after each speaker to give Sts time to answer the questions.

Get Sts to compare with a partner, and then check answers.

EXTRA SUPPORT Read through the script and decide if you need to pre-teach any new vocabulary before Sts listen.

Bettina: Yes, because she used to be a nurse. **Umesh:** Yes, because it happened right in front of him. **Alison:** No, because she didn't know what to do.

1 2.8

(script in the Student Book on *p.123*)

So, my husband and I were out shopping in our local town, and I saw a man lying on the ground. He was just a stranger, not someone I knew, and his wife was there, standing by him. And I used to be a nurse in the ER, so I went up to him to see if I could help. He was a little blue; I felt his pulse and he didn't have a pulse, so I thought he was probably having a heart attack. I felt quite calm because I knew what to do – um, I started doing cardiac massage – you know, putting your hand on the chest and pressing down fast and at regular intervals – and my husband talked to the man's wife; he took her to one side to calm her down, because obviously she was in shock. I kept going until the ambulance turned up, and the man was still alive then, and they took him to the hospital. I was really happy that I could do something.

So, I was riding my bike to work one morning, and just as I was coming around the corner, an old lady stepped off the sidewalk in front of me and she tripped and fell onto the street. I just managed not to ride my bike into her, and I dropped my bike and I went over to see if she was OK. And it was busy on the street because the stores were just opening and lots of people were around. She'd fallen pretty hard, but she was still conscious, and she told us she was sure she'd broken her arm. Somebody stopped the traffic, and I helped move her to the sidewalk, somebody else went and got a chair from one of the stores, and someone else called an ambulance, and we stayed with her until it came. It was obviously an effort for her to sit up, it was very painful, so I let her lean against me. I remember I was kind of worried because I'd left my backpack on the bike with all my things in it, and I was worried someone was going to steal it, but I couldn't move because I was holding the woman up. Later, I went to visit her in the hospital, and she'd actually broken her shoulder in two places and had to have an operation. I think, though, if I had just been walking past, I wouldn't necessarily have gone to help, but because it had happened right in front of me, I felt I had to do something, and now I'm, I'm glad I was able to do something – I felt pretty good about it afterwards.

So, I was waiting for the bus at the end of my street, to go into work. A very big man, a very tall man, walked past the bus stop, and I noticed him particularly because he was wearing very dirty clothes and he was walking in kind of a strange way – and to be honest, I thought he might be dangerous. Then all of a sudden, he stopped walking and fell backwards, and hit the back of his head on the sidewalk. He fell so hard on the back of his head that it made a really loud noise. And then he just lay still. Some teenagers in the line called an ambulance and I stood by the man. I felt completely helpless. He was breathing, but I didn't really know what to do. The ambulance arrived pretty quickly, and the paramedic took the man's hand and talked to him, and then they put him on a stretcher and took him away. Afterwards, I thought I should've done more, I should've maybe turned him on his side, or put a coat under his head – at least, I should have held his hand to show someone was there. I felt kind of ashamed because I think the reason why I didn't help him more was because he was dirty and scruffy, and I was scared of him.

d Tell Sts they are going to listen to the three stories again and this time they need to answer questions 1–5 for each story.

Give Sts time to read the questions and see if they can remember any of the information.

EXTRA CHALLENGE You could get Sts to explain why the speaker felt the way he / she did during and after the event (see answers in parentheses in 5 in the answer key).

Before playing the audio, you might want to pre-teach pulse /pʌls/ (= the regular beat of blood as it is sent around the body, that can be felt in different places, especially on the inside part of the wrist).

Now play the first story, pausing at the end to give Sts time to answer the questions.

Get Sts to compare with a partner, and then either check answers now for Bettina's story, or repeat the process for the other two stories.

Check answers.

Bettina

- 1 She was out shopping with her husband.
- 2 A man. He was lying on the ground.
- 3 She felt his pulse and started doing cardiac massage.
- 4 An ambulance came and took the man to the hospital.
- 5 a) She felt calm (because she knew what to do).
 - b) She felt happy (because she was able to do something).

- 1 He was riding his bike to work.
- 2 An old lady. She tripped and fell onto the street.
- 3 He helped move her and then helped her sit up until the ambulance came
- **4** She was taken to the hospital and he visited her there.
- 5 a) He felt worried (because he thought someone might steal
 - b) He felt glad (because he was able to do something).

- 1 She was waiting for the bus.
- 2 A big, tall man. He fell backwards and hit his head on the pavement/sidewalk.
- 3 She didn't really do anything.
- 4 An ambulance arrived, and the paramedics took him away on
- 5 a) She felt helpless (because she didn't know what to do). b) She felt ashamed of not helping the man (because he was dirty).

EXTRA IDEA You could ask Sts What do you think you would have done in the three situations?

EXTRA SUPPORT If there's time, you could get Sts to listen again with the script on p.123, so they can see exactly what they understood / didn't understand. Translate / Explain any new words or phrases.

e Focus on the questions and make sure Sts understand all the vocabulary, e.g., mandatory, severe, and epileptic seizure /epɪ'leptɪk 'siʒər/. Elicit or model the pronunciation. Put Sts in small groups to ask and answer the guestions. Monitor and help with vocabulary if necessary.

Get some feedback for each question from various groups.

EXTRA SUPPORT Before Sts start, you could quickly elicit some expressions they saw in 1A for reacting to what someone says, e.g., Oh, really?, How awful!, etc.

4 GRAMMAR present perfect simple and continuous

a ① 2.9 Focus on the photo and the task. You could tell Sts to close their books and write the questions on the board. Before playing the audio, you might want to tell Sts that acetaminophen /əˌsitə'mɪnəfen/ is a type of painkiller – they saw painkiller in the Vocabulary Bank. Play the audio once the whole way through.

Check answers.

- 1 A cough, headaches, a temperature
- 2 A brain tumor
- 3 A blood test
- 4 He should wait a few days, take acetaminophen, and go to bed early.

① 2.9

(script in the Student Book on p.123)

D = doctor, P = patient

- D Hello again, Mr. Payne. What's the problem this time?
- Doctor, I haven't been feeling well for a few days. I've been coughing a lot, and I keep getting headaches. I have a temperature today.
- **D** What have you been taking for the headaches?
- Acetaminophen. But I read on the internet that headaches can be the first symptom of a brain tumor.
- **D** How many tablets have you taken today?
- P I took two before breakfast.
- D And have you taken your temperature this morning?
- P Yes. I've taken it five or six times already. It's high.
- **D** Let me see. Mmm...well, your temperature seems to be perfectly normal now.
- P I think I need a blood test. I haven't had one for two months.
- **D** Well, Mr. Payne, you know, I think we should wait for a few days and see how your symptoms...um...develop. Take two more acetaminophen and go to bed early tonight.
- P But...
- D Goodbye, Mr. Payne. Goodbye.

b 1 2.10 Focus on the task and then play the audio.

Check answers. Elicit / Explain the meaning of the informal idiom a pain in the neck (= a person or thing that is very annoying) and that a person like this is a hypochondriac /haɪpəˈkandriæk/ (= someone who worries all the time about their health and believes that they are sick when there is nothing wrong with them). Elicit or model the pronunciation.

They think he's a pain in the neck.

We call someone who behaves like this "a hypochondriac."

2.10

(script in the Student Book on p.123)

R = receptionist, D = doctor

- R Your next patient is Mrs. Morris here is her file...
- D How many times has Mr. Payne been to the Health Center this month?
- R Uh, six times, I think...
- D That Mr. Payne! He's a complete pain in the neck...

Don't ask Sts yet if they know anyone who is a hypochondriac because they will be asked this after the

c 1 **2.11** Focus on the task and give Sts time to read 1–7.

Play the audio once the whole way through for Sts to listen and circle the correct form.

If they do this individually, get them to compare with a partner. Check answers. Now ask Sts if both options are possible in any of the sentences.

- 1 I haven't been feeling 2 I've been coughing
- 3 have you been taking 4 have you taken 5 have you taken
- 6 I've taken it 7 haven't had

In 1 and 3, the other option is possible although less common.

3 2.11

- 1 I haven't been feeling well for a few days.
- 2 I've been coughing a lot and I keep getting headaches.
- 3 What have you been taking for the headaches?
- 4 How many tablets have you taken today?
- 5 And have you taken your temperature this morning?
- 6 Yes. I've taken it five or six times already.
- 7 I think I need a blood test. I haven't had one for two months.

EXTRA CHALLENGE Get Sts to circle the correct form(s) before they listen to the extracts. Elicit the answers and then play the audio for Sts to listen and check.

d Tell Sts to go to **Grammar Bank 2A** on p.134.

Grammar notes

Present perfect simple and continuous

Sts at this level should already have a reasonable grasp of the uses referenced here for the two tenses, but they will still need more practice.

Highlight that the present perfect continuous emphasizes both the continuity and / or temporary nature of an action, e.g., I've been waiting for you for two hours! (= more common than I've waited...).

for and since

Sts should be very familiar with how these words are used (for = period of time, since = point of time), but you may want to highlight that for is omitted with all day / morning / night, etc., e.g., I've been working all morning.

NOT ... for all morning.

Focus on the example sentences for **present perfect** simple: have / has + past participle and play audio ② 2.12 for Sts to listen and repeat. Encourage them to copy the rhythm. Then go through the rules with the class.

Repeat for present perfect continuous: have / has + been + verb + -ing ① 2.13 and present perfect simple or continuous? ② 2.14.

Focus on the exercises and get Sts to do them individually or in pairs.

Check answers, getting Sts to read the full sentences.

1 ✓ 2 called 3 been running 4 seen 5 met 6 been snowing 7 ✓ 8 been reading, read

- 1 We've known Jack and Ann for years.
- 2 You look really hot. Have you been working out at the gym?
- 3 Emily hasn't done her homework yet...
- 4 They don't live in Toronto they've moved.
- 5 I hope they're getting along OK. They've been arguing a lot recently.
- 6 We've been walking for hours.
- 7 Why is my laptop on? Have you been using it?
- 8 Oh, no! I've cut my finger on this knife.

Tell Sts to go back to the main lesson 2A.

EXTRA SUPPORT If you think Sts need more practice, you may want to give them the **Grammar** photocopiable activity at this point.

e This is an oral grammar practice activity. Focus on the task and questions. Point out that in question 6, Sts should choose between *school*, *work*, or *college*, as appropriate. Check that Sts know what verb forms to use, and encourage them not to write the questions, but just use the prompts.

EXTRA SUPPORT Give Sts time to think what the questions are. Then demonstrate the activity by eliciting the questions from Sts and answering them yourself. If necessary, you could write the questions on the board.

- 1 Do you often get colds? How many colds have you had in the last three months?
- 2 Do you take any vitamins or supplements? How long have you been taking them?
- 3 Do you drink much water? How many glasses have you drunk today?
- 4 Do you exercise? What do you do? How long have you been doing it?
- 5 Do you eat a lot of fruit and vegetables? How many servings have you had today?
- **6** Do you walk to school / work / college? How far have you walked today?
- 7 How many hours do you sleep a night? Have you been sleeping well recently?
- 8 Are you allergic to anything? Have you ever had a serious allergic reaction?

Give Sts time to ask and answer the questions in pairs. Monitor and correct any mistakes with the present perfect. Get some feedback.

5 READING & SPEAKING reading and summarizing

a Focus on the title of the article and elicit / explain the meaning of a *confession* /kən'fe∫n/ (= a statement admitting something that you are ashamed of or embarrassed about).

Put Sts in pairs and give them time to read the first paragraph.

When they have finished, they should complete the definition of a *cyberchondriac*. You could remind Sts of Mr. Payne, the patient, in **Grammar**, and elicit that he was a hypochondriac.

Check the answer. You could elicit / explain the meaning of *compulsively* (= in a way that is difficult to stop or control).

Suggested answer

(real or imagined) symptoms of illness

Now ask Sts if they think the article is humorous or serious.

It's humorous, e.g., *Did I go straight there? Of course not.*, *Sadly, the problem with Dr. Google is that he isn't exactly a comfort in times of crisis.*

b Tell Sts they are now going to read the whole article. Point out that 1–5 summarize each paragraph of the article. They must complete each summary with phrases a–e. Point out the **Glossary**.

Check answers.

EXTRA SUPPORT Before Sts read the article the first time, check whether you need to pre-teach any vocabulary, but not the highlighted phrases.

1 b 2 d 3 a 4 e 5 c

You could now ask Sts if they have changed their minds about the tone of the article.

c Sts now focus on some more medical phrases that appear in the article. Get Sts to first look at the highlighted phrases in context and guess their meaning.

Then get Sts to match the highlighted phrases to definitions 1–7. You might want to point out that *IDM* in 3 stands for *idiom* (= a group of words whose meaning is different from the meanings of the individual words). Check answers.

- 1 open-heart surgery 2 miracle cures 3 under the weather
- 4 scare stories 5 worst-case scenarios 6 heart rate
- 7 life-threatening illness

EXTRA CHALLENGE Get Sts to cover the article and look at the definitions and try to remember the phrases.

d Tell Sts to read the article again and this time, after reading each paragraph, they should choose the best option for 1–5: a, b, or c. You might want to check that Sts know the meaning of the verb rank (= to give something a position on a scale).

Get Sts to compare with a partner, and then check answers

1 b 2 b 3 a 4 a 5 c

Help with any other new vocabulary. Elicit or model the pronunciation of any difficult words.

e Give Sts time to read the two questions and their options. Now put Sts in small groups and get them to discuss the questions.

Monitor and help if necessary.

Get some feedback from various groups. If you know anyone who is a hypochondriac or cyberchondriac, you could tell the class about them.

EXTRA IDEA Before Sts start, you could quickly elicit some expressions they saw in **1B** for reacting to a story about something strange, e.g., How weird! That's strange! etc.

6 WRITING an informal email

This is the first time Sts are sent to the Writing Bank at the back of the Student Book. In this section, Sts will find model texts with exercises and language notes, and then a writing task. We suggest that you go through the model and do the exercise(s) in class, but assign the actual writing (the Write activity) for homework.

Tell Sts to go to **Writing An informal email** on *p.115*.

a Focus on the task. Put Sts in pairs and tell them to look at each mistake highlighted in Anna's email. First, they need to decide what kind of mistake it is and then they must correct it.

Check answers.

- 1 haven't (punctuation)
- 2 temperature (spelling)
- **3** since for (grammar)
- 4 Luckily (spelling)
- 5 Anything exciting? (punctuation)
- **6** are is (grammar)
- 7 software company (punctuation)
- 8 they're (grammar)
- 9 May (punctuation)
- **10** recommend (spelling)
- 11 sightseeing (spelling)
- 12 you'll be able to show (grammar)

b Focus on the **Beginning an informal email** box and go through it with the class.

Then focus on the task. Tell Sts to read Anna's email again and to find the five sentences.

Check answers. Draw attention to how, in informal writing, we often leave out pronouns and use short questions, e.g., the follow-up question Anything exciting?

emailed, messaged, or called = been in touch reading and replying to = catching up on my emails Have you been doing anything fun? = What have you been doing? Anything exciting? I don't have anymore news. = that's all for now send my best wishes to = give my regards to

c Tell Sts they are going to write an informal email to Anna to answer her questions. First, they need to complete some expressions in the **Useful language: an informal** email box. Get Sts to do this individually or in pairs. If Sts worked alone, get them to compare with a partner.

```
1 for 2 to 3 not 4 hope
5 hear 6 to 7 luck 8 feel/are/get
9 for 10 Give 11 forward 12 care 13 Best
```

d Go over the plan with the class.

EXTRA SUPPORT Go over the plan, focusing on one point at a time. Give Sts time to read Anna's email again and check the answers.

- 1 How are you? What have you been doing? How is your family? Could you recommend a hotel? Do you think you'll be able to show me around?
- 2 brother's new job, the conference
- e Tell Sts to answer Anna's questions and to use expressions from the **Useful language** box when they write the email. You may want to get Sts to do the writing in class, or you could assign it as homework. If you do it in class, set a time limit for Sts to write their email, e.g., 15–20 minutes.
- **f** Sts should check their email for mistakes before handing it in.

2B Act your age

- **G** using adjectives as nouns, adjective order
- V clothes and fashion
- P vowel sounds

Lesson plan

The topic of this lesson is age. The lesson begins with an article about friendship between people with a big age difference. This is followed by a speaking activity in which Sts discuss having a friend of a different generation and the advantages this can bring. The first half of the lesson ends with the grammar focus, where Sts extend their knowledge of how to use adjectives. They learn to use nationality adjectives as nouns when they talk about the people from a particular country (e.g., the British, the French) or a particular group of people (e.g., the rich, the unemployed), and they also focus on adjective order when two or more are used to describe a noun.

In the second half of the lesson, the angle is on age-appropriate dressing. It begins with a photo and article about how women of different generations can wear the same clothes, and this leads to a vocabulary focus on clothes and fashion. This is followed by Pronunciation, which looks at short and long vowel sounds and diphthongs. Sts then listen to a radio show on whether men and women should dress their age. In Speaking, Sts work in groups, giving their opinion on clothes and fashion. This is followed by a writing task, bringing the vocabulary and grammar together, where Sts write two ads to sell items of clothing online. The lesson ends with a documentary film about a small Welsh company whose jeans have become a global fashion item.

More materials

For teachers

Photocopiables

Grammar adjectives as nouns, adjective order p.165 Communicative You're only as old as you feel p.195 (instructions p.184)

Vocabulary Clothes and fashion *p.219* (instructions *p.214*)

Teacher Resource Center

Video Some very special jeans

For students

Workbook 2B

Online Practice 2B

OPTIONAL LEAD-IN - THE QUOTE Write the quote at the top of *p.20* on the board and the name of the person who said it, or get Sts to open their books and read it.

You could tell Sts that Hayao Miyazaki is one of Japan's greatest animation filmmakers. Sts might have seen *Howl's Moving Castle, My Neighbor Totoro*, and *Spirited Away*. Get Sts to discuss what they think it means. Do they agree with the quote?

1 READING & SPEAKING scanning several texts

- **a** Focus on the task and on the list of adjectives, and make sure Sts know all of them.
 - Now give Sts time to think of someone and then circle the appropriate adjectives.
- **b** Put Sts in pairs and get them to tell their partner about the person they chose in **a**. If you know of anybody, you could demonstrate the activity.

 Get some feedback.
- **c** Focus attention on the photo and elicit ideas from the class on how old the two women are. Tell Sts that both names are Welsh and that Sian (also spelled Siân) is pronounced / ∫αn/.

Dilys is 85. Sian is 37.

d Tell Sts they are going to read an article where each woman talks about the other, and explains how they met and became friends, and what they value in each other. Sts must then look at sentences 1–12 and decide which person / people each one is about. You could also elicit / explain the meaning of the title, *The joy of the age-gap friendship* (= the happiness of having friends of very different ages).

Quickly go through sentences 1–12, making sure Sts understand all the vocabulary, e.g., to cheer someone up, an extreme sport, etc. Point out the Glossary.

Get Sts to compare with a partner, and then check answers.

EXTRA SUPPORT Before Sts read the article the first time, check whether you need to pre-teach any vocabulary.

1 B 2 S 3 B 4 B 5 D 6 B 7 B 8 D 9 S 10 D 11 B 12 S

Help with any other new vocabulary. You might want to draw Sts' attention to the meaning of just (= really, completely) in We just clicked, She was just a great person, and compare it to other meanings of just, e.g., recently (He's just arrived) or only (We have just one bottle left). Elicit or model the pronunciation of any difficult words.

e Do this as a whole-class activity and elicit some ideas.

They have a lot in common and they admire each other.

- **f** Now focus attention on the photo of the two men, and elicit ideas from the class on their age difference.
- g Put Sts in pairs, A and B, and tell them to go to Communication The joy of the age-gap friendship, A on p.107, B on p.111.

Sts **A** read what Dave says about John and Sts **B** what John says about Dave.

When Sts have finished reading, they should cover their text and talk about each bullet point in **b**.

Finally, Sts discuss whether they would get along with Dave and / or John.

Get some feedback from Sts by eliciting the information they shared in **b**. Then find out if they think they would get along with either Dave or John, and why (not).

Finally, help with any new vocabulary, and elicit or model the pronunciation.

Tell Sts to go back to the main lesson 2B.

h Focus on the task and the seven sentences from the four texts.

Tell Sts to fill in as many blanks as they can remember. Get Sts to compare with a partner, and then to look back at the texts to complete any words that they couldn't remember. When Sts have completed all the words, they should explain what the sentences mean.

Check answers and the meaning of the phrases.

- 1 **clicked; to click** = become friends with someone at once
- 2 hit; to hit it off = have a good friendly relationship with
- **3 gap; age gap** = age difference
- **4 point, view; point of view** = the particular attitude or opinion that someone has about something
- **5** take; take sides = to express support for someone in a disagreement
- **6** care; couldn't care less = used to say, often rudely, that you do not think that someone / something is important or worth worrying about
- 7 **look; look up to** = to admire or respect someone
- i Focus on the task and put Sts in pairs to discuss the questions. Monitor and help with vocabulary if necessary. Get some feedback from various pairs.
- 2 GRAMMAR using adjectives as nouns, adjective order
- **a** Focus on the sentences and give Sts time to mark each option. In pairs, they should discuss why they think some options

Check answers, eliciting why the **X** ones are wrong. In **1**, b is wrong because you can't use a definite article when you are talking about a group of people in general. In 2, only a is correct because opinion adjectives, e.g., lively, go before descriptive adjectives, and color, e.g., dark-haired, comes before origin, e.g., Welsh.

- 1 a ✓ b X (no definite article needed) c ✓
- 2 a ✓ b X (wrong word order) c X (wrong word order)
- **b** Tell Sts to go to **Grammar Bank 2B** on p.135.

Grammar notes

Adjectives as nouns

• Rule 2: nationalities

Sts should already have a good knowledge of nationality adjectives in English, especially for the countries in their part of the world. However, the specific rules for talking about people from a country are quite complex, since where a noun for the people exists, this is often preferred. You may want to elicit more examples of nouns used to describe people from a particular country, e.g., Greece – the Greeks, Scotland – the Scots, Spain – the Spaniards, Mexico – the Mexicans, Thailand – the Thais, etc.

Adjective order

It's important to point out that in practice, people rarely use more than two adjectives (occasionally three) together, so Sts should not be put off by the chart showing adjective order. Encourage Sts to use their instinct as to what sounds correct, rather than try to memorize the chart, and to remember that opinion adjectives always come first. Learning common combinations will also help them to remember the rule, e.g., long dark hair, a big old house, etc.

Focus on the example sentences for **adjectives as nouns** and play audio **② 2.15** for Sts to listen and repeat. Encourage them to copy the rhythm correctly. Then go through the rules with the class.

Repeat for adjective order **①** 2.16.

Focus on the exercises and get Sts to do them individually or in pairs.

If they do them individually, get them to compare with a partner. Check answers, getting Sts to read the full sentences.

1 The Dutch 2 the sick 3 the blind 4 The Chinese

5 the injured **6** The Swiss **7** the homeless

8 the unemployed 9 the dead 10 the deaf

1 an attractive young man

- 2 dirty old shoes
- 3 a beautiful black velvet jacket
- 4 a tall teenage American girl
- 5 a long sandy beach
- 6 a charming old log cabin
- 7 a stylish Italian leather bag
- 8 huge dark eyes
- 9 a friendly old black dog
- 10 a striped cotton T-shirt

Tell Sts to go back to the main lesson 2B.

EXTRA SUPPORT If you think Sts need more practice, you may want to give them the **Grammar** photocopiable activity at this point.

c This is an oral grammar practice exercise. Focus on the five statements and make sure Sts understand the vocabulary, e.g., second home, etc.

Put Sts small groups and tell them to discuss each statement, saying whether they agree or disagree, and why.

Get some feedback from various groups.

EXTRA SUPPORT Remind Sts of expressions for giving opinions by writing them on the board, e.g.:

IN MY OPINION...

PERSONALLY, I THINK THAT...

I'D SAY THAT...

EXTRA IDEA Sts will be getting more practice with adjective order when describing clothes in the second half of the lesson, but if you want to give them more practice here, you could bring in some objects (or photos of objects) for them to describe with two or three adjectives, e.g., an old black leather wallet, a small brown wooden box, a pair of red plastic sunglasses, etc.

3 VOCABULARY clothes and fashion

- **a** Focus on the task and check Sts understand the title. and elicit / explain its meaning (Can the same clothes be worn by people of all ages?). Do the question as a whole-class activity.
- **b** Give Sts time to read the article and complete the seven fill-in-the-blank highlighted phrases with the items of clothing in the list.
 - Check answers, making sure Sts know the meaning of the adjectives in the article, e.g., cropped, see-through, etc.

1 jeans 2 jacket 3 sneakers 4 top 5 sandals 6 dress 7 sweater

You could ask if any Sts have now changed their minds about the answer they gave in **a**.

- **c** Focus on the task and make sure Sts know what an *accessory* is (= a thing that you can wear or carry that matches your clothes, for example a belt or a bag). Do this as a whole-class activity, or put Sts in pairs and then get some feedback.
- **d** Tell Sts to go to **Vocabulary Bank Clothes and fashion** on *p.153*.

Vocabulary notes Describing clothes

Verbs and verb phrases

Make sure Sts are aware of the difference in meaning between *match*, *suit*, *fit*, and *get changed / dressed / undressed*. Highlight that the phrasal verb *dress up* means to wear formal clothes. Elicit / Point out that *dress up*, *match*, *fit*, and *suit* are regular verbs and that *hang up* is irregular (past *hung up*).

You could elicit / point out the difference between wear and dress. Wear always needs an object (e.g., I'm going to wear a jacket tonight) and dress never has an object, but is usually used with an adverb, e.g., well, badly, etc. (e.g., She dresses well). You could give Sts the following extra examples:

The English don't **dress** very stylishly. / The English don't **wear** very stylish clothes.

She usually **dresses in** black. / She usually **wears** black (clothes).

They **dress** their children **in** jeans and T-shirts. / The children **wear** jeans and T-shirts.

Focus on **1 Describing clothes** and get Sts to do **a** individually or in pairs.

② 2.17 Now do **b**. Play the audio for Sts to listen and check.

Check answers.

2.17

Clothes and fashion

1 Describing clothes, b

Fit Style **Pattern** 2 loose 6 hooded 11 spotted 4 long sleeved 1 tiaht 12 checked 3 sleeveless 10 patterned turtle neck 12 plaid 5 V-neck 8 plain 9 striped

Now either use the audio to drill the pronunciation of the words, or model and drill them yourself. Give further practice of any words your Sts find difficult to pronounce. Get Sts to do $\bf c$ individually or in pairs.

② 2.18 Now do **d**. Play the audio for Sts to listen and check.

Check answers.

① 2.18

d, Materials

- 4 a cotton undershirt
- 9 a denim vest
- 5 a fur collar
- 3 a lace top
- 1 a linen suit
- 7 a Lycra swimsuit
- 8 a silk scarf
- 6 a velvet bow tie
- 2 a wool cardigan
- 11 leather sandals
- 10 suede boots

Now either use the audio to drill the pronunciation of the phrases, or model and drill them yourself. Give further practice of any words your Sts find difficult to pronounce.

Focus on **Activation** and tell Sts to cover the words and phrases, look at the photos, and describe them.

Look at **2** Adjectives to describe clothes and the way people dress, and get Sts to do a individually or in pairs.

3) 2.19 Now do **b**. Play the audio for Sts to listen and check.

Check answers.

3 2.19

2 Adjectives to describe clothes and the way people dress

- 1 She always wears **casual** clothes to work she hates dressing formally.
- 2 He looks really **scruffy**. His clothes are old and dirty.
- 3 Jane looked very **fashionable** in her new suit. She wanted to make a good impression.
- 4 That tie's a little **old-fashioned**! Is it your dad's?
- 5 I like wearing classic clothes that don't go out of fashion.

Give further practice of any words your Sts find difficult to pronounce.

Now do **Activation** and tell Sts to name one item of clothing they have for each adjective in the list in **a**.

Look at **3 Verbs and verb phrases**, and get Sts to do **a** individually or in pairs.

2.20 Now do **b**. Play the audio for Sts to listen and check.

Check answers.

① 2.20

3 Verbs and verb phrases

- 1 C I'm going to dress up tonight. I'm going to a party.
- 2 A Please hang up your coat. Don't leave it on the chair.
- **3** F These jeans don't fit me. They're too small.
- 4 H That skirt really suits you. You look great in it.
- ${\bf 5} \quad {\bf G} \ \ Your \ bag \ matches \ your \ shoes. \ They're \ almost \ the \ same \ color.$
- 6 B I need to get changed. I've just spilled coffee on my shirt.
- 7 E Hurry up and get undressed. It's bath time.
- 8 | Get up and get dressed. Breakfast is on the table.
- 9 D That tie doesn't really go with your shirt. They don't look good together.

Give further practice of any words or phrases your Sts find difficult to pronounce.

Now do **Activation** and tell Sts to cover the verbs and verb phrases in 1–9 and remember them by looking at matching sentences A–I.

Tell Sts to go back to the main lesson 2B.

EXTRA SUPPORT If you think Sts need more practice, you may want to give them the **Vocabulary** photocopiable activity at this point.

4 PRONUNCIATION vowel sounds

Pronunciation notes

Sts can improve their pronunciation by making an effort to distinguish between long and short vowel sounds, and diphthongs (a combination of two vowel sounds, e.g., the sound in found /faund/).

a ① 2.21 Point out to Sts that all the words are related to clothes. They must put each word in the box that corresponds to its vowel sound. Remind Sts that this kind of exercise is easier if they say the words aloud to themselves.

Play the audio for Sts to listen and check. Check answers.

boot /u/ suit, loose bull /u/ hooded, wool tree /i/ sleeveless, jeans fish /1/ linen, slippers

egg /ε/ leather, vest cat /ae/ sandals, patterned clock/a/cotton, dotted saw /ɔ/ awful, long

① 2.21

See words in the Student Book on p.22

EXTRA SUPPORT Play the audio again, pausing after each group of words for Sts to listen and repeat.

c ① 2.22 Focus on the task and then play the audio, pausing after each phrase to see if anyone in the class is wearing the item described.

① 2.22

a loose linen shirt

brown suede shoes

- a plain cotton T-shirt
- a striped silk tie

red leather boots

dark blue denim jeans

- a hooded sweatshirt
- a long-sleeved V-neck sweater
- a long patterned skirt
- **d** Put Sts in pairs and get them to discuss what they would and wouldn't wear in each situation in the list. Get some feedback for each situation.
- **5 LISTENING & SPEAKING** understanding a discussion – opinions, explanations, examples
- **a** Focus on the photos and elicit some opinions. Make sure Sts know what a *slogan* is (= a word or phrase printed on the item of clothing).
- **b 1 2.23** Focus on the task and make sure Sts understand the topic of the radio show.

Then get Sts to look at the clothing in 1-5 in **a** and the journalists' comments in A–F.

Play the audio once the whole way through for Sts to listen and match the photos to the sentences. Remind them that there is an extra comment.

Check answers.

EXTRA IDEA Before Sts listen, you could write on the board the names of the famous people the journalists mention (Meryl Streep, Catherine Deneuve, Helen Mirren, Jane Fonda, and Mick Jagger), and elicit some information about them, including how old Sts think they are and if Sts think they look good or dress well.

EXTRA SUPPORT Read through the script and decide if you need to pre-teach any new vocabulary before Sts listen.

A 3 B 5 C 2 D 4 F 1

① 2.23

(script in the Student Book on p.123)

H = host, L = Liza, A = Adrian

Welcome to today's programme. The topic is age and fashion, and the question is: Do people these days dress their age, and should they? Our guests are both fashion journalists with well-known magazines. Hello, Liza and Adrian.

L&A Hello, Hi!

- Hi. Let's start with you, Liza.
- Well, the first thing I'd like to say to all the young people out there is next time you give your grandma a warm cardigan and some fur slippers for her birthday, don't be surprised if she asks for the receipt because she'll probably want to go out and change them for something more exciting.
- So you think these days older women dress much younger than they used to?
- Oh, absolutely. Think of women like Meryl Streep, Catherine Deneuve, Helen Mirren, Jane Fonda... When Jane Fonda was in her 70s, she appeared on a talk show wearing a leather miniskirt - she looked fabulous! But, of course...
- I have to say, I saw that show and I thought Jane Fonda looked awful...
- Н Adrian, can you let Liza finish?
- Sorry. Sorry, go ahead.
- Well, what I was going to say was that it isn't just famous women who are dressing younger; some recent research says that nine out of ten women say that they try to dress younger than their years.
- What about younger women?
- Well, yes, of course it depends on your age. A lot of teenage girls try to dress older than they are, maybe to get into clubs. But I would still say that from 30 onwards, most women try to dress younger than they are.
- And do you think there's anything wrong with that?
- Nothing at all; it's a question of wearing what suits you. And that could be anything, from current trends to classics. I mean, OK, there are a very few things that can look a bit ridiculous on an older woman, like, let's see, very short shorts...but not many.
- I think very short shorts look ridiculous at any age well, on anvone over 15 or so.
- Adrian, what about men? Do you think they also try to look younger than their age?
- Well, interestingly, in the research Liza mentioned, only 12% of the men who were questioned said that they had ever thought about dressing to look younger. But actually, I think a lot of them weren't telling the truth. Look at all those middle-aged men you see wearing jeans that are too tight, and T-shirts with slogans. I think they look terrible, as if they're trying to pretend they're still in their 20s.
- Sorry, but I don't agree. I think Mick Jagger looks great in tight jeans and T-shirts. They suit him!
- True, but Mick Jagger is one in a million. Most men of his age can't carry it off. Personally, I do think that men should take their age into account when they're buying clothes.
- Let's go back to the idea of dressing older than your age. Do you think that men do that, too?
- Yes, definitely, some do. Some men in their 20s look as if they were 20 years older by wearing blazers and chinos, or wearing a suit and a tie to work when these days most men don't dress like that.

- Maybe they've just started work and they want their bosses to take them more seriously?
- A Well, maybe.
- H I think we're running out of time. So, to sum up, Liza, Adrian, what would your fashion rules be?...
- **c** Focus on sentences 1–6 and give Sts time to see if they can remember any of the information in the audio. If Sts don't know who Mick Jagger is, you could tell them that he is the lead singer of a group called The Rolling Stones. Now play the audio again the whole way through and get Sts to mark the sentences *T* (true) or *F* (false). Remind them to correct the false ones. Play the audio again if necessary

Get Sts to compare with a partner, and then check answers

- 1 T
- **2** F (They sometimes dress older to get into clubs.)
- 3 T
- 4
- **5** F (He looks great.)
- **6** F (Most men don't dress like that these days.)
- **d** Focus on the task and put Sts in pairs to complete the two rules. You might want to tell them that the blanks do not represent one word only.

Elicit some ideas, but don't tell Sts if they are correct.

e **② 2.24** Play the audio for Sts to listen and check. You might want to tell them that they will hear the host as well.

Check answers.

Liza Wear whatever you think suits you and makes you feel good.

Adrian Dress for the age you are, not for the age you wish you were.

① 2.24

(script in the Student Book on p.124)

- P So, to sum up, Liza, Adrian, what would your fashion rules be? Liza?
- $\label{eq:local_local_local} \textbf{L} \quad \text{Wear whatever you think suits you and makes you feel good.}$
- P And Adrian?
- A Dress for the age you are, not for the age you wish you were.
- P Liza, Adrian, thank you very much.

Now give Sts time in their pairs to discuss which journalist they agree with more.

Get some feedback.

EXTRA SUPPORT If there's time, you could get Sts to listen again to both parts of the audio with the scripts on *pp.123–124*, so they can see exactly what they understood / didn't understand. Translate / Explain any new words or phrases.

f Focus on the five statements and go through them, making sure Sts understand all the vocabulary, e.g., *vintage*.

Now focus on the **Managing discussions** and **Politely disagreeing** box and go through it with the class.

Put Sts in small groups of three and set a time limit. Each student in the group takes a turn being the host, who chooses a topic and organizes the discussion.

Monitor and help with vocabulary if necessary.

Get feedback from various groups and help with any general vocabulary problems that come up.

6 WRITING

a Focus on the instructions and example. Ask Sts if they have ever bought or sold anything on eBay.
Give Sts time to write their two descriptions. Go around helping with vocabulary, and encourage Sts to describe their clothes in as much detail as possible.
When everyone is ready, get them to write their name on their ads.

EXTRAIDEA You may want to set a time limit for Sts to write their descriptions in order to make it easier to manage stage **b**.

b Focus on the task and explain / elicit the meaning of the verb bid (= to offer to pay a particular price for something).
 Either get Sts to move around the class exchanging ads, or if possible, put the ads on the class walls and get Sts to move around reading them. If they find an item of clothing they would like to bid for, they should make a note of it.

Stop the activity when you think most of the Sts have read all the ads.

Get feedback to find out who would like to bid for something.

7 VIDEO LISTENING

This is the first of five **Video Listenings**, which are incorporated into the Student Book. If you are unable to show the video in class, remind Sts that they can find the video on *Online Practice*, and ask them to watch the video and do the activities for homework.

a Tell Sts they are going to watch an interview about a Welsh company that makes jeans. Focus on the question and make sure Sts understand what a *USP* is (Unique Selling Point = a feature of a product or service that makes it different from all the others that are available and is a reason for people to choose it).

Play the video once the whole way through for Sts to watch and answer the question.

Get Sts to compare with a partner, and then check the answer.

EXTRA SUPPORT Read through the script and decide if you need to pre-teach any new vocabulary before Sts watch the video.

Each pair of jeans is made by hand.

Some very special jeans

I = interviewer, D = David, C = Claudio

- This is the factory floor of Hiut denim, a small company in the seaside town of Cardigan in West Wales. Whether they're cutting or stitching, everybody here shares the same goal to produce a pair of simple but high-quality denim jeans.
- Can I describe our jeans? I mean, our jeans are classic, you know, five pocket Western jean. And our design philosophy is to keep things as simple as we can. And we don't want to be high fashion because high fashion comes in and then it goes away. And so, we want to make a classic pair of jeans. We want to make, you know, one of the best jeans in the world. And we want to keep it as classic and as simple as we can because, like, classic doesn't come in or go out of fashion. It just stays.

- The Hiut Denim Company was founded in two thousand and two by David and his wife Clare. Since then, it has become a cult fashion brand, selling to customers all over the world. The company has attracted the attention of the world's media, as well as some very famous celebrities. Meghan Markle, the Duchess of Sussex, even wore a pair of Hiut Dina jeans on a royal visit to Wales - a major moment for the small but ambitious business. However, this is not the first time jeans have been manufactured in Cardigan. David and Clare started their company with a particular mission in mind.
- The reason we started is to try and get four hundred people their jobs back. Because, you know, for people out there to know the back story is, you know, this small town in West Wales used to have Britain's biggest jeans factory in it and it made thirty-five thousand pairs of jeans a week. I mean, that's a big number, but it did it for forty years. And then in two thousand and two, the factory closed because the economics had changed and, you know, the factory gates closed. And so, and the question myself and Clare asked was, "Could we open those gates again and keep them open?"
- Today, Hiut operates from the old factory and employs many of its former workers. They call these lifelong jean makers their "Grand Masters," thanks to the skills and experience they bring to their craft.
- My name is Claudio Belotti. I'm the Grand Master in cutting. Originally, I was born in Italy and then came over to this country when I was three years old and lived in this area ever since. It's something I've always done since the age of fifteen. I worked with Hiut from the start, David and Clare approached me and asked me if I'd like to help them start up a jeans factory again. To see jeans being made in Cardigan again was something I never thought I'd see.
- And what does Claudio think makes a good pair of jeans?
- I think it's the love you put into it and that's what it is. Unless you love doing what you're doing, then I think it's - don't get the reward for putting all that effort in.
- Hiut is delighted to employ the former factory workers, but the company doesn't follow the original business model. Instead of the thirty-five thousand pairs of jeans a week that the old factory manufactured, the Hiut Jeans Company produces only around one hundred and eighty pairs. This is because, after Claudio and his team have cut the denim, each pair of jeans is made by hand, crafted from start to finish by one person. This focus on quality rather than quantity – as well as the importance they place on environmental sustainability – sets them apart from many others in the clothing industry. So, how does Hiut fit in today's world of fast fashion?
- We don't. I mean, I mean that's the thing. I mean, like, I think this throwaway culture is – I don't think it makes the human being actually feel very good because like, "Oh, I've bought something, then I discard it." How do I feel? I mean, after a while you don't think very much of either the environment or yourself. I think that ultimately messes with people. But also from an environmental point of view, you know, like, how does that work, you know, for the environment? And actually it doesn't. You know, like, the biggest and best thing we can do for the environment is make something last as long as possible. And yes, we do free repairs for life and that means that those jeans last more and more time and that's good. So I think we're as far away from fast fashion as I, we, I can possibly get. And if we can get even further, I would love it.
- The company also has a no-wash club, to help lower the jeans' environmental impact, even after they've been sold.

- There's a reason for the, for the no-wash club and it's twofold. And one is to, you know, if you want to have a truly beautiful pair of jeans then if you don't wash it, you know, for three weeks, five weeks, you know, a couple of months, all those creases that you put in there, and those wrinkles, you know, when they, when you wash it once the dye goes out, and all, all those creases, and that imprint of you as a human being is there and it looks incredibly beautiful. So, so the second part is, you know, eighty percent of the impact of a pair of jeans, you know, is by you and I washing it. So like, getting people to not wash a pair of jeans for three months or six months has a huge impact in the world. And so the greenest jean is the one that you don't
- Hiut's reputation for quality and craftsmanship, together with caring for the planet, has been key in its success. And this success is something that David, Clare, and their whole team can be proud of.
- I'm proud of it. We...I love the fact we make one of the best pairs of jeans in the world. And that's good. And the Grand Masters downstairs, they're proud of it. They even sign each pair. And there's a thing on the pocket that says all artists sign their work because we must be one of the few companies in the world where they actually make it from start to finish. Like, I mean, the robots might be coming, but they're not coming to Cardigan anytime soon.
- **b** Give Sts time to read the information in the chart and make sure that they understand all the vocabulary. Point out that the first one (denim) has been done for them. Play the video again, pausing if necessary for Sts to make notes.

EXTRA CHALLENGE First, put Sts in pairs and tell them to try to remember any of the answers. Then play the video again.

Check answers.

- 2 classic
- 3 Meghan Markle (the Duchess of Sussex)
- 4 In 2002 because the previous factory closed down and they wanted to get people's jobs back.
- 5 Many of the former factory's workers
- 6 180
- 7 They encourage people not to wash their jeans for three or six months.

EXTRA SUPPORT If there's time, you could get Sts to watch again with subtitles, so they can see exactly what they understood / didn't understand. Translate / Explain any new words or phrases.

c Do this as a whole-class activity, or put Sts in pairs and then get some feedback. You could also tell Sts if you would like a pair of Hiut jeans and if you would join the no-wash club.

Review and Check

There are two pages of review and consolidation after every two Files. These exercises can be done individually or in pairs, in class or at home, depending on the needs of your Sts and the class time available.

The first page reviews the **grammar**, **vocabulary**, and **pronunciation** of the two Files. The exercises add up to 50 (grammar = 15, vocabulary = 25, pronunciation = 10), soyou can use the first page as a mini-test on Files 1 and 2. The pronunciation section can be supported by the Sound Bank on pp.166–167. Explain that this is a reference section of the book, where they can check the symbols and see common sound-spelling patterns for each of the sounds. Highlight the video showing the mouth position for each sound. If you don't want to use this in class, tell Sts to look at it at home and to practice making the sounds and saying the words. The second page presents Sts with a series of skills-based challenges. First, there is a **reading** text that is of a slightly higher level than those in the File, but that reviews grammar and vocabulary Sts have already learned. The **listening** is some unscripted street interviews, where people are asked questions related to the topics in the Files. Sts can either watch the interviews on video or listen to them on audio. You can find these on the Teacher Resource Center, Classroom Presentation Tool, Class DVD, and Class Audio CDs (audio only). Alternatively, you could assign this section / activity as homework. Sts can find the video on Online Practice.

More materials

For teachers

Teacher Resource Center

Video Can you understand these people? 1&2 Quick Test 2 File 2 Test

For students

Online Practice Check your progress

GRAMMAR

```
1 about 2 did 3 does 4 have 5 been
1 a 2 b 3 b 4 c 5 b 6 b 7 a 8 c 9 a 10 c
```

VOCABULARY

```
1 tempered 2 absent 3 fisted 4 confident 5 fashioned
1 bleed 2 swollen 3 bandage 4 toothache 5 rash
1 feel 2 sprained 3 fainted 4 fit 5 changed
```

```
1 plain (the others are a pattern)
2 plaid (the others are a type of material)
3 collar (the others are adjectives)
4 Lycra (the others are items of clothing)
5 scruffy (the others are positive adjectives)
e
1 over 2 down 3 throw 4 up 5 hang
```

PRONUNCIATION

```
1 ache /k/ 2 suede /s/ 3 striped /aɪ/ 4 jeans /i/
5 cough / ɔ/
b
1 incredibly 2 big-headed 3 antibiotics 4 swimsuit
5 fashionable
```

CAN YOU understand this text?

```
No, they don't.
1 b 2 c 3 b 4 c
```

CAN YOU understand these people?

1 c 2 b 3 a 4 c

① 2.25

I = interviewer, S = Sean

- Have you ever had an interview for a job or a place on a course?
- Uh, yeah, I actually have been in several interviews for jobs only. I haven't had one for school yet.
- What kind of questions did they ask you?
- Um, my last job interview, uh, they asked me guestions like what it's like to, what is it like to be a part of a team, um, to me. Um, they asked me what my favorite superhero was, uh, which was interesting. Um, they asked me...'cause right now I'm a server at a restaurant, so they were asking me like, oh, what's, how's customer service and how important, uh, is it to you and stuff like that.
- Did you get the job or place?
- S Yes.

I = interviewer, H = Harry

- Do you believe in ghosts or UFOs?
- I do believe in ghosts. I believe in ghosts because I grew up in a house where there is a ghost. My mum has heard it, my dad has heard it, my brothers have heard it. And I heard it one night when I was at home on my own, with the dogs. I was sitting downstairs watching TV, in the house, on my own, with the dogs, and I heard footsteps go from one end of the house to the other, along the corridor above. But, no one's scared of the ghost, we just know there's a ghost in the house.

I = interviewer, M = Maria

- Have you ever given anyone first aid?
- Uh, yes, when I was sixteen, I was at home with my two younger brothers, um, and they were playing upstairs. I heard a loud bang, and, um, my little brother came downstairs crying and

he'd hit his head on the door handle. Um, and there was quite a lot of blood, so I sat him on the sofa and got a wet cold flannel and put it on his head. Um, and, uh, told him to sit, sit still for a few minutes while I rang my mum who was working, um, a night shift, um, at the time. Um, and then while I was waiting for her to come home, I just checked his head, made sure that it wasn't bleeding too much. Um, and yeah, it was fine. Um, my mum came home, took him to the hospital, so, it was fine.

I = interviewer, M = Mark

- Are you good friends with anyone who is a lot older or younger than you?
- Um, I'm very good friends with someone much older than me in his eighties and he was ah a director of a play I'd been in and we had the same um point of view on a lot of things in life, so I speak to him a couple of times a week. He's more elderly now and uh I think I'm good friends with a number of people in their twenties who ah I've met either at the gym or through classes that I take.

3A

Fasten your seat belts

arrative tenses, past perfect continuous; so / such...that

V air travel

P irregular past forms, sentence rhythm

Lesson plan

The topic of this lesson is air travel, though both speaking activities cater to Sts who have never flown. In the first half of the lesson, Sts listen to some announcements that are heard on planes and trains, and Vocabulary then focuses on vocabulary related to air travel. Sts read an article about where best to sit on a plane for comfort, safety, and service. In Grammar in Context, they also learn how to use so / such...that. Finally, they do a speaking activity on different aspects of travel.

In the second half, Sts listen to an interview with a pilot, who answers some of the questions air travelers frequently ask themselves. This is followed by a grammar focus on narrative tenses. Sts review the three narrative tenses they already know (simple past, past continuous, and past perfect) and learn a new one: the past perfect continuous. The pronunciation that follows focuses on difficult irregular past verb forms as well as sentence rhythm. In the final speaking activity, Sts read and retell a couple of real stories about flying and then tell each other an anecdote related to travel.

More materials

For teachers

Photocopiables

Grammar narrative tenses: simple past, past continuous, past perfect, past perfect continuous p.166
Communicative Talk about it p.196 (instructions p.184)
Vocabulary Air travel p.220 (instructions p.214)

For students

Workbook 3A

Online Practice 3A

OPTIONAL LEAD-IN – THE QUOTE

Write the quote at the top of *p.26* on the board and the name of the person who said it, or get Sts to open their books and read it.

You could tell Sts that Al Gore was Vice President of the US from 1993 to 2001. He has written several books on environmental issues and made documentaries on the same subject matter. In 2007, he was awarded the Nobel Peace Prize. Ask Sts what they think the quote means.

- **1 LISTENING & VOCABULARY** understanding formal language in announcements; air travel
- **a 3.1** Focus on the title of the lesson and ask Sts where they might hear this phrase (on a plane). Elicit the pronunciation of *fasten* /'fæsn/, pointing out the silent *t*, and drill its pronunciation. Check Sts understand what it means (= to close something firmly).

Now focus on the instructions, and then play the audio, pausing after each announcement for Sts to write T (train) or P (plane).

Highlight that with announcements, the important thing is to understand what they need to do rather than every word of the announcements.

Check answers.

EXTRA SUPPORT Play the audio, pausing after each announcement. Check the answer, eliciting from Sts some of the words that helped them guess the answer.

EXTRA SUPPORT Read through the script and decide if you need to pre-teach any new vocabulary before Sts listen.

APBT CT DP EP FP GT HT IP JP

① 3.

(script in the Student Book on p.124)

- A Good afternoon. This is your captain speaking. I'd like to welcome you all aboard JetBlue Flight 23 to Los Angeles. We are currently cruising at an altitude of 33,000 feet, at an airspeed of 400 miles per hour. The weather along the way looks good and we are expecting to land in Los Angeles approximately fifteen minutes ahead of schedule. So, sit back, relax, and enjoy the rest of the flight.
- B Attention passengers. This is a track change. The 9:04 New Haven Line train from Grand Central Terminal with service to Waterbury will now depart from track 103. Passengers traveling on the 9:04 New Haven Line train to Waterbury, please go to track 103. The train is boarding.
- C Attention please. Hudson Line service from Croton-Harmon to Grand Central Terminal may experience delays of 10 to 15 minutes because of track work. We apologize for any inconvenience.
- D Ladies and gentlemen, we ask for your attention for the following safety instructions. Please review the safety information card located in the seat pocket in front of you. There are six emergency exits on this aircraft, all marked with exit signs. Take a minute to locate the exit closest to you. Note that the nearest exit may be behind you.
- E This is the final boarding call for passengers Alice and Christopher Carter for Delta flight 2116 to Las Vegas. Please proceed to Gate 3 immediately. I repeat: this is the final boarding call for Alice and Christopher Carter. Thank you.
- F Ladies and gentlemen, welcome aboard United Flight 78 to San Francisco. We are currently third in line for take-off and are expected to be in the air in approximately seven minutes time. We ask that you please fasten your seat belts at this time and place all carry-on luggage securely underneath the seat in front of you or in the overhead compartments. We also ask that you make sure your seat backs and tray tables are in their full upright and locked positions for take-off. Please turn off all personal electronic devices at this time.
- 6 The next train arriving on track 3 will be the 10:25 Amtrak Texas Eagle with service to Chicago, making stops at Lincoln, Bloomington-Normal, Pontiac, and Joliet. Please board using all doors. Full meal service is offered in the dining car, which is located at the back of the train.
- H This is a Brooklyn-bound F train. The next stop is Delancey Street. Change here for the J, M, and Z trains.
- I This is the pre-boarding announcement for AeroMexico Flight 5279 to Mexico City. We're now inviting those passengers with small children, and any passengers requiring special assistance, to begin boarding at this time. Please have your boarding pass and identification ready. Regular boarding will begin in approximately ten minutes time. Thank you.
- J We have now landed in London Gatwick. Please disembark by either the front or rear exits. Make sure you have all your personal belongings with you.

b 3.2 Tell Sts they are now going to listen to the announcements that are only related to train or subway trips, and focus on phrases 1-4. You could tell Sts that Grand Central Station is the main train station in New York City; New Haven and Waterbury are towns in Connecticut; and that the F, J, M, and Z trains are all subway lines in New York City.

Play the audio once the whole way through for Sts just to listen.

Now play it again, pausing after each announcement for Sts to write their answers.

Get Sts to compare with a partner, and then check answers.

- The train will now leave from track 103.
- Train service is delayed 10 to 15 minutes.
- 3 The dining car is at the back of the train.
- 4 You need to change at the next stop (Delancey Street).

3.2

- Attention passengers. This is a track change. The 9:04 New Haven Line train from Grand Central Terminal with service to Waterbury will now depart from track 103. Passengers traveling on the 9:04 New Haven Line train to Waterbury, please go to track 103. The train is boarding.
- 2 Attention please. Hudson Line service from Croton-Harmen to Grand Central Terminal may experience delays of 10 to 15 minutes because of track work. We apologize for any inconvenience.
- 3 The next train arriving on track 3 will be the 10:25 Amtrak Texas Eagle with service to Chicago, making stops at Lincoln, Bloomington-Normal, Pontiac, and Joliet. Please board using all doors. Full meal service is offered in the dining car, which is located at the back of the train.
- This is a Brooklyn-bound F train. The next stop is Delancey Street. Change at Delancey Street for the J, M, and Z trains.
- c **3.3** Tell Sts they are now going to listen to the announcements that are only related to plane trips. Focus on the two questions.

Play the audio, pausing after announcement 1 for Sts to answer the two questions. Play it again if necessary and then check answers.

Repeat the same process for announcements 2–6.

- 1 On the plane. Relax and enjoy the flight.
- 2 On the plane. Pay attention to the safety instructions and locate your nearest emergency exit.
- 3 In the airport terminal. Go to Gate 3 immediately.
- 4 On the plane. Fasten your seat belts and place all carry-on luggage under the seat in front of you, put your seat backs and tray tables in their upright and locked positions, and turn off all electronic devices.
- 5 In the airport terminal. Passengers with children and needing special assistance can begin boarding; have boarding pass and ID ready.
- 6 On the plane. Disembark by either the front or rear exits and make sure you have all your belongings.

3.3

1 Good afternoon. This is your captain speaking. I'd like to welcome you all aboard JetBlue Flight 23 to Los Angeles. We are currently cruising at an altitude of 33,000 feet, at an airspeed of 400 miles per hour. The weather along the way looks good and we are expecting to land in Los Angeles approximately fifteen minutes ahead of schedule. So, sit back, relax, and enjoy the rest of the flight.

- 2 Ladies and gentlemen, we ask for your attention for the following safety instructions. Please review the safety information card located in the seat pocket in front of you. There are six emergency exits on this aircraft, all marked with exit signs. Take a minute to locate the exit closest to you. Note that the nearest exit may be behind you.
- 3 This is the final boarding call for passengers Alice and Christopher Carter for Delta flight 2116 to Las Vegas. Please proceed to Gate 3 immediately. I repeat: this is the final boarding call for Alice and Christopher Carter. Thank you.
- Ladies and gentlemen, welcome on board United flight 78 to San Francisco. We are currently third in line for take-off and are expected to be in the air in approximately seven minutes time. We ask that you please fasten your seat belts at this time and place all carry-on luggage securely underneath the seat in front of you or in the overhead compartments. We also ask that you make sure your seat backs and tray tables are in their full upright and locked positions for take-off. Please turn off all personal electronic devices at this time.
- 5 This is the pre-boarding announcement for AeroMexico flight 5279 to Mexico City. We're now inviting those passengers with small children, and any passengers requiring special assistance, to begin boarding at this time. Please have your boarding pass and identification ready. Regular boarding will begin in approximately ten minutes. Thank you.
- 6 We have now landed in London Gatwick. Please disembark by either the front or rear exits. Make sure you have all your personal belongings with you.
- d 3.4 Focus on the task, and elicit / explain that announcements often use very formal language. Put Sts in pairs and give them time to look at 1–6 and decide what the formal words and phrases mean.

Play the audio, pausing after each announcement for Sts to listen and complete the task.

Get Sts to compare with a partner, and then play the audio again if necessary.

Check answers, and elicit any other information given in the announcements.

1 about 2 find 3 go to 4 put, phones / iPads / laptops, etc. 5 needing 6 get off, back

3.4

- 1 The weather along the way looks good and we are expecting to land in Los Angeles approximately fifteen minutes ahead of schedule.
- 2 Take a minute to locate the exit closest to you.
- 3 Please proceed to Gate 3 immediately.
- 4 We ask that you please fasten your seat belts at this time and place all carry-on luggage securely underneath the seat in front of you or in the overhead compartments...Please turn off all personal electronic devices at this time.
- We're now inviting those passengers with small children, and any passengers requiring special assistance, to begin boarding at this time.
- 6 Please disembark by either the front or rear exits.

EXTRA SUPPORT If there's time, you could get Sts to listen again with script 3.1 on p.124, so they can see exactly what they understood / didn't understand. Translate / Explain any new words or phrases.

e Tell Sts to go to Vocabulary Bank Air travel on p.154.

Vocabulary notes

At the airport

Highlight the difference between *luggage* and *baggage*:

• *luggage* (uncountable) = bags and (suit)cases you take with you when you travel. You can't use it in the plural, e.g., NOT *I have a lot of luggages*.

• baggage (uncountable) = a more formal word used by airlines and at airports, e.g., it is used in the expression excess baggage and in the sign baggage claim. In conversation we would usually use luggage.

On board

Highlight that:

- *aisle* (*seat*) = the seat next to the passage between seats on a plane. Point out the silent s.
- *turbulence* = sudden and sometimes violent movement
- *jet lag* = tiredness caused by long-haul flight, especially when there is a big time difference between where you depart from and your destination

Phrasal verbs related to air travel

Highlight that *drop someone off* = take someone somewhere by car and stop briefly to let them get out. You can also use *drop off* + *luggage* (= to deposit it somewhere), hence bag drop. Remind Sts that you can use pick up with luggage

(= collect), but also with a person, e.g., I'll pick you up at the airport.

Focus on 1 At the airport and get Sts to do a individually or in pairs.

3.5 Now do **b**. Play the audio for Sts to listen and check.

Check answers.

3.5

Air travel

1 At the airport

- 1 A Airport terminal
- 2 D Bag drop
- 3 | Baggage claim
- 4 C Check-in desk
- 5 J Customs
- 6 B Departures board
- 7 G Gate 8 H Runway
- 9 E Security
- 10 F Lounge

Now either play the audio to drill the pronunciation of the words and phrases, or model and drill them yourself. Give further practice of any words your Sts find difficult to pronounce.

Focus on **Activation** and get Sts to cover words 1-10, look at definitions A–J, and try to remember the words. Focus on **2 On board** and get Sts to do **a** individually or in

3.6 Now do **b**. Play the audio for Sts to listen and check.

Check answers.

2 row 3 turbulence 4 cabin crew 5 seat belts 6 direct flights 7 connecting flight 8 long-haul flights 9 jet lag

3.6

2 On hoard

I often fly to Chile on business. I always choose an aisle seat, so that I can get up and walk around more easily. My favorite place to sit is the emergency exit row so I have more legroom.

Sometimes there's turbulence when the plane flies over the Andes, which I don't enjoy, and the cabin crew tells the passengers to put their seat belts on.

There aren't any direct flights to Santiago from Calgary, so I usually have to get a connecting flight in Toronto. Whenever I take long-haul flights, I always suffer from jet lag because of the time difference, and I feel tired for several days.

Give further practice of any words your Sts find difficult to

Focus on **Activation** and get Sts to cover the words in the list and read the text aloud with the completed blanks.

EXTRA CHALLENGE Tell Sts to cover the text and try to remember the meaning of the words in the list.

Focus on 3 Travel, trip, or journey? and get Sts to do a individually or in pairs.

3.7 Now do **b**. Play the audio for Sts to listen and check. Check answers.

3.7

3 Travel, trip, or journey?

- 1 Have a good trip! Hope the weather's great!
- 2 A How was your journey across China? B It was about two months long, and it was amazing.
- 3 Do you have to travel much in your job?
- 4 Have a good trip. See you when you get back.

Now either do the questions as a whole-class activity, or put Sts in pairs and then get some feedback.

- 1 *Travel* is usually used as a verb. However, it can be used as an uncountable noun.
- 2 Journey is also usually used as a noun. It means act of traveling from one place to another, especially when they are far apart.
- 3 The noun *trip* means to go somewhere and come back, especially a short one for pleasure or a particular purpose, like a business trip.

EXTRA SUPPORT Get Sts to cover the sentences and remember what the words mean

Focus on 4 Phrasal verbs related to air travel and get Sts to do a individually or in pairs. You may want to point out the use of *travel* as a noun referring to travel in general (it is usually a verb) in the phrase Air travel.

3.8 Now do **b**. Play the audio for Sts to listen and check. Check answers.

3.8

4 Phrasal verbs related to air travel

- My husband dropped me off at the airport two hours before the flight.
- 2 I checked in online the day before I was going to fly.
- 3 As soon as I got on the plane, I put my bag in the overhead
- The plane took off late because of the bad weather.
- When I picked up my luggage at baggage claim, I bumped into an old friend who had been on the same flight.
- 6 I filled out the immigration form for the US, which the cabin crew gave me shortly before landing.
- When I got off the plane, I felt exhausted after the long flight.
- 8 My flight arrived really late at night, but luckily, a friend picked me **up** at the airport.

EXTRA SUPPORT Tell Sts to cover the sentences and try to remember the meaning of the phrasal verbs in the list.

Tell Sts to go back to the main lesson 3A.

EXTRA SUPPORT If you think Sts need more practice, you may want to give them the **Vocabulary** photocopiable activity at this point.

2 READING using a diagram to understand a text

- **a** Either do the guestions as a whole-class activity, or put Sts in pairs and then get some feedback. If you have a preference, you could tell the class.
- **b** Focus on the instructions and the diagram of the plane. Point out the eight seats with crosses and tell Sts they must read the article and then match each seat to one of the paragraphs. Tell them not to worry about the blanks in the article.

Get Sts to compare with a partner, and then check answers

EXTRA SUPPORT Before Sts read the article the first time, check whether you need to pre-teach any vocabulary, but not the words in **c**.

If you want a speedy exit 4C

If you want to sleep 4L

If you don't like turbulence 11C

If you need more legroom 10L

If you want a better dining experience 3J

If you're safety-conscious 21B

If you want to have an empty seat next to you 16J, 16L

- c Tell Sts to read the article again and this time to fill in the blanks with the words and phrases in the list. Get Sts to compare with a partner, and then check answers.
- 1 overhead compartment 2 altitude 3 cabin 4 low-cost

5 evacuation **6** special assistance **7** engine **8** tail

Help with any other new vocabulary. Elicit or model the pronunciation of any difficult words.

d Do this as a whole-class activity.

GRAMMAR IN CONTEXT

e Go through the two examples and then the rules. Highlight that that is optional after so / such.

You may want to point out that we often use so / such simply for emphasis (i.e., without expressing a consequence), e.g., That steak was so good. We had such a nice day!

Elicit sentence 1 from the whole class and write the answer on the board (so).

Then get Sts to fill in the rest of the blanks. Check answers.

2 such a 3 so 4 so many 5 so much 6 such

3 SPEAKING

Focus on the questionnaire and point out the three sections, If you have flown several times, If you have never / hardly ever flown, and Have you ever.... Sts answer the questions in one or other of the first two sections, and then the third section. Elicit / Explain that several = more than two.

Put Sts in pairs to ask and answer the questions. Tell them to start by asking their partner Have you ever flown? and, if the answer is yes, ask How many times?, to help them decide which section to use to interview their partner. Monitor and help while Sts ask and answer the questions. Sts could either both answer each question as they go through the questionnaire, or take turns talking about their travel experiences.

Get some feedback and help with any general vocabulary problems that come up.

4 LISTENING predicting information

a Focus on the task and questions 1–6. Make sure Sts can remember the meaning of *device* and how to pronounce the plural devices /dɪ'vaɪsɪz/.

Now give Sts time to discuss the six questions in pairs and predict how the pilot will answer.

Elicit some ideas, but don't tell Sts if they are correct or not.

b 1.9 1 to listen and see how many questions in a they predicted correctly.

You could get Sts to compare with their partner, before checking answers by eliciting brief responses at this stage. Ask Sts how many they guessed correctly.

EXTRA SUPPORT Read through the script and decide if you need to pre-teach any new vocabulary before Sts listen.

- 1 When the wind changes direction suddenly.
- 2 No.
- 3 Take-off is slightly more dangerous.
- 4 So they aren't distracted.
- 5 Yes, definitely.
- 6 No, never.

3.9

(script in the Student Book on p.124)

I = interviewer, R = Richard

- With me in the studio today I have Richard, who's a pilot, and he's going to answer some of the most frequently asked questions about flying and air travel. Hello, Richard.
- R Hello.
- So, Richard, the first question is: what weather conditions are the most dangerous when flying a plane?
- R Probably the most dangerous weather conditions are when the wind changes direction very suddenly. Uh...this tends to happen during thunderstorms and tropical storms, and it's especially dangerous during take-off and landing. But it's very unusual – I've been flying for 25 years now, and I've only experienced this three or four times.
- What about turbulence? Is that dangerous?
- It can be very bumpy and very uncomfortable, but it isn't dangerous. Even strong turbulence won't damage the plane. Pilots always try to avoid turbulence, but it can sometimes occur without any warning, which is why we always advise passengers to wear their seat belt all the time during the flight.
- I Which is more dangerous, take-off or landing?
- **R** Both take-off and landing can be dangerous. They are the most dangerous moments of a flight. Pilots talk about the "critical eight minutes" – the three minutes after take-off and the five minutes before landing. Most accidents happen in this period. But I would say that take-off is probably slightly more dangerous than landing. There is a critical moment just before take-off when the plane is accelerating, but it hasn't yet reached the speed to be able to fly. If the pilot has a problem with the plane at this point, he has very little time - maybe only a second - to abort the take-off.

- I Why are passengers asked to turn off their electronic devices during take-off and landing?
- R It's mainly because they don't want passengers to be distracted, in case there's an emergency. It's nothing to do with the devices interfering with aircraft controls. I mean, aircraft control systems are so sophisticated now that they wouldn't cause any interference. Incidentally, that's also the reason why people have to put their tray tables up. If we had to abandon take-off or have an emergency evacuation, a tray table could cause a passenger injury or prevent other passengers from getting out easily.
- I Is it really worth listening to safety demonstrations?
- R Definitely. I can tell you for a fact that when pilots are passengers during a flight, they always identify the nearest emergency exit and count how many rows in front or behind it is.
- I Do you ever get scared?
- R I've been asked this many times, and the answer is no honest to goodness. I've been flying since I was 16 and there's never been a single occasion where I've felt scared in the air. Bear in mind you've been asking me about dangerous situations, but these are incredibly rare.
- I Thanks very much, Richard.
- **c** Play the audio again for Sts to listen for more detail, pausing as necessary to give Sts time to write their notes. Play the audio again if necessary.

Get Sts to compare with a partner, and then check answers.

- 1 When the wind changes direction very suddenly, especially during take-off and landing.
- 2 No, it isn't, though passengers should wear their seat belts.
- 3 They're both dangerous, but take-off is slightly more dangerous.
- **4** Because the crew doesn't want passengers to be distracted if there's an emergency, and they don't want the tray tables to get in the way if there's an evacuation.
- 5 Yes, definitely, especially to identify the nearest emergency exit.
- 6 No, never, and he has been flying since he was 16.

EXTRA SUPPORT If there's time, you could get Sts to listen again with the script on *p.124*, so they can see exactly what they understood / didn't understand. Translate / Explain any new words or phrases.

d Do this as a whole-class activity.

strong turbulence won't damage the plane; dangerous situations are incredibly rare.

5 GRAMMAR narrative tenses, past perfect continuous

a Focus on the newspaper article and tell Sts that this is a true story from an American newspaper. Now focus on the task.

Set a time limit for Sts to read the story and answer the questions. Tell them not to worry about 1–8 in the newspaper story.

Check answers.

A bat made its way onto the plane. The bat swooped through the airplane cabin as people screamed.

 b Get Sts to read the article again and this time they should circle the correct form of the verbs in 1–8.
 Check answers.

1 were sitting 2 realized 3 were screaming 4 tweeted 5 had filmed 6 removed 7 were doing 8 went

c In pairs, Sts look at the sentence and answer the questions. Sts should be able to figure out the tense because of the auxiliary verb *had* and the *-ing* form *flying*.

Check answers.

The flight was routine / quiet. Past perfect continuous

EXTRA SUPPORT Do this as a whole-class activity.

d Tell Sts to go to **Grammar Bank 3A** on *p.136*.

Grammar notes

Narrative tenses

Rules 1–3

This should all be review for Sts at this level.

• Rule 4: past perfect continuous

This will probably be new for most Sts. It has the same form as the present perfect continuous, except that *had* is used instead of *have / has*.

Past perfect simple or continuous?

The past perfect continuous is like all other continuous tenses in that it is used for actions that take place over a period of time, and is only used with action verbs.

In the examples given in the box, highlight that she'd been reading a book = she might have just finished reading or still have been reading the book when she started crying. She'd read the book = she had finished the book.

Focus on the example sentences for **narrative tenses** and play audio **3.10** for Sts to listen and repeat. Encourage them to copy the rhythm. Then go through the rules with the class.

Repeat for past perfect simple or continuous? ① 3.11.

Focus on the exercises and get Sts to do them individually or in pairs.

Check answers, getting Sts to read the full sentences.

a

1 were checking in
2 had won
3 had been looking forward to
4 had forgotten
5 had arrived
6 ran
7 went
8 was filling out
9 hurried
10 got

b

- 1 I was really fed up because we'd / had been waiting for hours.
- 2 She went to the police to report that someone **had stolen** her bag.
- 3 It'd / had been raining all morning.
- 4 She got to work late because she'd / had left her phone at home and had had to go back and get it.
- 5 He'd / had changed a lot since I last saw him.
- 6 They'd / had been sitting in the sun all morning and they hadn't put on any sunscreen.
- 7 I could see from their expressions that my parents had been arguing.
- 8 Jamilla had a bandage on her arm because she'd / had fallen off her bike that morning.
- 9 I was amazed because I'd / had never seen such an enormous plane before.
- **10** How long **had** you **been walking** before you realized that you were lost?

Tell Sts to go back to the main lesson 3A.

EXTRA SUPPORT If you think Sts need more practice, you may want to give them the **Grammar** photocopiable activity at this point.

e Focus on the task and get Sts to work either in pairs or groups of three. Set a time limit and remind Sts that they have to try to use the four different narrative tenses in the

Get feedback and accept all correct meaningful sentences.

Some possible ways to complete the sentences

- 1 ...didn't have his lights / seat belt on.
 - ...was using his cell phone.
 - ...had gone through a red (traffic) light.
 - ...had been driving too fast.
- 2 ...it was very hot.
 - ...my neighbors were making a noise.
 - ... I had had a cup of coffee after dinner.
 - ...I had been worrying about work.

6 PRONUNCIATION irregular past forms, sentence rhythm

Pronunciation notes

This exercise focuses on commonly mispronounced irregular past verb forms. Sometimes, Sts at this level still have some ingrained pronunciation problems with some of the more difficult irregular past and past participle forms, e.g., the -ought / -aught endings.

There is also a focus on sentence rhythm with narrative tenses, and Sts get the opportunity to practice reading a short paragraph aloud.

a Focus on the picture words and elicit the eight sounds. Then focus on the simple past verb in column 3 and elicit that it has the same vowel sound. Do the same with the verb in column 8.

Now get Sts to look at all the verbs in the list, think of the simple past form for each one, and write it in the correct column.

EXTRA SUPPORT Check answers to **a** before doing **b**, by getting Sts to spell the verbs to you.

- 1 /u/ flew, threw
- 2 /I/
- 3 /၁/
- 4 /ər/ heard, hurt
- 5 /ou/ drove, rode, told, wrote
- 6 /_{\Lambda}/
- 7 /ε/ fell, held, kept, left, read, said, slept
- **8** /eɪ/ lay

Or get Sts to do **a** and **b** in pairs.

b Now tell Sts to look at all the verbs in **a** again and decide which have a past participle form that is not the same as the simple past form. They must then write the past participles in the chart as well. You could do the first one with them (become, which should go in column 6). Get Sts to compare answers.

c 1 3.12 Now play the audio for Sts to listen and check. Check spelling by eliciting the answers and writing the verbs on the board in a chart.

3.12

boot /u/

2 fish /I/ hid, driven, hidden, ridden, written 3 saw /o/ caught, fought, thought, fallen

4 bird /ar/ heard, hurt

5 phone /oʊ/ drove, rode, told, wrote, flown, thrown

cut, become 6 up / \/

fell, held, kept, left, read, said, slept **7** egg /ε/

8 train /eɪ/ became, lay, lain

Remind Sts that:

- verbs ending in -aught are pronounced exactly the same as ones that end in -ought, e.g., caught, fought, thought.
- the ea in read is irregular and pronounced /e/. Play the audio again, pausing after each group of words for Sts to listen and repeat.

EXTRA IDEA At this point, or perhaps at the end of the lesson, you may want to review other common irregular verbs. Refer Sts to the **Irregular verbs** list on *p.165* and explain that this is their reference list. Get Sts to go through the list quickly in pairs, checking that they know what the verbs mean. Encourage them to highlight verbs they didn't know or whose past forms they had forgotten. Test the class, or get Sts to test each other.

d Focus on the task and make sure Sts can remember what an *anecdote* is (= a short, interesting, or amusing story about a real person or event).

Put Sts in pairs and get them to read the anecdote and guess what the missing verbs might be.

e **3.13** Play the audio for Sts to listen and check. Check answers.

1 happened 2 flying 3 reading 4 watching 5 heard 6 turned 7 having 8 came 9 born

3.13

This happened when my wife and I were on a flight to New York, and we'd been flying for a few hours. I was reading, and my wife was watching a movie, when suddenly we heard an announcement -"Is there a doctor on board?" It turned out that a woman was having a baby! Luckily, two doctors came forward, and the baby was born safely.

Tell Sts they are going to practice sentence rhythm now. Tell them to listen to the extract and notice that the **bold** words are stressed and the others aren't. Remind Sts that the stressed words are the "content" ones (e.g., verbs and nouns) – the ones that convey important information. Play the audio again once the whole way through for Sts

just to listen.

Now put Sts in pairs and get them to practice reading the anecdote, concentrating on getting a good rhythm.

Get some Sts to read a sentence each to the class.

EXTRA SUPPORT Play the audio again, pausing at intervals, for Sts to listen and repeat.

7 SPEAKING

a Put Sts in pairs, **A** and **B**, and tell them to go to **Communication Flight stories**, **A** on *p.107*, **B** on *p.112*.

Tell Sts they are each going to read a true story about a flight. Go through the instructions and make sure Sts know what they have to do.

Give Sts time to read their stories.

Now tell them to cover their story and use the information under *Setting the scene*, *The main events*, and *What happened in the end* to help them retell their story to their partner as if they had been a passenger on the plane.

Then Sts decide which situation was more scary.

You could get a show of hands for which story was more scary.

Finally, help with any new vocabulary, and elicit or model the pronunciation.

Tell Sts to go back to the main lesson 3A.

b Focus on the task and go through the instructions with the class.

Then focus on the **Telling an anecdote** box and go through it with the class.

Tell Sts to look at the topics and to choose one. If they have a real story, they can tell it as it happened. If not, they should invent the details. Later, their partner will have to decide if he / she thinks the story was true or not.

Give Sts plenty of time to plan how they are going to tell their stories, and go around checking whether they need any help with vocabulary.

EXTRA SUPPORT Tell one of the stories yourself first and elicit responses and questions from the class. Then ask Sts if they think the story is true or invented.

c Put Sts in pairs, **A** and **B**, and focus on the example. Sts **A** start by telling their story and Sts **B** should show interest and ask for more information. If necessary, remind them of the phrases for reacting to what someone says in **1A** on *p.7*.

Monitor and help, correcting any misuse of narrative tenses and encouraging the listener to listen actively.

EXTRA SUPPORT Tell Sts to look back at *p.11* to remind them of ways of reacting to a story about something strange.

When Sts **A** have finished telling their story, Sts **B** must guess whether or not it is true.

Sts then switch roles.

Get some Sts to tell their stories to the class. Help with any general vocabulary problems that come up.

EXTRAIDEA Get Sts to write up their story for homework, using the same prompts as in **Communication** (*Setting the scene*, etc.) to help them with paragraphing.

3B A really good ending?

G the position of adverbs and adverbial phrases

V adverbs and adverbial phrases

P word stress and intonation

Lesson plan

The topic of this lesson is stories and reading. The lesson starts with a grammar focus on adverbs and adverbial phrases, and their position in sentences, which is presented through four 50-word stories with a twist. This is followed by a vocabulary focus on certain pairs of adverbs that are often confused, and in Pronunciation the focus is on word stress and emphatic intonation on certain adverbs. Sts then write their own 50-word stories.

In the second half of the lesson, Sts begin by talking about their reading habits, or about why they don't read for pleasure. They then read and listen to a short story by the French author Guy de Maupassant. The ending of the story is on the audio, in order to create more suspense. Finally, Sts go to the Writing Bank to prepare for writing longer stories.

More materials

For teachers

Photocopiables

Grammar the position of adverbs and adverbial phrases *p.167*

Communicative Tell the story p.197 (instructions p.185) Vocabulary Adverbs and adverbial phrases p.221 (instructions p.214)

For students

Workbook 3B

Online Practice 3B

OPTIONAL LEAD-IN - THE QUOTE

Write the quote at the top of *p.30* on the board and the name of the person who said it, or get Sts to open their books and read it.

You could elicit / tell Sts that Chuck Palahniuk is most famous for his novel *Fight Club*, which also was made into a popular movie of the same name.

Ask Sts if they agree with the quote.

- **1 GRAMMAR** the position of adverbs and adverbial phrases
- **a** Focus on the title of the lesson and on the name of the website. Explain that the stories submitted to the website have to tell a story in exactly 50 words.

Now focus on the task and put Sts in pairs.

Set a time limit for Sts to read the stories, and tell them to use the pictures to help them. Tell them not to worry about the highlighted words or the number of words. You may want to remind them of the use of the present tense for dramatic storytelling even when the actions took place in the past.

Elicit some predictions from various pairs for each story.

b Now tell Sts that sentences A–D are the final sentences of each story. They must read the stories again and this time match the correct ending to each one.

Check answers.

1 D 2 A 3 B 4 C

Get Sts to say what they think each story is about. Do story 1 with the whole class. Elicit / Explain the meaning of pick-up lines (= something you say in a friendly way to someone you are attracted to). Then elicit the story from Sts by asking, e.g., Where does the story take place? (on a train) Who are the characters? (a man and a woman) What does the man always do to pick women up? (He asks them a simple question and pays them a compliment.) Why didn't it work this time? (Because the woman is reading her divorce papers.)

Then get Sts to explain the other three stories in pairs. Get feedback, encouraging Sts to use their own words to explain each story. Find out which story they think has the best ending.

You might want to explain that although the stories deal with potentially "dark" themes, such as male predatory behavior, death, loneliness, and anger, the authors make their stories end in an unexpected and humorous way.

c Focus on the instructions and go through the five categories of adverbs. Make sure Sts understand the categories by focusing on the examples.

Get Sts to write the adverbs in the chart individually or in pairs.

If Sts worked alone, get them to compare with a partner, and then check answers.

Time: at once, at last

Manner: carefully, silently, angrily Degree: much, absolutely Comment: unfortunately Frequency: always

d Explain that one of the problems with adverbs is where to put them in a sentence, and elicit / explain that there are three possible positions: at the beginning or end of the phrase / sentence, or in the middle (usually before the main verb). Tell Sts that although the rules may seem a bit complicated, they will probably have a good instinct for where adverbs should go, and to try to see which position sounds best.

In pairs, Sts put the adverbs in the sentences. Check answers.

- 1 He speaks French and Spanish fluently.
- 2 I hardly ever use public transportation.
- 3 I thought I'd lost my phone, but **fortunately** it was in my bag.
- 4 It's **extremely** important that you arrive on time.
- 5 When I find out, I'll tell you immediately.
- e Tell Sts to go to **Grammar Bank 3B** on *p.137*.

Grammar notes

The position of adverbs and adverbial phrases

This is an area of grammar where practice and Sts' own instinct as to what sounds correct will probably be more useful in the long run than memorizing rules. A useful tip to tell Sts is that with adverbs that don't end in -ly (e.g., even, just, etc.), if in doubt, put them in mid-position, e.g., before the main verb.

• Rule 1: adverbs of manner

In spoken English, adverbs of manner usually go after the verb or verb phrase, e.g., He opened the door quietly. However, in written English, e.g., a novel, they are sometimes used before the verb for dramatic effect, e.g., He quietly opened the door and came in. Jane quickly explained why she was leaving.

You could give Sts some more examples of adverbs of manner in passive sentences: Their house is beautifully designed. It's a well-written story.

Rule 4: a lot and much

You may want to expand this information and tell Sts that we can use *a lot* as an adverb after a verb (+ object) or verb phrase, e.g., She goes out a lot, He loves her a lot. We can also use *much* in the same way in questions and negatives, e.g., Does he drink much? I didn't sleep much last night. In affirmative sentences we can use very much, usually after a noun or pronoun, e.g., Thank you very much. We enjoyed the play very much.

Now focus on the example sentences and play audio **3.14** for Sts to listen and repeat. Encourage them to copy the rhythm. Then go through the rules with the class. Focus on the **Other adverbs** box and go through it with the class.

Focus on the exercises and get Sts to do them individually or in pairs.

Check answers, getting Sts to read the full sentences.

- 1 <u>a lot</u> X She liked the present a lot.
- 2 very late X, last night X Mark came home very late last night.
- 3 <u>after a few minutes</u> ✓
- 4 badly X A young man was badly hurt and was taken to the hospital.
- 5 <u>incredibly</u> ✓
- 6 <u>a little bit</u> X She's a little bit lazy about doing her homework.
- 7 <u>almost X, fortunately X</u> I almost forgot your birthday, but fortunately, my sister reminded me.
- 8 <u>luckily</u> X, <u>right away</u> ✓ Luckily, we had taken an umbrella because it started to rain right away.
- 9 always ✓, healthily ✓, often ✓
- 10 apparently X Apparently, Yadier has been fired.

b

- 1 Their house was **badly** damaged in the fire **last week**.
- 2 Ben is often at his friend's house in the evening.
- 3 My father usually takes a nap in the afternoon.
- 4 Julia left early and she didn't even say goodbye.
- 5 Martin always eats incredibly quickly.
- **6 Apparently**, his brother **nearly** died in a skiing accident.
- 7 We're **probably** going to the movies **tonight**.
- 8 I rarely send emails nowadays.
- 9 I just bought a really beautiful new coat.
- 10 Eventually, Maya realized that she was never going to learn to drive.

Tell Sts to go back to the main lesson 3B.

EXTRA SUPPORT If you think Sts need more practice, you may want to give them the **Grammar** photocopiable activity at this point.

f **3.15** This is an oral grammar practice activity. Focus on the instructions and tell Sts the sound effects and conversations will tell them what is happening in each situation and they then need to complete each sentence using the adverb in **bold**. Demonstrate by playing the audio and pausing after 1.

Now continue, pausing the audio after each sound effect or conversation to give Sts time to write the sentences. Play each situation again if necessary.

Check answers.

Possible answers

- 1 ...had **just** left.
- 2 ...suddenly the music stopped / the electricity went off.
- 3 ...luckily, he found it in his pocket / it was in his pocket.
- 4 ...in fact, they **hardly** knew each other.
- 5 ...it was raining (so) hard, etc.
- 6 ...he was speaking incredibly fast / quickly.

3.15

- sound effects of bus leaving, followed by rushed footsteps
 - Woman Oh, no!
- 2 sound effects of a party with music, which suddenly stops
- What happened to the music? People 3 Woman Can I see your boarding pass?

Man Oh no, I lost it. Where is it? Where is it? Woman I'm afraid you can't fly if you don't have your

boarding pass.

Man Oh, here it is... Thank goodness, it was in my pocket. 4 Woman

Tom, this is Andrea – but, of course, you two know

each other, don't you?

Actually, we've only met once, so not really. Tom

Hi, Andrea.

Andrea Hello. 5 sound effects of rain

I can't see a thing. I think we'd better stop for a Man

little bit.

6 Tourist Excuse me. Please could you tell me how to get to

the train station?

Taxi driver Sure dude. Right down Main Street, left at the

lights, straight through the underpass, then it's

right in front of you.

Tourist Pardon?

2 VOCABULARY adverbs and adverbial phrases

a Focus on the task and give Sts time to read the story. Elicit the answer. You could point out to Sts the use of the simple present for storytelling.

Dad

b Put Sts in pairs and get them to discuss the difference between the highlighted adverbs.

Check answers

- **a** near = close to, nearly = almost
- **b** late = near the end of a period of time, lately = recently

EXTRA SUPPORT Do this as a whole-class activity.

c Tell Sts to go to Vocabulary Bank Adverbs and adverbial phrases on p.155.

Vocabulary notes

Confusing adverbs and adverbial phrases

Highlight that:

- actually does not mean now or at the present moment (it's a false friend for some nationalities). It means in fact and is used to emphasize a fact or comment, or to say that something is really true.
- especially = above all (you can't use specially here; specially is only used with an adjective or participle, e.g., It's a specially designed umbrella NOT especially designed)
- at the end = when something has finished, e.g., at the end of the class / movie, etc., or to describe the furthest point, e.g., at the end of the street. *In the end* = finally, after a period of time or series of events, e.g., It took me two years, but in the end, I passed my driver's test.
- yet goes at the end of a phrase and still in the mid position, e.g., He hasn't found a job yet. He still hasn't found a job (still = more emphatic). You may want to tell Sts that still can also be an adjective meaning not moving.

Focus on 1 Confusing adverbs and adverbial phrases and get Sts to do a individually or in pairs. Make sure they understand what they have to do. Remind Sts to write in the Adverbs column on the right-hand side, not in the

3.16 Now do **b**. Play the audio for Sts to listen and check

Check answers.

3.16

Adverbs and adverbial phrases

1 Confusing adverbs and adverbial phrases

- 1 He trains very hard at least three hours a day. It's incredibly foggy. I can hardly see anything.
- 2 I hate it when people arrive late for meetings. I haven't heard from Mike lately. He must be very busy.
- 3 At the end of a movie, I always stay and watch the credits roll. I didn't want to go, but in the end they persuaded me.
- I love most kinds of music, but **especially** jazz. My wedding dress was **specially** made for me by a dressmaker.
- 5 She looks younger than me, but actually she's two years older. Right now they're renting a house, but they're hoping to buy one
- 6 I've nearly finished my book. I'm on the last chapter. Excuse me, is there a bank near here?
- Have you found a job yet?
 - He's 35, but he still lives with his parents.
- Have you **ever** been to the US?
- I've been all over the US I've even been to Alaska!

Give further practice of any words or phrases your Sts find difficult to pronounce.

Do **Activation** and get Sts to cover the *Adverbs* column on the right, look at sentences 1–8, and see if they can remember the missing adverbs or adverbial phrases.

Focus on 2 Comment adverbs and get Sts to do a individually or in pairs.

3.17 Now do **b**. Play the audio for Sts to listen and check.

Check answers.

3.17

2 Comment adverbs

- ideally
- 2 in fact
- 3 basically
- obviously
- gradually
- apparently
- anyway
- 8 eventually

Now either play the audio to drill the pronunciation of the adverbs, or model and drill them yourself. Give further practice of any words your Sts find difficult to pronounce.

Do **Activation** and get Sts to cover definitions 1–8, look at the sentences on the left, and see if they can remember the meaning of the adverbs.

Tell Sts to go back to the main lesson 3B.

EXTRA SUPPORT If you think Sts need more practice, you may want to give them the **Vocabulary** photocopiable activity at this point.

3 PRONUNCIATION word stress and intonation

Pronunciation notes

Comment adverbs and adverbs of degree are often given extra stress and intonation in a sentence to add emphasis to their meaning, e.g., It's incredibly easy (extra emphasis and intonation on incredibly).

a ① 3.18 Focus on the adverbs and give Sts time to underline the stressed syllable.

EXTRA SUPPORT Put Sts in pairs and get them to say each adverb aloud, so they can work out which syllables are stressed

Play the audio for Sts to listen and check.

Check answers by writing the adverbs on the board and underlining the stressed syllable.

<u>ab</u>solutely <u>ac</u>tually a<u>ppa</u>rently <u>ba</u>sically <u>de</u>finitely especially eventually fortunately gradually ideally in<u>cre</u>dibly <u>lu</u>ckily <u>ob</u>viously un<u>for</u>tunately

3.18

See words in the Student Book on p.31

EXTRA SUPPORT Play the audio again, pausing after each adverb for Sts to listen and repeat.

b 1.19 Play the audio once the whole way through for Sts just to listen.

3.19

See sentences in the Student Book on p.31

Now play the audio again, pausing after each sentence for Sts to listen and repeat.

Then repeat the activity, eliciting responses from individual Sts.

4 WRITING

a If there is time, do this activity in class. If not, assign it for homework. Focus on the instructions.

Then put Sts in pairs and get them to choose a title.

b Get Sts to think of their plot together.

Give them time to write the first draft, and tell them not to count the words yet.

EXTRA CHALLENGE Encourage them to write the first draft individually and then continue working individually through the next stage.

c Now give Sts time to edit their stories together to get the correct number of words. Remind them that they have to include at least two adverbs, and that contracted forms (*l'm*, *don't*, etc.) count as one word.

Monitor and help as they write, suggesting ways they could cut down or expand their stories.

d When Sts have finished, get them to exchange stories with two other pairs.

Get some feedback.

EXTRAIDEA You could put corrected stories on the wall of your classroom or on your class website for other Sts to read.

5 SPEAKING

a Put Sts in pairs and focus on the *Reading habits* questions. Make sure Sts understand all the text types, e.g., *comics*, *classics*, *manuals*, etc.

Put Sts in pairs and get them to go through the different types of reading matter and discuss each one, saying whether they ever read them and how often. Monitor and encourage Sts to ask for more information when possible.

b Tell Sts to go to **Communication Reading habits** on *p.108*.

Go through the instructions with them carefully.

Put Sts in pairs, **A** and **B**. Sts **A** (book open) start by interviewing Sts **B** (book closed), then they switch roles. Finally, Sts discuss how similar their reading habits are. Get some feedback, and find out how many Sts in the class read for pleasure.

Finally, help with any new vocabulary, and elicit or model the pronunciation.

Tell Sts to go back to the main lesson 3B.

6 READING & LISTENING reading for pleasure

a **3.20** Tell Sts they are going to read and listen to a story in parts and then answer a few questions. You could tell them that the short story is by a famous French novelist named Guy de Maupassant (1850–1893).

Focus on the **Reading for pleasure** box and go through it with the class.

Now play **Part 1** on the audio for Sts to read and listen at the same time. Point out the **Glossary**.

Then focus on 1–8, and give Sts time to continue the sentences with a partner. They can do this either orally or in writing.

Elicit continuations from various pairs.

EXTRA SUPPORT Before Sts read **Part 1** of the story the first time, check whether you need to pre-teach any vocabulary.

Suggested answers

- 1 she was socially ambitious, but poor.
- 2 she was jealous of her life of luxury.
- 3 he had gotten an invitation to a party at the Ministry.
- 4 she had nothing to wear to the party.
- 5 his wife didn't want to go to the party and he had gone to a lot of trouble to get the invitation.
- 6 he had already saved the money for himself.
- 7 she didn't have any jewelry.
- 8 she lent her a beautiful necklace to wear.

3.20

See Part 1 in the Student Book on p.32

Focus on the questions in **bold** and make sure Sts know the meaning of the verb sympathize /'simpə θ aiz/ (= to feel sorry for someone). Elicit ideas. Tell Sts that the story is set in France at the end of the 19th century.

Help with any vocabulary problems that come up.

If the standard stand

b 3.21 Focus on the **Glossary** and go through it with the class.

Give Sts time to read questions 1–7, making sure they understand the phrase *raise money*.

Play Part 2 on the audio for Sts to listen.

Then give Sts time to see if they can answer some of the questions.

Play the audio again, pausing to give Sts time to note their answers.

Get Sts to compare with a partner, and then check

EXTRA SUPPORT Read through the script and decide if you need to pre-teach any new vocabulary before Sts listen.

- 1 Yes, she did. She was the prettiest of all, all the men admired her, she danced all night.
- 2 They walked and then got a cab.
- 3 That she had lost Madame Forestier's necklace.
- 4 Her husband went out to look for the necklace.
- 5 They decided to buy another necklace.
- 6 They used their savings and borrowed the rest.
- 7 She reacted coldly and told Mathilde she should have returned the necklace sooner.

3.21

(script in the Student Book on p.124)

N = narrator, L = Mr. Loisel, M = Mathilde Loisel, F = Madame Forestier

N The day of the party arrived. Mathilde was a success. She was the prettiest of them all, elegant, smiling, and mad with joy. All the men stared at her, asked her name, and asked to be introduced. She danced all night in a cloud of happiness.

They left at about four in the morning. It was a cold night, and her husband could not find a cab.

They walked towards the Seine, shivering, and finally found one. When they got home, Mathilde took off her cloak, but as she glanced at the mirror to see herself one last time, she suddenly gave a cry. Her husband, half undressed already, asked...

L What is the matter with you?

- N She turned to him, in terror.
- M The necklace. I have lost Madame Forestier's diamond necklace!
- N He jumped up, frightened.
- L What? How? It is not possible!
- N They searched everywhere, but they did not find it. They had no way of contacting the cab driver. Her husband rushed out and retraced their steps from the Ministry to where they had caught the cab. He came back at about seven o'clock in the morning. He had found nothing. He went to the police, to the newspapers, and to the cab companies to offer a reward, hoping against hope that it would be found.
- L You must write to your friend...
- N ...he said...
- ...that you have broken the clasp of her necklace and that you are having it repaired. That will give us time to decide what to do.
- N By the end of the week they had lost all hope. The next day they went from jewelr's to jewelr's, looking for a necklace like the one Mathilde had borrowed.

In a shop in the Palais Royal, they found a diamond necklace that seemed to them absolutely identical. The price was thirty-six thousand francs.

Monsieur Loisel had eighteen thousand francs, which he had inherited from his father. He borrowed the rest, asking a thousand francs from one friend, five hundred from another, doing business with money lenders, and signing promises to pay which he was not sure he would be able to keep. Finally, he was able to raise the eighteen thousand more that they needed.

When Mathilde took the necklace back to Madame Forestier, she said, coldly...

You should have brought it back sooner. I might have needed it.

Finally, focus on the question in **bold** and elicit some

Help with any vocabulary problems that come up.

EXTRA SUPPORT If there's time, you could get Sts to listen again with the script on p.124, so they can see exactly what they understood / didn't understand. Translate / Explain any new words or phrases.

c **3.22** Tell Sts they are now going to read and listen to

Give Sts time to read questions 1–4, and also get them to look at the **Glossary**.

Play Part 3 for Sts to read and listen at the same time. Get Sts to discuss the questions with a partner. Check answers

EXTRA SUPPORT Before Sts read **Part 3** of the story the first time, check whether you need to pre-teach any vocabulary.

- 1 They moved to a small attic with no servant. She had to do all the housework and shopping, and wear worn-out clothes.
- 2 He worked in the evening and at night.
- 3 They had paid everything back that they owed.
- 4 Mathilde now looked like an old woman.

3.22

See Part 3 in the Student Book on p.33

Finally, focus on the questions in **bold** and elicit some ideas.

Help with any other vocabulary problems that came up.

d 3.23 Tell Sts that they are now going to hear the end of the story. Focus on the task and the **Glossary**, and go through it with the class.

Now play **Part 4** once the whole way through.

Get Sts to discuss what they understood and then play the audio again as necessary.

Get some feedback.

Now focus on the questions in **bold** and elicit ideas.

EXTRA IDEA You may want to pause the audio before Madame Forestier's last line and get Sts to predict what they think she is going to say.

Suggested answer for the message of the story

The moral of the story is that you should be happy with what you have.

3.23

Part 4

N One Sunday, after a hard week's work, Mathilde decided to go for a walk in the Champs-Élysées. As she was walking, she saw a woman with a child. It was Madame Forestier, still young, still beautiful, still

Mathilde felt moved. Should she speak to her? Yes, certainly. And now that they had paid off the debt, she would tell her everything. Why

- M Good morning, Jeanne.
- N Madame Forestier did not recognize her. She hesitated.
- F But, madame, I don't know you. Are you not making a mistake?
- M No. I am Mathilde Loisel.
- N Her friend gave a crv.
- F Oh, my poor Mathilde, how changed you are.
- M Yes, I have had hard times since I last saw you, and many troubles, and all because of you.
- F Because of me? How can that be?
- M You remember that diamond necklace that you lent me, to go to the party at the Ministry?
- F Yes. I remember.
- M Well, I lost it.
- F That's not possible. You brought it back to me.
- M I brought you back another one just like it. And for the last ten years we have been paying for it. You will understand that it was not easy for us; we had no money...But it's paid for at last.
- N Madame Forestier stared at her.
- You say that you bought a diamond necklace to replace mine?
- M Yes. You did not even notice it, did you? They were exactly alike.
- Madame Forestier, much moved, took her by both hands.
- Oh, my poor Mathilde. But my diamonds were false; they were imitation. At most they were worth five hundred francs!

EXTRA SUPPORT You could give Sts some useful language to respond to a story, e.g., I was really surprised / disappointed, I didn't expect..., The ending was a real surprise, I thought it would end like that, etc.

EXTRA SUPPORT If you photocopy script 3.23 from here, Sts could read and listen to the whole story.

7 WRITING a short story

This writing stage focuses on using the narrative tenses practiced in **Lesson A** and also on using adjectives and adverbs to make a story more vivid. Tell Sts to go to Writing A short story on p.116.

a Focus on the task and give Sts time to read the story and answer the two questions. Tell them not to worry about the blanks.

Check answers.

He wrote an email which had a negative comment about his boss's wife in it and he accidentally sent it to his boss. He was fired.

EXTRA IDEA Ask Sts a few more questions about the story, e.g., What company did he work for? Why didn't he like his boss's wife? etc.

- **b** Focus on the instructions. Remind Sts to think about both the meaning and the position of the blank when they are choosing which word to complete it with.

 Check answers.
- 2 very 3 well 4 aggressive 5 frequently 6 new7 fond 8 quick 9 immediately 10 An hour later
- **c** Focus on the instructions. Remind Sts that in a story, they can either use reported speech or direct speech, i.e., dialogue, but that if they use dialogue, they must punctuate it properly.
 - Give Sts time to write out the sentence with the correct punctuation. Remind them to look at the dialogue in the story to help them.
 - Check answers either by getting a student to write the text with punctuation on the board, or writing it yourself.
- "I want to talk to you about an email you sent," Mr. Simpson said coldly.
- Highlight that quotation marks go outside any other punctuation, e.g., periods, commas, and question marks. Quotation marks should be double (").
- **d** Focus on the **Useful language: time expressions** box and give Sts time to complete the time expressions. Check answers.
- 1 At that moment 2 As soon as 3 Ten minutes later
- **4 One** morning in September **5** just **in** time
- **e** Go through the instructions. Then put Sts in pairs and give them time to choose which story to write and to discuss what the plot is going to be.
- **f** Focus on the plan and go through points 1–3 with the class. When looking at 1, make sure Sts do not think they have to write another story that is exactly 50 words.
- **g** If Sts wrote a 50-word story in class, it would probably be best to assign this longer one for homework.
- **h** Sts should check their short story for mistakes before handing it in.

Colloquial English Books

Lesson plan

In The Interview, the person interviewed is Marion Pomeranc, the manager of a non-profit organization in New York City called Learning Leaders and the author of three children's books.

In The Conversation, Sts watch three people discussing whether there are any books that they think everyone should read. Sts then discuss this question as well as a couple of other questions related to the topic, focusing on vague language (e.g., I mean, sort of, etc.) and phrases to refer to what someone else has said (e.g., as you were saying, etc.).

More materials

For teachers

Teacher Resource Center

Video Colloquial English 2&3 Quick Test 3 File 3 Test

For students

Workbook Colloquial English 2&3 Can you remember? 2&3

Online Practice Colloquial English 2&3 Check your progress

OPTIONAL LEAD-IN (BOOKS CLOSED) Write some characters from famous British and American children's books you think your Sts might have read, and see if, in pairs, they can name the book:

- 1 CHRISTOPHER ROBIN
- 2 CAPTAIN HOOK
- 3 HERMIONE
- 4 LYRA AND WILL
- 5 PETER, SUSAN, EDMUND, AND LUCY
- 6 LAURA INGALLS
- 1 Winnie-the-Pooh by A.A. Milne
- 2 Peter Pan by J.M. Barrie
- 3 the Harry Potter series by J.K. Rowling
- 4 His Dark Materials trilogy by Philip Pullman
- 5 The Lion, the Witch and the Wardrobe by C.S. Lewis
- 6 Little House on the Prairie by Laura Ingalls Wilder

1 THE INTERVIEW Part 1

a Books open. Focus on the biographical information about Marion Pomeranc. Either read it out loud or give Sts time to read it.

Do the question as a whole-class activity and find out if Sts have read any of the books.

The two parts of her career are connected because she's provides books for children to read through her job at Learning Leaders, and she provides books for children as an author.

b Focus on the task and go through the **Glossary** with Sts. Play the video (**Part 1**) once the whole way through for Sts to do the task.

Check answers.

EXTRA SUPPORT Before playing the video, go through the listening scripts and decide if you need to pre-teach / check any vocabulary to help Sts when they listen.

She mentions the two books because she read them as a child.

I = interviewer, M = Marion Pomeranc

Part 1

- M My name is Marion Pomeranc. I'm the manager of Literary Programs and a non-profit in New York City called Learning Leaders, and I also have written three children's books.
- What was your favorite book when you were a child?
- M My favorite book was If I Ran the Circus by Dr. Seuss. Um, it was the first book in my home that was for children. And it was just so exciting to have it, to hold it, to read it. And I still have it.
- What was it that you liked about Dr. Seuss?
- M What I love about Dr. Seuss is his use of language. The words, the made-up words, the way the words flow together and sound. It just brought me to a different place. And, uh, loved that.
- I Who read to you when you were a child, your mom or dad or both?
- M My parents didn't speak English when I was growing up. They were, they were English learners as I was growing up. And I kind of helped them with language. And I think I introduced books to the home, really. Um, they became readers down the road.
- I You have a son, right? Did you read to him?
- M I have one son. And as a child, books were very important to me. And I think became important to him because of that. We read together every night. We read books like *Stella Luna* and *Corduroy* when he was young. And, and continued to read together, mostly fiction.
- I How has writing for children changed over time, maybe in the last 50 years?
- M I think books have changed in that authors are more cognizant of writing about real children and real issues. I grew up with stories like Nancy Drew, who lived in this fictional America where everyone was, everyone was white, and everyone had a Mommy and a Daddy. And, and, um, now they write about more honest and, uh, true stories of, of what children's lives are really like.
- I And that's a good thing?
- M And that's a great thing.
- **c** Focus on the task and give Sts time to read sentences 1–5. Remind them that they have to correct the ones that are false.

Play the video again the whole way through for Sts to mark each statement T (true) or F (false).

Get Sts to compare with a partner, and then check answers.

EXTRA SUPPORT You could pause the video at the relevant places and, in pairs, get Sts to compare orally what they have understood, before marking the sentences *T* or *F*.

1 F (She loves his use of language.)

2

3 F (They read together every night.)

4 T

5 F (She likes that stories are now more true about what children's lives are really like.)

EXTRA SUPPORT If there's time, you could get Sts to watch again with subtitles, so they can see exactly what they understood / didn't understand. Translate / Explain any new words or phrases.

Part 2

a Focus on the task. Play the video (**Part 2**) once the whole way through for Sts to answer the questions.

Have students watch the video a second time. Get Sts to

compare with a partner, and then check answers as a whole-class activity.

- a) In order to get teenagers to read more, it's important to give them more control over what they read.
- **b)** For small children, it's important to start them reading when they are very young and to have books in the home and talk about them from a very early age.

Part 2

- I Do you have any thoughts about getting teenagers to read more?
- M I do. I think teenagers would read if they were given more control over what they can read. If the choices were their...own, and they weren't told what they had to read. If they were told they were allowed to put a book down and start something else. Um, and you can read anything. You can read the ads on the subway. You can read a magazine article. You can read the side of a cereal box. I mean, that's all reading. When the child finds something that they really want to read.
- I Are there good authors or books in pop culture now whose material has encouraged teenagers to read?
- M Well, I think the biggest inspiration that I...I would...I mean, I would like to say again to get back to the idea that it is the right book but I think there are lots of ways into reading, and one of the things that's very evident is that, um, good films, far from putting children off reading the book, often take children or teenagers to read the book. You take a book like *The Beach* all right, it wasn't a book that was written for children, but it was a, you know, it was a great teen novel. It was a sort of...almost a teen anthem novel and, um, a lot of teenagers read the book after they'd seen the film.
- I Going back to kids, what is the key to getting a very young person to start reading?
- M I think to get a child to start reading, the key is really to starting when they're young. Have books around your home. Have a library card. Um, share the books that you read with them. Talk about the books at, at, at dinner. Know what they're reading, and talk about their books. Take a trip to a publishing house. And, and see what goes into making a book. Meet an author, if you can do that. Go to, go to a bookstore and have someone, hear someone who's written a book talk about a book. I think you have to just get the excitement of books across. If you're excited about books, they'll get excited about books.
- I What kind of books do you think young people enjoy reading?
- M The kind of books that children like to read are books maybe with a little subversion in them. Books where maybe the adults are a little goofy, and the kids solve the problems. Children want to relate. They want to feel they have a little bit of power. I think young children feel that way, middle-schoolers feel that way. And

I think if you look carefully at books that kids really like, it's the one where, where youth dominates. And, uh, kind of rules the world a little bit.

b Focus on the check boxes and the **Glossary**. Now give Sts time, in pairs, to see if they can remember any of the answers before they watch again.

Play the video again the whole way through. Get Sts to compare with a partner, and then check answers.

EXTRA SUPPORT You could pause the video at appropriate places and, in pairs, get Sts to compare orally what they have understood.

Checked boxes for *Teenagers*: 1, 4, and 5 Checked boxes for *Children*: 1, 2, 4, and 5

EXTRA SUPPORT If there's time, you could get Sts to watch again with subtitles, so they can see exactly what they understood / didn't understand. Translate / Explain any new words or phrases.

Part 3

a Play the video (**Part 3**) once the whole way through for Sts to answer the question.

Focus on the task and give Sts time to read the question. You might want to check that Sts know what an *e-reader* is (= an electronic device for reading books, newspapers, or articles).

Check the answer.

Marion is positive about technology and the future of books.

Part 3

- I Do you prefer paper books or e-books, and why?
- M So I now prefer to read books on an e-reader, on my Kindle. I, I have tons of books in my house. And I haven't bought a book in three years. I only read on my Kindle. And, and love it. Because it's, to me it's more intimate than a book. I've chosen the type of print. And so it's just me and the word. And, and the fact that I can carry 100 books with me at all times is a thrill.
- Do you think e-readers are helpful for kids or teens who want to get into reading?
- M I think it would be wonderful for every child to have an e-reader. We're, we're a technological society. And we're used to pushing buttons, and getting things instantly. And I think it might be really helpful for children to, to have their own e-readers and, and start their own collection of books that way. And you can see every book you've read. And you can go back to it in two seconds. So why not?
- Do you think social media has decreased or increased people's literacy?
- M So I, I think social media has had a positive effect on children. I think they're exposed to many, many more things. They can go online and get information on just about anything. I, I'm not afraid of the changes that any kind of social media brings to kids. They have to read, they have to write. Maybe they'll read a few less books. But maybe they'll write some amazing things about their adventures online. I, I think it's great.
- I Do you think, despite all the technology, books will survive?
- M Yes. I think there's a great future for books. I think they'll be around for a long time. I think we all like to have our moments with a book. So sure.
- I Do you still read for pleasure, and if so, how much?
- M I read daily. I read on the subway. I read before I go to sleep. I read to relax. I'm usually reading three or four books at a time. Whatever pleases me, I go to. I'm always reading.

b Focus on the task and give Sts time to read questions 1–4. Play the video again the whole way through.

Get Sts to compare with a partner, and then check answers.

EXTRA SUPPORT You could pause the video at appropriate places and, in pairs, get Sts to compare orally what they have understood.

- 1 She can choose the type and it makes it more intimate. She can carry 100 books with her at all times.
- 2 She thinks it would be great for children to have an e-reader because they can get a book instantly and start their own collections of books.
- 3 Social media is positive for children because it exposes them to many things; gets them reading and writing about all kinds
- 4 Marion reads all the time, for pleasure, to relax, before she goes to sleep. She is often reading three to four books at once.

EXTRA SUPPORT If there's time, you could get Sts to watch again with subtitles, so they can see exactly what they understood / didn't understand. Translate / Explain any new words or phrases.

2 LOOKING AT LANGUAGE

This exercise focuses on a common feature of speech – giving yourself time to think. Focus on the Ways of giving yourself time to think box and go through it with the class. You could ask Sts if they do the same in their own language; in a monolingual class, if you know the Sts'L1, you could elicit examples of this.

Focus on the task and give Sts time to read extracts 1–5. Play the video, pausing after each extract to give Sts time to write.

Get Sts to compare with a partner, and then check answers.

EXTRA CHALLENGE Ask Sts if they can remember any of the missing words or phrases before they listen to the extracts.

1 What I love 2 The words 3 I mean 4 kind of 5 So I

EXTRA SUPPORT You could get Sts to read completed sentences 1–5 aloud, to give them practice using the ways of giving yourself time to think.

- What I love about Dr. Seuss is his use of language.
- 2 The words, the made-up words, the way the words flow together and sound.
- ...or you can read the side of a cereal box. I mean, that's all
- And I think if you'd look carefully at books that kids really like, it's the one where, where youth dominates. And, uh, kind of rules the world a little bit.
- 5 So I, I think social media has had a positive effect on children.

3 THE CONVERSATION

a Focus on the photo and tell Sts they are going to watch these three people discuss a question, which they will see on the screen. Focus on the task and make sure Sts understand what they have to do.

Play the video and pause after the question. Then play the video once the whole way through for Sts to answer the question.

Check answers.

EXTRA SUPPORT Before playing the video, go through the listening script and decide if you need to pre-teach / check any vocabulary to help Sts when they watch.

D recommends one book.

E recommends more than one book.

I doesn't recommend a specific book.

- I = interviewer, E = Emma, Id = Ida, D = David
- I Are there any books that you think everybody should read?
- E I think that's really tough because it depends a lot on the person, I think. But, I think the one thing I would say I think everybody should read is Harry Potter.

Id&D Hmm.

- E I think, from, like, all of my friends that are my age, we all kind of read it when we were young and it just becomes, like, everyone knows what you mean when you talk about your Hogwarts house, for example.
- Id Yeah.
- **E** And you just kind of lose yourself in this fantasy. The book that you read as a child, I still kind of re-read it every few years and a lot of people have said that it's helped them deal with, like, grief
- D Wowl
- ...things like that. So, I think it's actually quite powerful.
- ld I think also because, like you were saying, you, you, sort of grew up with it. So you grew up with the characters and, and they kind of become part of some larger literal, literary, literary, sorry, family.
- **Id** And everybody knows what everybody else is talking about.
- E Mmmhmm.
- D But then having said that, I've, I've never read it. I've never seen the films.
- E Now I'm shocked.
- D And then when people are talking about it in the office or, or when I'm out - I haven't got a clue what they're talking about. And I feel a little bit out of it and maybe, maybe I should read it.
- E Mmm, you should!
- D Mmm...er...
- Id I think only for, from a sort of social perspective. It's so huge and it's influenced so many people in every country - not just in the UK, or not just Western countries – but all over the world that I think it becomes, like you were saying, a common language of sorts. And also becomes a, almost like a social history in a way.
- E Yeah.
- Id It sort of becomes it's more than a book. It's a kind of a, a common experience.
- **D** I, I once read... The Diving Bell and the Butterfly, that was a good book. Very short book. And it was about a...
- Id I've never heard of it.
- ...a gentleman, he had a stroke and he only could communicate the book, er, through blinking an eye...
- E Oh, OK!
- D ...an eyelid.
- ld Oh right, OK.
- And, er, it was quite a moving thing to read, but also uplifting as well at the same time. I'd definitely recommend it.
- E Things like that are great because it's learning about other people's experiences...
- Yeah.
- E ... and kind of finding empathy or...

Id&D Yeah.

- **E** ...just experiencing 'Oh my goodness this has happened to
- D Yeah.
- E Um, so, I read a great book recently by Dolly Alderton just about her life and her growing up and things and just, it's kind of like a real celebration of, like, female friendship. And I just wanted to recommend it to all my friends.
- D What period was that set in then?
- It's, it's present day, so it's about her growing up. It's called, um, Everything I Know About Love.
- D Mmmhmm, mmmhmm.

- Id I think that what you said there about empathy and understanding other people's experiences, I think that is the key to any good book. And I think that is what makes books so important.
- E Mmm.
- Id Not only to expand people's imagination, and their minds, and, and practical knowledge, but the idea of empathy, particularly in the world we live in today, it's sort of...
- D Hmm...more so than ever...
- Id ...allowing that time to understand other people's experiences is, is vital. I think.
- **b** Focus on the task and the three book titles. Give Sts time to read the questions.

Play the video again for Sts to listen and answer the questions with a book.

Get Sts to compare with a partner, and then play again if necessary.

Check answers.

1 C 2 B 3 B 4 A 5 A 6 C 7 B 8 B 9 C

EXTRA SUPPORT If there's time, you could get Sts to watch again with subtitles, so they can see exactly what they understood / didn't understand. Translate / Explain any new words or phrases.

- **c** Either do the questions as a whole-class activity, or put Sts in pairs and then get some feedback. You could tell Sts what you think, too.
- **d** Focus on the task. Give Sts time to read the extracts. Play the video for Sts to listen and circle the option they hear.

Check answers.

1 like 2 kind of 3 things like that 4 sort of

Now put Sts in pairs and get them to decide if the other option is also possible.

Check answers.

1 no 2 yes 3 yes 4 yes

Highlight that:

- all the vague language here is very informal.
- Emma uses *like* before *all of my friends* as a filler. This informal usage of like is quite common these days, but more standard fillers are er and um.
- kind of and sort of are synonyms.
- stuff = similar to things, a word we use for a substance or group of things when we don't want to specify exactly what. It is only used in the singular.

EXTRA IDEA Dictate these sentences. Then get Sts to decide how they could use use the vague language from **d** and where they would put it.

- 1 I really enjoyed reading science fiction when I was younger.
- **2** *I grew up with the internet.*
- **3** I sometimes forget where I am when I'm reading.

Suggested answers

- 1 I really enjoyed reading (like) science fiction and stuff / things like that when I was younger.
- 2 I like / kind of / sort of grew up with the internet.
- 3 I mean / Like, I sometimes kind of forget where I am when I'm reading.

- E I think, from, like, all of my friends that are my age, we all kind of read it when we were young and it just becomes, like, everyone knows what you mean when you talk about your Hogwarts house, for example.
- Id Yeah.
- **E** And you just kind of lose yourself in this fantasy. The book that you read as a child. I still kind of re-read it every few years and a lot of people have said that it's helped them deal with, like, grief and...
- D Wow!
- **E** ...things like that. So, I think it's actually guite powerful.
- Id I think also because, like you were saying, you, you, sort of grew up with it.
- e Put Sts in small groups of three if possible. Focus on the questions, and check Sts understand what they mean. Then set a time limit for Sts to discuss them.
 - Monitor and help, and encourage them to use the different examples of vague language focused on in d where appropriate.
 - Get feedback from various groups. You could also tell the class what you think.

4A

Stormy weather

- **G** future perfect and future continuous
- V the environment, weather
- P vowel sounds

Lesson plan

The topic of this lesson is the environment and climate change. The first half of the lesson begins with a quiz to see if Sts are as environmentally friendly as they think. They then look at an infographic with predictions related to the environment. This leads into the grammar focus, which is on two tenses that will be new for most Sts: the future perfect and future continuous.

In the second half of the lesson, Sts expand their weather vocabulary. This is followed by a pronunciation focus on combinations of vowels that can be pronounced in different ways, e.g., ea and oo. Sts then read an article from a website called the Climate Stories Project, in which six people from different continents talk about how they are affected by climate change. Sts listen to an interview with a meteorologist, and finally they talk about their own experiences of climate change and extreme weather conditions.

More materials

For teachers

Photocopiables

Grammar future perfect and future continuous *p.168* Communicative In 20 years *p.198* (instructions *p.185*)

Vocabulary Weather *p.222* (instructions *p.215*)

For students

Workbook 4A

Online Practice 4A

OPTIONAL LEAD-IN – THE QUOTE

Write the quote at the top of *p.36* on the board and the name of the person who said it, or get Sts to open their books and read it.

Elicit / Explain what an *anthropologist* is (= a person who studies the human race, especially its origins, development, customs, and beliefs). You could tell Sts that Jane Goodall is also an animal rights activist and is known for her work with chimpanzees.

Ask Sts what they think Jane Goodall was saying in the quotation and whether they agree with her.

1 SPEAKING

a Focus on the task and elicit from the class what *environmentally friendly* means (= doing things that help the environment, e.g., recycling).

Now ask Sts if they can think of any synonyms, and elicit *eco-friendly* and *green*.

Finally, explain to Sts that on a scale of 1–10, 1 means *not* at all and 10 means very. Give them a few minutes to put their friends and family on the scale, and then the people in their town or city.

① Don't ask Sts to put themselves on the scale because they will be doing this later in the lesson.

Put Sts in pairs and get them to tell their partner their opinion on how environmentally friendly everyone is, and then get some feedback.

b Focus on the title of the questionnaire. Ask a few Sts how environmentally friendly they are and to give examples of what they do.

Point out the two sections of the questionnaire, **A** Your "values" and **B** Your "actions." Focus on the instructions in both sections, and make sure Sts understand what they have to do

Give Sts time to do the questionnaire individually and figure out their scores.

When they have finished, they should compare their answers and scores with a partner, giving examples and reasons.

EXTRA SUPPORT Before Sts do the questionnaire, focus on the *Your overall score* section, and quickly review the mathematical terms, i.e., *average*, *add up*, *divide*, and *subtract*.

c Tell Sts to go to **Communication Your score** on *p.108*. Give them time to read about their score and then compare the meaning of their score with their partner's. Get some feedback from various Sts. With a show of hands, find out how many Sts were really as environmentally friendly as they thought they were. Finally, help with any new vocabulary, and elicit or model the pronunciation.

Tell Sts to go back to the main lesson 4A.

2 GRAMMAR future perfect and future continuous

a Focus on the task and make sure Sts know what an infographic is (= information or data that is shown in a chart, diagram, etc., so that it is easy to understand).

Now focus on the question and the words in the list.

Either do the question as a whole-class activity, eliciting predictions from the class, or put Sts in pairs and then get some feedback.

EXTRAIDEA Write the categories on the board and get Sts to close their books before they make their predictions so that they can avoid reading the ones in **b**.

EXTRA SUPPORT Write Sts' predictions on the board to help with **b**.

- **b** Put Sts in pairs and tell them to read the infographic to see if their predictions are mentioned. Give them time to discuss each prediction and say how likely they think they are.
 - Elicit some opinions from the class.
- **c** Focus on the instructions. Sts should look at the highlighted verbs in the predictions and decide whether they refer to an action or situation that will be finished or still in progress in the future.
 - Get them to compare with a partner, and then check answers.

- **a** all the ones beginning with *will have*, e.g., *will have installed*, *will have stopped*, etc.
- **b** all the ones with *will be* + -*ing* form, e.g., *will be recycling, will be riding*, etc.

Elicit / Explain the basic difference between the future perfect and the future continuous:

- the future perfect + time expression = an action will be finished (at the latest) by that time
- the future continuous + time expression = an action will be in progress at that future time
 Highlight that by + time expression = that time at the latest.
- **d** Tell Sts to go to **Grammar Bank 4A** on *p.138*.

Grammar notes

Although Sts will probably have seen the future perfect and future continuous passively in reading, they are likely not yet part of their active knowledge.

If Sts have the same or similar tense in their L1, it will be worth drawing comparisons. If not, then you will need to make sure the concept is clear. Both tenses are projections into the future in the speaker's mind.

If we use **the future perfect** instead of the simple future, we are **emphasizing the certain completion of the action**. However, the difference between the two tenses is often quite small.

The future continuous, though often used for an action in progress at a future time, is also very commonly used as an alternative to *going to* or the present continuous to ask about future plans or arrangements, e.g., *Will you be going out this evening?*

Focus on the example sentences for **future perfect**: *will have* + **past participle** and play audio **3 4.1** for Sts to listen and repeat. Encourage them to copy the rhythm. Then go through the rules with the class.

Repeat for **future continuous:** *will be* + **verb** + **-ing ① 4.2**.

Focus on the exercises and get Sts to do them individually or in pairs.

If they do them individually, get them to compare with a partner. Check answers, getting Sts to read the full sentences. You could get two strong Sts to read out the conversation in **b**.

- 1 At 10:00 they'll / will be flying to Miami.
- 2 By the end of the year, I'll / will have saved \$2,400.
- 3 At 7:00 tomorrow, she'll / will be driving to work.
- 4 Don't call me at 2:30 because we'll / will be having a meeting.
- 5 By June, he'll / will have paid for his car.
- **6** By the end of May, they'll / will have finished their tests.
- 7 By the end of this week, she'll / will have written five chapters.
- **8** It's 7:00 and she'll / will be working out at the gym.

1 won't be lying 2 'll / will be working 3 will have disappeared 4 will have doubled 5 will have moved

- 6 will have grown 7 will have run out 8 will have invented
- 9 'll / will be getting

Tell Sts to go back to the main lesson 4A.

EXTRA SUPPORT If you think Sts need more practice, you may want to give them the **Grammar** photocopiable activity at this point.

e This is an oral practice activity. Focus on the *definitely*, *probably*, and *likely / unlikely* box and go through it with the class. Point out that the opposite of *likely* is *unlikely*, which is often used instead of *not likely*, e.g., *He's unlikely to come now. / He isn't likely to come now.* However, we <u>don't</u> use *improbably*. Instead, we say *probably not*, e.g., *He probably won't come now.*

Now focus on the first prediction, ask the class what they think, and elicit ideas.

Get Sts to continue in pairs.

Monitor and help Sts, correcting any mistakes with future forms.

Get some feedback.

EXTRA IDEA You could elicit some more personalized oral practice with the future by asking individual Sts:

What will you be doing a) in two hours? b) this time tomorrow?

When do you think you will have finished all your classes?, etc.

f Focus on the task and topics in the list. To help Sts, you could write on the board IN 20 YEARS, I THINK...

Give Sts time in their pairs to make at least one prediction for each topic (or more if they can).

Elicit some predictions for each topic. Ask the other Sts if they agree each time. If not, ask why not.

3 VOCABULARY weather

- **a** Focus on the photos and ask the two questions to the class.
- **b** Tell Sts to go to **Vocabulary Bank Weather** on p.156.

Vocabulary notes

What's the weather like?

- Highlight that with the weather, it's important to be sure whether the word you are using is an adjective or a noun.
- Compare *It's* windy (adj) with *There's a* strong wind (n).
- The difference between *chilly* and *cool* is a question of how pleasant / unpleasant it is; 50°F may be cool for one person and chilly for another. This may also vary depending on the part of the world where Sts are.
- Elicit / Explain the literal meaning of boiling (= 100°C/212°F).

Adjectives to describe weather

Point out that:

- despite having similar meanings, certain adjectives are only used with certain nouns, e.g., you can say strong winds, but <u>not</u> strong rain (you have to say heavy rain), and we say bright sunshine (<u>not</u> strong sunshine).
- *settled* is the opposite of *changeable*.

Focus on **1 What's the weather like?** and point out that the phrases in the top row of the chart refer to <u>not very</u> cold / hot / rainy / windy weather, and the phrases in the bottom row refer to <u>very</u> cold / hot / rainy / windy weather.

Get Sts to do **a** and **b** individually or in pairs.

10 4.3 Now do **c**. Play the audio for Sts to listen and check.

Check answers to **a** and **b**.

4.3

Weather

1 What's the weather like?

- 1 It's cool.
- 2 It's chilly.
- 3 It's freezing.
- 4 It's below zero.
- 5 It's mild.
- 6 It's warm.
- 7 It's boiling. It's scorching.
- 8 It's humid.
- 9 It's damp.
- 10 It's drizzling.
- 11 There are showers.
- 12 It's pouring.
- 13 There's a breeze.

When the weather's foggy or misty, or there's smog, it's difficult to

Mist isn't usually very thick and often occurs in the mountains or near a river, lake, or ocean.

Fog is thicker and can be found in towns and in the country. **Smog** is caused by pollution and usually occurs in big cities.

Now either use the audio to drill the pronunciation of the sentences, or model and drill them yourself. Give further practice of any words your Sts find difficult to pronounce.

EXTRA SUPPORT Tell Sts to look at the words in the list and try to remember what sort of weather they are associated with.

Focus on 2 Extreme weather and get Sts to do a individually or in pairs.

10 4.4 Now do **b**. Play the audio for Sts to listen and check.

Check answers.

4.4

2 Extreme weather

- 1 heatwave
- 2 drought
- 3 hail
- lightning
- 5 thunder
- 6 blizzard
- flood
- 8 hurricane
- 9 monsoon

Now either use the audio to drill the pronunciation of the words, or model and drill them yourself. Give further practice of any words your Sts find difficult to pronounce, e.g., drought, which is very irregular.

Do **Activation** and get Sts to cover the weather words on the left, look at definitions 1–9, and see if they can remember the weather words.

Focus on **3 Adjectives to describe weather** and get Sts to do a individually or in pairs.

10 4.5 Now do **b**. Play the audio for Sts to listen and check

Check answers.

2 heavy 3 thick 4 icy 5 clear 6 bright 7 changeable 8 sunny 9 settled

4.5

3 Adjectives to describe weather

In the western part of New York it will be very cold, with strong winds and heavy rain. There will also be thick fog in the hills and valleys, though it should clear by midday.

Driving will be dangerous because the roads will be icy. However, the Hudson Valley and the Tri-state area will have clear skies and it will be bright and sunny, though the temperature will still be low. Over the next few days the weather will be changeable, with some showers, but occasional sunny periods. It should become more settled over the weekend.

Do **Activation**. If your Sts are all from the same place, do the question as a whole-class activity. If your Sts live in different places with different seasons, put them in pairs to discuss the question, and then get some feedback.

EXTRA SUPPORT Tell Sts to look at the words in the list and try to remember what sort of weather they are associated with.

Tell Sts to go back to the main lesson 4A.

EXTRA SUPPORT If you think Sts need more practice, you may want to give them the **Vocabulary** photocopiable activity at this point.

4 PRONUNCIATION vowel sounds

Pronunciation notes

You may want to give Sts the following rules:

- The letters ow can be pronounced /au/ or /ou/, though they are more often/ou/ when they come at the end of a word.
- The letters *ea* are usually pronounced /i/ or sometimes /e/, e.g., head. They can occasionally be /eɪ/, as in break and great.
- The letter *i* between consonants is usually I, but sometimes /aɪ/, e.g., mild.
- The letters *oo* are usually pronounced $\frac{u}{\sigma}$ or $\frac{u}{\sigma}$, but they are occasionally $/\Lambda$, e.g., in *blood* and *flood*.
- ought is usually /ot/ drought is an exception.
- The letter *u* between consonants is usually $/\Lambda$, but can be $/\mathbf{u}$ /, e.g., music.
- The letters or are usually pronounced /or/, but /or/ after w.
- a Focus on the instructions and point out that the first one (owl) has been done for them. Encourage Sts to say the words out loud to help them to identify the sound of the pink letters in each word.
- **b 4.6** Play the audio for Sts to listen and check. Check answers.

2 phone 3 boot 4 up 5 egg 6 tree 7 horse 8 fish 9 bike 10 ear

4.6

See groups of words in the Student Book on p.38

Play the audio again, pausing after each group of words for Sts to listen and repeat.

EXTRA SUPPORT You may want to give Sts the rules in the **Pronunciation notes**.

EXTRA SUPPORT If these sounds are difficult for your Sts, it will help to show them the mouth position. You could model this yourself or use the Sound Bank videos on the *Teacher Resource Center*.

5 READING scanning for examples

a Focus on the task and either read the introduction as a class, or give Sts time individually to read it.

Ask the question to the class.

It's about sharing stories about how climate change has affected people in different parts of the world.

b Focus on the task and put Sts in pairs.

Give Sts time, individually, to read the six stories. Then they should discuss in their pairs where they think each person might be from. Encourage them to look at the names and photos, and to look for clues about the places where they live in the texts.

Check answers.

EXTRA SUPPORT Before Sts read the six stories the first time, check whether you need to pre-teach any vocabulary.

Diana Maciaga is from **Poland**. Umberto Crespo Palmarito is from **Cuba**. Nadine Lefort is from **Canada**. Harou Abass Hadiza is from **Niger**. Efleda Bautista is from the **Philippines**. Jordan Hamada is from **the US**.

- c Give Sts time to read the stories again, and this time find items 1–6 and say who mentions them and why.

 Get Sts to compare with a partner, and then check answers. If you have any Sts who speak Polish, you could ask them how to pronounce the word in 5. It is /pʃed'vioʃnie/.
- 1 Efleda They had one month's rainfall in one or two days and everywhere was flooded.
- 2 Umberto They used to say that September 21st was when the weather changed.
- 3 Jordan Los Angeles and Manhattan will eventually be underwater a scary thought.
- 4 Harou The river used to be deep and green and they used to swim in it, but now it's dusty and dirty.
- 5 Diana This means the period between winter and spring, which doesn't really exist any more.
- **6** Nadine Many beautiful properties and parks on the coasts will disappear because of erosion.

Help with any other new vocabulary. Elicit or model the pronunciation of any tricky words.

d Do this as a whole-class activity.

6 LISTENING understanding examples

- **a** Focus on the task and questions 1–7. Make sure Sts understand all the vocabulary, but <u>don't</u> explain what a *meteorologist* is because Sts need to answer that question in 1. You could elicit or model its pronunciation /mitiəralədʒɪst/.
 - Now put Sts in pairs and get them to predict what Matt Wallace is going to say for questions 1–6.
 Elicit some answers, but <u>don't</u> tell Sts if they are correct.
- **b ① 4.7** Play the audio once the whole way through for Sts to listen and check their predictions in **a**.

Check answers. Find out if any Sts got all six answers correct.

EXTRA SUPPORT Read through the script and decide if you need to pre-teach any new vocabulary before Sts listen.

EXTRA SUPPORT You could pause the audio after the meteorologist has answered each question, to give Sts time to write.

- 1 A meteorologist collects the data, and a TV weatherman presents the information on radio or TV.
- 2 Five to seven days
- 3 Not in detail, but they can give a general trend.
- 4 Thunderstorms
- 5 He doesn't think it has changed significantly there's a little more extreme weather and it's a little warmer.
- 6 Pessimistic

4.7

(script in the Student Book on pp.124–125)

H = host, M = Matt Wallace

- H And moving on to our next guest... We all know that one of the favorite topics of conversation here in the US is the weather, especially after this summer's scorching temperatures in the Southwest, along with the unusual below-average temperatures in the Northeast. Now we have with us in the studio meteorologist Matt Wallace, and earlier in the show we asked listeners to tweet us any questions they had about the weather, and now Matt going to answer some of them for us. Welcome to the show, Matt.
- M Thanks, Jennie.
- H So, the first question for you from our listeners is: What's the difference between a meteorologist and a TV weatherman?
- M Well, basically, a meteorologist collects all the data, whereas a TV weatherman, well, is given the information and presents it on the radio or on TV, or wherever. Keep in mind, a few TV weathermen are also trained meteorologists, but not many.
- **H** How far ahead can you accurately predict the weather?
- M I think, typically, we can forecast about five to seven days ahead on average. But some weather is more predictable than others. If there's high pressure, with not much changing, we could forecast, maybe, seven to ten days ahead. On other occasions, it can be very uncertain, we don't know even over just a few hours, so for example, if there's a lot of low cloud at airports, it will be very difficult for us to know when the cloud is going to clear enough for aircraft to take off or land.
- H Are long-term forecasts ever accurate?
- M In terms of forecasting as far ahead as next summer or winter, there's a very new system where we can see how what's happening in one part of the world might affect another weather system somewhere else, so, like, weather in the Arctic, the Gulf of Mexico, the Caribbean, and even the Pacific Ocean all make a difference to the weather in the US. So we can't get real detail that far ahead, but we can get a general trend.
- H What's your favorite kind of weather?
- M Thunderstorms, especially at night, because they're very exciting. You can see things like the lightning moving around inside the clouds, especially at night, when the lightning really

- highlights the shape of the clouds. You never quite know what weather might come out of a thunderstorm; it's a kind of "weather factory," really. It can generate large amounts of rain of tremendous intensity; it can bring very strong winds, large hail, snow sometimes...There's just incredible power and majesty in thunderstorms.
- H In what ways have you noticed that the weather has changed in the last ten years?
- M Well, in fact, over the last ten years, I don't think the weather has changed an awful lot. This year we've had an intense heatwave in Texas with over 30 days of 100-degree temperatures, while in Alaska typically one of the wettest places in the US there's been a drought, it's unusual, yes, these are quite extreme for the US, I suppose, but it's not unprecedented; both have happened before, and both will happen again. There's evidence to show that maybe extreme weather is happening a little bit more frequently; certainly globally, looking at the science, it tends to have gotten more extreme than it has been in the past, and it's obviously becoming a little warmer as well, so yeah, but I've not necessarily noticed it myself day to day.
- H Are you optimistic or pessimistic about climate change?
- M I'm fairly pessimistic about it. I think in the US, it will probably lead to more frequent, more extreme heatwaves in the South and in Southern California, potentially colder and longer winters in the Northeast, and some more extreme weather as well, more intense rainfall, and a greater risk of extreme flooding in the Midwest and in the Pacific Northwest.
- **H** Matt, thank you very much for coming and answering our questions.
- Focus on the task and give Sts time to read 1–5.
 Play the audio again, pausing if necessary to give Sts time to write the examples.

Get Sts to compare with a partner, and then play the audio again if necessary.

Check answers.

- 1 Low cloud at airports, knowing when it's going to clear
- 2 The weather in the Arctic, the Gulf of Mexico, the Caribbean, and the Pacific Ocean can affect weather in the US.
- **3** You can see lightning moving inside the clouds, showing the shape of the clouds.
- 4 An intense heatwave, a drought
- 5 More extreme heatwaves in the South and in Southern California, colder and longer winters in the Northeast, more rain and flooding in the Midwest and the Pacific Northwest

EXTRA SUPPORT If there's time, you could get Sts to listen again with the script on *pp.124–125*, so they can see exactly what they understood / didn't understand. Translate / Explain any new words or phrases.

d Do this as a whole-class activity.

Suggested answer

Yes because he's very enthusiastic, almost poetic, about his favorite kind of weather (thunderstorms).

7 SPEAKING

Focus on the **Modifiers with strong adjectives** box and go through it with the class. Remind Sts that *really* can be used with both normal adjectives, e.g., *It's really cold*, and strong adjectives, e.g., *It's really freezing*. Remind Sts too that we usually say these adjectives with extra stress and intonation.

Get Sts to focus on the questions, making sure they understand all the vocabulary, e.g., *mood*.

Put Sts in pairs and tell them to ask and answer all the questions in the first section, and then tell their partner about any information they can for the questions in *Have you*, or has anyone you know, ever been somewhere when...? Monitor and correct any misuse of modifiers.

Help with any general vocabulary problems that come up. When Sts have finished, get some feedback.

EXTRA SUPPORT Demonstrate first by telling Sts about an experience of your own.

4B A risky business

G zero and first conditionals, future time clauses

V expressions with take

P linked phrases

Lesson plan

The topic of this lesson is risk. In the first half, Sts listen to four people answering the question *Are you a risk-taker?* and they then interview each other to find out if they too are risk-takers. This is followed by the grammar focus on conditionals. Sts expand their knowledge of future time clauses and real conditionals, and see the variety of tenses that can be used apart from the simple present and simple future. In Pronunciation, Sts look at linked phrases, such as *and above all, as far as,* etc.

In the second half of the lesson, Sts read an article about the rise in popularity of extreme sports. This is followed by a vocabulary focus on common collocations with *take* (e.g., *take a risk*, *take seriously*). Then Sts go to the Writing Bank to focus on for and against essays. Finally, Sts watch a documentary about a young Irish surfer who talks about the risks and rewards of the sport.

More materials

For teachers

Photocopiables

Grammar zero and first conditionals, future time clauses *p.169*

Communicative Finish the sentences *p.199* (instructions *p.185*)

Teacher Resource Center

Video Riding the waves

For students

Workbook 4B

Online Practice 4B

OPTIONAL LEAD-IN – THE QUOTE

Write the quote at the top of *p.40* on the board and the name of the person who said it, or get Sts to open their books and read it.

You might want to tell Sts that Eleanor Roosevelt (1884–1962) also served as the First Lady of the United States during her husband President Franklin D. Roosevelt's four terms in office, making her the longest-serving First Lady of the United States.

Ask Sts why they think Eleanor Roosevelt said this and whether they agree with it.

1 LISTENING focusing on the main points

a Focus on the instructions and the list, making sure Sts know the meaning of all the items.

Give Sts time, individually, to score each item in the list from 1–5.

Now put Sts in small groups of three or four and get them to compare their scores.

Get some feedback by finding out if there were any strong disagreements on how risky some of the things are.

b ① 4.8 Focus on the task and make sure Sts understand what they have to do. Explain, if necessary, that ✓ / ✗ is for people who answer both *yes* and *no*.

Play the audio once the whole way through for Sts to listen and do the task.

Check answers.

EXTRA SUPPORT Read through the script and decide if you need to pre-teach any new vocabulary before Sts listen.

- 1 X, a sport
- 2 √, money
- 3 √/X, a job
- 4 X, a relationship

4.8

(script in the Student Book on p.125)

I = interviewer, H = Holly, N = Natalie, T = Tom, J = Jeanie

- 1 Holly
- I Are you a risk-taker?
- H Generally, definitely not, and I think that started early in life when I was little. I hated getting hurt, so I thought, If I don't take any risks, I won't get hurt, and so I think even to this day I'm not really a risk-taker.
- Can you give me an example of a risk you have taken?
- H Well, as I said, I don't usually take risks, for example, I hate flying. I only fly if there's no alternative, and I drive safely, carefully, because I don't want to put myself or my family in any danger. But once, someone persuaded me to try scuba-diving. I was very worried in the beginning, until I knew what I was doing. My mom was absolutely horrified that I was going to try it, so maybe it's a personality thing. In my family, my children are the same way, but anyway, in the end I was pretty happy I tried scuba-diving; it's one of the best things I've ever done! That's so interesting, isn't it? So even for me, I can see that sometimes taking a risk has a positive outcome.
- 2 Natalie
- I Are you a risk-taker?
- N I'd say that, on the whole, that I am, yes.
- Can you give me an example of a risk you've taken?
- N Well, something I do a lot is buy things on eBay. And there, you're buying something you, you've never seen. You're relying on what the seller says about it, but you're going to calculate the risk based on their description, and how much you're paying, so if it only costs \$10.00, it's not a great risk, however, if it's an expensive item, you might lose some money. But I guess that's something that most people take a risk on now.
- 3 Tom
- I Are you a risk-taker?
- T I am in some ways I mean, I've done some things that were physically dangerous but when it comes to things like money, then I think I'm much more conservative.
- I Can you give me an example of a risk you've taken?
- Well, when I finished college, my mom and dad just wanted me to apply for a normal kind of job, like, working for a company, but I decided that I wanted a little more fun while I was that age, so I decided to spend some time working as a restaurant manager, and I worked at lots of different food and drinks festivals all over the world. I knew it would affect my résumé because employers are always asking you questions about why you chose to do that, how was that useful to you, and just saying it seemed like a fun idea isn't a very good answer. After two or three years, I realized that it was going to be pretty hard for me to keep on doing the job past the age of about 30. But now I'm glad I did it, and actually maybe it gave me what they call soft skills, like being flexible and dealing with people, which are really useful in my job now I

work in sales in a computer software company - so yeah, I think the risk was worth it in the end.

- 4 Jeanie
- Are you a risk-taker?
- Um, not really, no, I don't think I am. Though once I took a really
- I What was it?
- J When I graduated from college, I went right into a really well-paid job, um, and after about two years, I was doing really well and enjoying it a lot. And then, through some friends, I met this guy, Marco, and we fell in love immediately. I know people think love at first sight doesn't really happen, but it did. Anyway, um, he was - is - a scientist, a marine biologist, um, and, um, after we'd been going out for maybe two months or so, he was offered a job working in Australia, and he said, "Come with me." I did think about it for a little bit, but not much, and I left my well-paid job to follow a man I'd known less than three months to the other side of the world. My parents were horrified. I was horrified myself, actually. But I married him, and we are still together. So it was definitely worth it, but on the other hand, um, I haven't really had a career as such, and if I hadn't gone with him then, maybe I would have had a different kind of life. Who knows?
- **c** Tell Sts they are going to listen to the audio again, and this time they must decide who 1–8 is about. Give them time to read the questions and see if they can remember any of the answers.

Play the audio again, pausing after each speaker. If necessary, play again, and then check answers.

1 H 2 N 3 J 4 H 5 N 6 T 7 J 8 T

EXTRA SUPPORT If there's time, you could get Sts to listen again with the script on p.125, so they can see exactly what they understood / didn't understand. Translate / Explain any new words or phrases.

- **d** Do this as a whole-class activity.
- Don't ask Sts who they identify with most because they will be seeing whether they are risk-takers in the next activity.

2 SPEAKING

- **a** Focus on the task and instructions, making sure Sts understand what they have to do.
 - Put Sts in pairs, **A** and **B**, and get them to interview each other. Stress that Sts should explain their answers and not just say Yes or No.
 - Monitor and help while Sts are talking.
- **b** When Sts have finished, get them to look at all the circles they have written an R in and decide in which areas of life their partner is a risk-taker.
 - Sts share their results and discuss whether or not they agree with the conclusions.
 - Finally, they should decide which of them is the bigger
 - Get some feedback and help with any general vocabulary problems that arose.
- **3 GRAMMAR** zero and first conditionals, future time clauses
- **a** Focus on the sentence halves and give Sts time to match them. Check answers.

1 B 2 D 3 C 4 G 5 F 6 E 7 H 8 A

- **b** Give Sts time, in pairs, to answer the questions. Check answers.
- 1 Any present form, e.g., simple present, present continuous, present perfect
- 2 Any future form, e.g., will, going to, present continuous with future meaning (H), future perfect, future continuous, or an imperative (D)

EXTRA SUPPORT Do **b** and **c** as a whole class.

- **c** Focus on the task and questions. Give Sts time to do the task. Check answers
- 1 a 2 b
- d Tell Sts to go to **Grammar Bank 4B** on p.139.

Grammar notes

Zero conditional

This kind of conditional has not previously been focused on, but Sts are likely to have seen it. Emphasize here that a zero conditional is used to generalize or give facts, e.g., If you heat water, it boils.

Although zero conditionals are usually based on present tenses, they can also be used in the past, e.g., If people didn't have money, they didn't eat.

First conditional

Up to now, Sts have probably been given a simplified version of the first conditional (i.e., that we always use simple present in the if-clause, and the future with will in the main clause). In this lesson, they learn that a much wider variety of forms is possible (including in the main clause the two new tenses they have just studied in 4A the future perfect and continuous).

Remind Sts that although a present tense is used after if, the meaning here is future.

Future time clauses

Perhaps the most important point to emphasize is that a future tense can never be used after if or after when, as soon as, until, unless, before, after, and in case.

Typical mistakes are:

- I'll be ready as soon as I'll have had a shower. I'll have dinner as soon as I'll get home.
- We'll probably be watching the cup final when you'll arrive.

This expression may be new to Sts. Be careful that they do not confuse it with in case of, which is sometimes seen in notices, e.g., In case of fire, break glass.

You may want to point out that *in case* can also be used in the past tense, e.g., I took a jacket in case it got cold later. Also point out that unlike the other expressions, in case cannot be used at the beginning of a sentence.

Focus on the example sentences for **zero conditional** and play audio **4.9** for Sts to listen and repeat. Encourage them to copy the rhythm. Then go through the rules with the class.

Repeat for first conditional **4.10** and future time clauses **(1)** 4.11.

Focus on the exercises and get Sts to do them individually or in pairs.

If they do them individually, get them to compare with a partner.

Check answers, getting Sts to read the full sentences.

a aren't feeling
b always gets
c aren't get
d aren't wearing

- 1 I'm going to pack my suitcase **before** I go to bed.
- 2 Take your phone with you in case you get lost.
- 3 I'll be leaving work early tomorrow unless there's a lastminute crisis.
- 4 Let's meet when I'm in Toronto next week.
- 5 There's a crisis! Please call me as soon as you possibly can.
- 6 If I'm late tomorrow, start the meeting without me.
- 7 Mei Ting will have packed some sandwiches **in case** we get hungry.
- 8 Dan will be playing soccer in the park **until** it gets dark.
- **9** Then, **after** we've eaten, we could go for a walk.
- 10 Don't call 911 unless it's a real emergency.

Tell Sts to go back to the main lesson 4B.

EXTRA SUPPORT If you think Sts need more practice, you may want to give them the **Grammar** photocopiable activity at this point.

e Focus on the sentence stems and get Sts to complete them in pairs. Elicit ideas for sentence 1 from the whole class to demonstrate the activity.

Get feedback. You could write the phrases on the board and get the class to vote for the best tips.

Suggested answers

- 1 ...you're sure it's in good condition.
- 2 ...you're afraid of needles.
- 3 ...someone has an accident.
- 4 ...they are at least 14 years old.
- 5 ...you have a problem when you're on vacation.
- 6 ...destroy the old one immediately.
- 7 ...you've told someone where you're going.
- 8 ...you'll need to learn the language.

4 PRONUNCIATION linked phrases

Pronunciation notes

The way words are linked in English can often cause problems in understanding when Sts hear several words run together so that they sound like one word, e.g., Sts sometimes hear *festival* when someone is saying *first of all*. Here, Sts get more practice in deciphering linked phrases. They should know the two main rules for linking that are reviewed here, i.e., a) a word ending in a consonant sound followed by a word beginning with a vowel, e.g., *some eggs*, or b) a word ending in a consonant sound followed by a word that begins with the same sound, e.g., *some money*.

Sts may need reminding that with the second rule, /s/ and /z/ are considered the same sound, and /t/ and /d/. So for example, the words *is singing* are linked, and the words *wanted to* are linked.

a **4.12** Focus on the task.

First, play the audio the whole way through for Sts to listen and complete the sentence.

Check the answer.

as soon as

Now give Sts time, individually or in pairs, to answer the question.

Check the answer.

- a) As and soon are linked because as finishes with the /z/ sound and soon starts with the very similar sound /s/.
- **b)** Soon and as are linked because soon ends with a consonant sound (/n/) and as begins with a vowel sound (/æ/).

4.12

I'll call you as soon as the mail's been delivered.

EXTRA CHALLENGE Get Sts to complete the task before playing the audio.

b ① 4.13 Focus on the task and give Sts time to quickly read 1–8. Tell Sts that each fill-in-the-blank phrase is three words and contractions count as one word.

Play the audio, pausing after each sentence to give Sts time to fill in the blanks.

Check answers.

- 1 unless it's an 2 far as I'm 3 and above all
- 4 such an amazing 5 short time ago 6 worth it in
- 7 First of all 8 In an ideal

4.13

- Don't call me unless it's an emergency.
- 2 As far as I'm concerned, you have to be crazy to want to do an extreme sport.
- 3 Be careful with your wallet, and above all, don't use your phone on the street.
- 4 It was such an amazing experience that I've never forgotten it.
- 5 I dyed my hair blue a short time ago, and I hated it!
- 6 I was scared at first, but it was worth it in the end.
- 7 First of all, let's try to find a cheap hotel.
- 8 In an ideal world, everyone would earn a salary.
- **c** Focus on the task and then put Sts in pairs. Give Sts time to practice saying all the highlighted phrases, linking the words.

EXTRA SUPPORT You could use the audio or model and drill the phrases to help Sts before giving them time to practice in pairs.

Then tell Sts to make as many sentences as possible about themselves, using the highlighted phrases.

EXTRA SUPPORT Give Sts time to write some sentences before they tell their partner.

Get some Sts to tell the class their sentences.

5 READING summarizing an argument

a Focus on the task and then give Sts a few minutes to label the photos with the sports in the list and to think of other extreme sports. If Sts don't know what an extreme sport is, get them to guess by looking at the photos (= a sport that is extremely exciting to do and often dangerous).

Check answers and elicit some other extreme sports onto the board. Elicit or model pronunciation.

- 1 wingsuit flying 2 bungee jumping 3 skydiving
- 4 paragliding

b Focus on the title of the article, Why are deadly extreme sports more popular than ever?, and make sure Sts understand it.

Now focus on reasons 1–6, and make sure Sts know the phrasal verb to take something up (= to learn or start to do something, especially for pleasure). You might also want to point out that live in 5 is the adjective /laɪv/. Point out the **Glossary** and go through it with the class.

Give Sts time to read the article and check the three reasons they find.

Check answers.

EXTRA SUPPORT Before Sts read the article the first time, check whether you need to pre-teach any vocabulary.

Sts should check the following: 2, 4, and 5.

c Focus on the task and make sure Sts understand what they have to do.

Give Sts time to first figure out whether 1–7 need a name or number, and then to read the article to fill in the hlanks

EXTRA SUPPORT Before Sts read the article, looking for the missing information, elicit what kind of information is missing. Then give Sts time to find the information in the article.

1 a number 2 a number 3 two names 4 a number 5 a number 6 a name 7 a name

Check answers.

- 1 110 mph 2 33 3 Dean Potter, Graham Hunt 4 59,679 **5** 36% **6** Jess Cox **7** Steph Davis
- **d** Do this as a whole-class activity, or put Sts in pairs and then get some feedback.

He means that people need to learn to do them better, e.g., more elegantly, rather than more dangerously.

Again, either elicit Sts' opinions as a whole-class activity, or put Sts in pairs and then get some feedback.

Help with any other new vocabulary. Elicit or model the pronunciation of any difficult words.

EXTRA SUPPORT Look at the writer's quote as a class and figure out the meaning. Then put Sts in pairs and get them to tell each other whether they agree with the quote or not. Finally, elicit some opinions.

e Put Sts in pairs to answer the questions. Get some feedback. If you have ever done an extreme sport, you could tell the class about it.

6 VOCABULARY expressions with *take*

a **① 4.14** Focus on the task and give Sts time to read the six questions. Tell them they are going to hear Sophie Rees speaking – they will not hear the questions she is answering, but there will be a small space between her answers.

Play the audio once the whole way through for Sts to listen and match the questions to Sophie's answers. Check answers.

EXTRA SUPPORT Read through the script and decide if you need to pre-teach any new vocabulary before Sts listen.

- 1 D What's the first extreme sport you did? When was it?
- **2 C** What other extreme sports have you done?
- **3 E** Why do you enjoy extreme sports?
- **4** A Are you ever afraid that you might get injured or killed?
- **5 F** Why do you think extreme sports are becoming more popular?
- **6 B** Do you think extreme sports are more popular with men than with women?

4.14

(script in the Student Book on p.125)

Skiing was the first extreme sport that I did. I started when I was six and I haven't really stopped since. I take after my dad – we're both sports-crazy. He got me into skiing so he could take me on winter vacations.

I've done a lot of extreme sports in the mountains, such as mountain biking, and rock climbing, and ice-walking across glaciers. I've also done white-water rafting recently. It's very hard work, but really worth the energy.

I think it's because I love taking risks; I love the adrenaline rush.

I don't really think about getting injured or killed. I've never had a bad accident, but I've had some scary moments, where I knew if I made a mistake, I could get seriously hurt. But I've never really thought there was a chance I could die.

I think more and more people are taking part in extreme sports because they're becoming more accessible, and there's much more exposure than before on TV and on social media. Like I said before, it's the adrenaline rush that people really enjoy – you can't always get that in your everyday life.

A few years ago, I would have said men were much more associated with extreme sports. However, I think it's becoming a bit more equal between men and women. Extreme sportswomen are really appreciated because they're going against the gender stereotype, but men do still seem to dominate, maybe because they were more involved when the sports were first recognized.

b Focus on the task and give Sts time to see if they can remember any of the information.

Play the audio again, pausing after each of Sophie's responses to give Sts time to write.

Get Sts to compare with a partner, and then play again if necessary.

Check answers.

- 1 Skiing; when I was six
- 2 Mountain biking, rock climbing, ice-walking, white-water
- 3 I love taking risks; I love the adrenaline rush.
- 4 I don't really think about getting injured or killed.
- **5** Because they're becoming more accessible, and there's much more exposure than before on TV and on social media. It's the adrenaline rush that people really enjoy.
- 6 I think it's becoming a bit more equal between men and women, but men still dominate.
- **c** Focus on the three extracts from the interview and give Sts time to see if they can remember any of the missing words.

Check answers.

1 after 2 risks 3 part

Elicit the meaning of each phrasal verb or idiom.

- 1 take after someone = to look or behave like an older member of your family, especially your mother or father
- 2 take risks = to do something even though you know that something bad could happen as a result
- **3 take part in** = to be involved in something

EXTRA SUPPORT If there's time, you could get Sts to listen again with the script on *p.125*, so they can see exactly what they understood / didn't understand. Translate / Explain any new words or phrases.

 d Focus on the task and point out the two sections, Expressions with "take" and Phrasal verbs with "take".
 Put Sts in pairs and give them time to figure out the meaning of the highlighted words by looking at the context.

Check answers, either explaining in English, translating into Sts'L1, or getting Sts to check in their dictionaries.

Vocabulary notes

You may want to explain that *take advantage of* can also mean to make use of someone/something in a way that is unfair or dishonest, e.g., *He took advantage of my generosity and asked for much more than I had intended to give him.*

- 1 take care of = care for someone / something / yourself
- 2 take advantage of = make use of something well; to make use of an opportunity
- **3 take place** = happen, especially after previously being arranged or planned
- 4 take your time = use as much time as you need without hurrying
- 5 **take into account** = consider particular facts, circumstances, etc. when making a decision about something
- **6 take part in** = participate in
- 7 take pity on = show compassion, feel sorry for
- 8 take off = remove; leave the ground and begin to fly
- 9 take up = learn or start to do something, especially for pleasure
- **10** take to = start liking someone
- **11 take on** = to employ or hire someone
- **12 take out** = go to a restaurant, theater, club, etc. with someone you have invited; remove

EXTRA SUPPORT Give Sts a few minutes to read the sentences again and check their answers. Then put Sts in pairs, **A** and **B**. Sts **A** (book open) read a sentence to Sts **B** (book closed), using *beep* to represent the blanks, e.g.:

A My neighbor beep beep beep my son while I'm at work.

B takes care of

Then they switch roles.

e Put Sts in pairs, **A** and **B**, preferably face-to-face. Tell them to go to **Communication I'll take a question**, **A** on *p.108*, **B** on *p.114*.

Go through the instructions carefully.

Give Sts time to complete the phrasal verbs or expressions in 1–5.

Check answers by only eliciting the missing words, <u>not</u> the whole question.

Sts A

1 after 2 care of 3 advantage of 4 place 5 notice

1 your time 2 up, up 3 into account 4 part in 5 out

Before giving Sts time to ask and answer their questions in their pairs, get them to focus on the **Giving examples** box.

In their pairs, Sts now ask and answer their questions. Finally, when Sts have finished, help with any new vocabulary, and elicit or model the pronunciation. Tell Sts to go back to the main lesson **4B**.

7 WRITING for and against

Tell Sts to go to **Writing For and against** on *p.117*.

a Focus on the task. Give Sts time to read the blog post and answer the question. Tell them not to worry about the blanks.

Elicit opinions.

b Tell Sts to read the blog post again and to fill in blanks 2–10 with the linking expressions from the list. Point out that two of the expressions are interchangeable (can be switched around).

Get Sts to compare with a partner, and then check answers.

2 for example
3 Another advantage
4 Furthermore / In addition
5 On the other hand
6 Although
7 for example
8 Because of
9 Furthermore / In addition
10 To sum up

c Focus on the **Useful language: linking expressions** box and get Sts to complete the chart with the linking expressions from **b**.

Check answers.

To list advantages / disadvantages: another advantage To add more points to the same topic: furthermore, in addition

To introduce an example: for example

To make contrasting points: on the other hand, although **To give a reason:** because of

To introduce the conclusion: to sum up

- **d** Focus on the task and give Sts time to choose which topic they want to write about in their post.
- **e** Focus on the task and go through points 1–3 with the class.
- **f** Focus on the instructions, making sure Sts know what *colloquial expressions* means.

Then either get Sts to write their blog post in class (set a time limit of, e.g., 20 minutes) or get them to write it at home for homework.

g Sts should check their post for mistakes before handing it in.

Tell Sts to go back to the main lesson 4B.

8 VIDEO LISTENING

a Focus on the task and go through the **Glossary** with the class.

Play the video once the whole way through for Sts to watch and answer the question.

EXTRA SUPPORT Read through the script and decide if you need to pre-teach any new vocabulary before Sts watch the video.

Check the answer.

Surfing helped her to relax and get her mind off her problems.

Riding the waves

N = narrator, G = Grace

- N Tramore is a small town on the south coast of Ireland. Its long and unspoilt stretch of coastline makes it very popular with tourists, and the ocean plays an important role in life here. Just ask local resident Grace Doyle. Grace is a qualified math teacher, but she decided to take a career break to pursue her lifelong love of surfing.
- **G** So, I started surfing at maybe eleven or twelve years old. But I always used to be in the ocean and playing on a bodyboard and I used to always know what surfing was and wanted to do it. My oldest brother got a surfboard lesson for his twenty-first birthday. And that eventually just got passed down to me as I grew up because my other brother started doing it. And then I wanted to do it naturally.
- N Each day Grace checks the weather conditions online. If the waves are good, she packs her boards, and drives to one of her favorite spots. Luckily, the Irish coastline offers plenty of places to surf due to $its\ position\ in\ the\ Atlantic\ Ocean,\ attracting\ surfers\ from\ all\ over\ the$ world. Surfing as a sport is growing rapidly in Ireland, and reflects a global trend. Grace's success in competitive surfing has led to several sponsorship deals, allowing her to chase waves all over the world.
- I've been to a lot of places around the world Central America, Indonesia, Europe. The best wave I've ever surfed is probably in Indonesia. So, the water's warm, the waves are crystal clear and super clean. Part of it is because they're bigger so I enjoy the
- N Today, there are an estimated thirty-five million surfers around the world and the industry has annual revenues of around one hundred billion dollars. How does Grace account for this growth in popularity?
- G There's a lot of media coverage lately, a lot more than there used to be. So you've got like Facebook, and Instagram and YouTube and everything is just being put out there now, whereas years ago it would be quite hard, you'd have to wait for the magazines to come out to see the footage. People are seeing how healthy surfing is as a lifestyle. So if you surf, you're out with nature, you're exercising, you're having fun, you're getting everything in one go. So I think people are drawn to that because it's something healthy and fun at the same time.
- N But surfing can be dangerous too.
- I guess the scariest thing that's happened to me as a surfer is being held down for quite a long time under the water. So you might fall off a wave and it's quite a big wave. So it just holds you down for quite a long time. Once it happened to me in Indonesia, and I just thought that maybe it was the end, but then you always just come up. I've learned to relax. So when it happens, you know it's going to be a long hold down. So you just have to rely on holding your breath and relax because if you panic, then you're going to run out of breath faster.
- N Does Grace enjoy the element of danger?
- G To a point, like, it's part of the adrenaline rush. So I would enjoy the element of danger in the sense of, like, I'm out in big waves and I know if I wipe out there's a high risk, I'm going to get injured. But there's also a high risk I'm going to get the best wave of my life. So I, I like that adrenaline rush.
- N And Grace knows that this can go too far.
- I have seen people that are out in waves that they shouldn't be out in. And you can see before it even happens, that stuff is going to happen to them. It's a fine line in that sense that they're putting everything and everything around them at risk, like, in terms of losing them, if they die. Because that's...at that level of big wave surfing, if you wipe out, like, in those kind of waves it's like, are you going to die or not? It's not like, are you going to hurt yourself? It's more like, are you going to come up?
- As with all extreme sports, this element of danger is part of the attraction and it can be extremely addictive. Does Grace consider herself an adrenaline junkie?

- G Yeah, definitely because when you're addicted to surfing, you're addicted to that adrenaline rush. It's just something you want to keep going back for more and more of. So you have a really, really good surf and you think you're satisfied for like a week. But no, the next day, you're like, 'I want to do the same again.' It's definitely something that you're drawn to time and time again. And I don't think it's just the adrenaline. It's being out in nature and water. Like several times surfing has gotten me over difficult times in my life. So I lost my dad when I was sixteen. And surfing is what got me through that, surfing with my friends and people around here. There's something about being in nature that sort of relaxes you and just gets your mind off everything else.
- Grace has managed to organize her life around surfing. For her, and many others like her, it isn't just an extreme sport, it's a way of life.
- **b** Focus on the task and give Sts time to read 1-10. Play the video again, pausing if necessary for Sts to fill in the blanks.

EXTRA CHALLENGE First, put Sts in pairs and tell them to try to remember any of the answers. Then play the video again.

Check answers.

- 1 Ireland
- 2 math teacher
- 3 older brother
- 4 Indonesia, Europe
- 5 hundred, dollars
- 6 so popular
- 7 healthy, fun
- 8 breath, relax
- 9 hest wave
- 10 hurt, die

EXTRA SUPPORT You could get Sts to watch the video again with subtitles, so they can see exactly what they understood / didn't understand. Translate / Explain any new words or

c Focus on the questions and make sure Sts know the meaning of an *adrenaline rush* (= an increase in the substance produced in the body when you are excited, afraid, or angry. It makes the heart beat faster and increases your energy and ability to move quickly). Do this as a whole-class activity, or put Sts in pairs and then get some feedback. You could also tell Sts what you think and what you do that is both healthy and fun.

Review and Check

For instructions on how to use these pages, see p.41.

More materials

For teachers

Teacher Resource Center

Video Can you understand these people? 3&4 Quick Test 4 File 4 Test

For students

Online Practice Check your progress

GRAMMAR

```
      a
      1
      a
      2
      c
      3
      a
      4
      a
      5
      c
      6
      c
      7
      a
      8
      c
      9
      b
      10
      b

      b
      1
      'II / will be lying
      2
      will, have started
      3
      has landed / lands
      4
      drink
      5
      graduate / 've graduated'
```

VOCABULARY

```
a
1 gate 2 baggage claim 3 aisle 4 turbulence 5 jet lag
b
1 trip 2 lately 3 even 4 hard 5 especially
c
1 blew 2 dropped 3 poured 4 got 5 took
d
1 blizzard (the others only relate to wind)
2 chilly (the others relate to hot temperatures)
3 damp (the others are nouns)
4 bright (the others relate to cold temperatures)
5 drought (the others relate to storms)
e
1 in 2 off 3 up 4 after 5 place
```

PRONUNCIATION

```
a
1 hardly/dr/ 2 changeable/ə/ 3 lounge/au/
4 humid/u:/ 5 aisle/aɪ/
b
1 eventually 2 gradually 3 especially 4 passenger
5 hurricane
```

CAN YOU understand this text?

```
a Mount Misti
b 1 N 2 T 3 N 4 M 5 T 6 M
```

CAN YOU understand these people?

1 b 2 b 3 a 4 c

4.15

1

I = interviewer, C = Claudia

- I Have you ever flown long-haul?
- C I have flown long-haul.
- I Where did you go?
- C I have gone from New York to London. I've gone from New York to Shanghai. I've flown, and I fly frequently to Frankfurt from New York. That's long-haul.
- I How was the flight to Shanghai?
- C Uh that flight was very long. Um I flew over night. Uh lots of entertainment. Many uh many games. And many [clears throat] uh and um many movies. Lots of food.

2

I = interviewer, R = Rafael

- I What kind of things to you enjoy reading?
- R I like to read. I'm a slow reader, but I love reading, so I like to read, um, besides everything about everything, everybody, every subject. I like biographies, and, uh, and I like, uh, true testimonies, and, uh, it varies, I like poetry a lot, and very occasional fiction, which I know is a challenge to write well.
- I Do you prefer reading in print or online?
- R I still prefer to read in print, but online saves time.

3

I = interviewer, D = Diarmuid

- Have you ever experienced extreme weather?
- D I lived in Japan and every year, uh, Japan has a typhoon season. Um, and it was quite soon into my stay there that we had several typhoons, one after the other. Um, and it was quite extreme.
- I What happened?
- D Um, uh, we had, we were all told to stay indoors. Um, they were very used to it, so they had drills. Um, and it did cause some damage in the town, I think like broken roofs and things like that. Um, but they did deal with it very well.

4

I = interviewer, J = Julia

- I Have you ever done a dangerous sport?
- J Uh, yeah, I guess waterskiing is the most dangerous sport I've done.
- I Did you enjoy it?
- J I did, but mostly because I just didn't realize that you can die from it. So I went really, I went really, really quickly and was like, this is great. And then afterwards my sister told me about a relative of ours who like, broke their leg from waterskiing. So...but it's fine, yeah.

I'm a survivor

- **G** unreal conditionals
- **V** feelings
- P word stress in three- or four-syllable adjectives

Lesson plan

The topic of this lesson is survival. In the first half, Sts talk about how they think they would react in an emergency situation and they read about a reality TV show in which groups of participants have to survive on a remote uninhabited island. Sts then listen to an interview with one of the participants talking about the best and worst experiences on the island. The vocabulary focus is on feelings, e.g., devastated, stunned, etc., and Pronunciation looks at word stress in three- or four-syllable adjectives.

The second half of the lesson is based on the true story, later made into a documentary for Discovery TV, of three young backpackers and their guide who got lost in the Amazon jungle. Sts read and listen to the story. The grammar focus is on unreal conditionals, i.e., second and third conditionals. Sts should have seen both these structures before, but will still need practice in using them, especially third conditionals. Finally, Sts go to the Writing Bank and focus on writing a blog post.

More materials

For teachers

Photocopiables

Grammar unreal conditionals p.170 Communicative Would you survive? p.200 (instructions p.186) Vocabulary Feelings p.223 (instructions p.215)

For students

Workbook 5A

Online Practice 5A

OPTIONAL LEAD-IN - THE QUOTE

Write the quote at the top of p.46 on the board and the name of the person who said it, or get Sts to open their books and read it.

You could point out that Bear Grylls was in the special forces in the British military and is now an adventurer, TV host, writer, and survival instructor. Although his real name is Edward, he was nicknamed Bear by his sister when he was one week old, and the name stuck. He was involved in a TV survival series called The Island.

Ask Sts whether they agree with him.

1 SPEAKING

a Focus on the six survival questions, making sure Sts understand all the situations, e.g., hear an intruder, ski out of bounds, etc.

Put Sts in pairs and give them time to read each question and simply say how they would feel in that situation: calm, nervous, scared, or terrified. You could write the four adjectives on the board to remind Sts. Tell them not to

- look at options a-c. You could demonstrate by telling the class how you would feel for the first two questions. Get some feedback.
- **b** Now quickly focus on options a–c for each question and make sure Sts understand all the situations, e.g., confront an intruder, neutral / lower gear, etc.
 - Now tell Sts to choose an answer for all six questions. Put Sts in small groups of three and get them to compare their answers. Remind them to give reasons for their answer

Get some feedback

c Focus on the task and then tell Sts to continue working in their group of three, **A**, **B**, and **C**. Tell them to go to **Communication It's an emergency!**, **A** on *p.108*, **B** on p.112, and **C** on p.114.

Monitor and help while Sts are reading the answers to the situations. Then give them time to make notes under the headings You should... and You shouldn't...

When they are ready, each student should tell the other two people in their group what they should and shouldn't do in that particular situation. Encourage Sts to do this in their own words, without looking at the text.

Get feedback for each emergency situation.

Finally, help with any new vocabulary, and elicit or model the pronunciation.

Tell Sts to go back to the main lesson **5A**.

d Finally, get Sts to quickly look back at their answers to the six questions in **b** to see if they chose the correct answers. Check answers

1 c 2 b 3 a 4 b 5 a 6 a

With a show of hands, find out how many Sts chose the correct answers.

- **2 READING & LISTENING** recognizing positive and negative experiences
- **a** Focus on the task and either give Sts time to read the description individually, or read it as a class.

EXTRA SUPPORT Ask Sts some comprehension questions to check understanding. Tell them to use their own words when answering, e.g., What kind of island do the participants go to? (An island that is far away and has no people living on it) Is Bear Grylls with them? (No, they are alone.) What was different about season five? (The participants were put into groups according to how much money they earn.), etc.

Ask the class if they have a similar show in their country. If so, have they watched it, and did they enjoy it?

- **b** Focus on the interview and the image. Tell Sts that the photo is of Ali Brookes – a participant in season five of *The Island* – and elicit what else they can see in the image. Give Sts time to read the interview and tell them not to worry about the blanks.
 - Give Sts time individually to think of their answers to the two questions.

Get Sts to compare with a partner, and then elicit some feedback.

EXTRA SUPPORT Before Sts read the interview the first time, check whether you need to pre-teach any vocabulary.

- c Give Sts time to read the interview again and this time fill in blanks 1–10. For each blank, there are three choices, and they must choose the best one. Encourage them to look carefully at the surrounding context and to try the sentence out with each of the alternatives before choosing the one they think fits best.
 - Get Sts to compare with a partner and explain their choices.
- **d 3.1** Play the audio for Sts to listen and check. Tell them the person on the audio is Ali Brookes.

Check answers.

1 challenge 2 so 3 actually 4 easy 5 through 6 sick 7 if 8 Although 9 as well 10 definitely

3 5.1

See text in the Student Book on p.47

Now ask Sts if they think that Ali was mostly positive or negative.

With all things considered, she was positive.

Help with any other new vocabulary. Elicit or model the pronunciation of any difficult words.

- **e** Tell Sts they are going to listen to the second part of the interview. Look at the seven things they will hear Ali talk about, and make sure Sts understand them.
 - Give Sts time to mark each item that Ali mentions according to whether they think she enjoyed it or found it difficult.
- f **①** 5.2 Play the audio for Sts to listen and check. Check answers, and if Sts are doing the **Extra challenge**, elicit reasons (see script).

Find out with a show of hands how many people predicted all Ali's answers correctly.

EXTRA CHALLENGE Tell Sts when they listen they should also make a note why the experiences were positive or negative.

EXTRA SUPPORT Read through the script and decide if you need to pre-teach any new vocabulary before Sts listen.

- X most of what we ate was yucca, which is like a potato
- X the water we had to wash in was the ocean
- **X** when it rained
- ✓ we were meeting all these new people we'd never met before
- ✓ (He) threw us out of the boat and told us to swim to the island.
- \checkmark we had a sports day and a talent show
- ✓ leaving the island

① 5.2

(script in the Student Book on pp.125-126)

I = interviewer, A = Ali

- I What was the most difficult or challenging part of your experience?
- A Well, because you're, um, put on the island with just the clothes on your back and a few basic tools, it means that anything you eat you have to find, catch, and kill, if necessary. So, for the first week,

we didn't eat anything at all except a few coconuts. Um, so I lost four kilos in just a week. Um, after that, most of what we ate was yucca, which is like a potato, grows in the ground. But you have to walk a lot to find it, um, and even then it would only be the equivalent of having a small potato each, um, every day. So we were still hungry. We were able to catch some fish, um, and then we did manage to kill a wild boar. And also because of the lack of food we became really weak, so it was hard you – hard even to go out for a stroll along the beach. That became really difficult. It was also difficult being dirty all the time, because the water we had to wash in, uh, was the ocean. So you're obviously salty and covered in sand and you never really feel clean. Um, when it rained, which was all the time, the ground would become really muddy and everything would just get absolutely filthy. We had a couple of weeks where the weather was really bad, so we were completely soaked, really freezing cold, wet, miserable, and hungry. Um, and the other thing that was really difficult was the tension between the groups and also within our group, because everyone was very stressed and hungry and tired, it didn't take much for arguments to occur, and there's nowhere to escape from on the desert island.

- I What were the highlights?
- So at first, even just landing on the island was a highlight, um, because we were so excited and we were meeting all these new people, um, we'd never met before, and we were full of enthusiasm and energy. Um, and we just had lunch, so we weren't hungry. Um, so when Bear Grylls picked us up on his boat and drove us around the island, um, and then he stopped in the middle of the ocean and threw us out of the boat and told us to swim to the island, um, which was so exciting. Um, and the last week was also a real highlight for me because the two groups came together and we built a communal shelter in the middle of the beach so everyone - for everyone to sleep in and to enjoy, and we had a really good time. The weather at this point, um, had turned really good and so, we had a sports day and we had a talent show, and even a wedding! It was a really fun week. Um, but I think probably leaving the island was the real highlight – best day of my life, even. Um, it was so brilliant to know that we'd survived for 35 days. And seeing Bear pull up on his boat, uh, to come and collect us was just an amazing feeling. I felt both really proud and super relieved.
- I Out of the 16 people that landed on the island, 13, including Ali, managed to last the whole five weeks. Two participants decided to leave before the end, and unfortunately, one had to go to the hospital with an eye injury. By the last week, the participants had all realized that they were much more effective working together as one big team than trying to survive in separate groups. How much money they earned, or what their background was, turned out to be completely irrelevant. Both teams worked hard, kept their morale high, and survived.
- **g** Focus on items 1–5 and make sure Sts know what they are.

Play the audio again for Sts to listen and make a note of what Ali says about each item (this time the items are mentioned in the order given).

Get Sts to compare with a partner, and then check answers.

- 1 For the first week, they didn't eat anything except a few coconuts.
- 2 They managed to kill a wild boar.
- 3 There was tension between the two groups, and it didn't take much for arguments to occur.
- **4** The two groups came together, and they built a communal shelter on the beach in the last week.
- 5 Ali survived for 35 days (five weeks) on the island.

EXTRA SUPPORT If there's time, you could get Sts to listen again with the script on *pp.125–126*, so they can see exactly what they understood / didn't understand. Translate / Explain any new words or phrases.

h Ask Sts the first two questions and check answers.

13

They learned that they were much more effective working together as one big team.

Finally, either do the last question as a whole-class activity, or put Sts in pairs and then get some feedback. Ask Sts to give examples of what they would enjoy, what they would find difficult, and what they would miss. You could tell the class if you think you could survive on the island.

3 VOCABULARY & PRONUNCIATION

feelings; word stress

a 3 5.3 Focus on the task and give Sts time to read the two extracts.

EXTRA CHALLENGE Elicit some possible adjectives for the blanks before Sts listen, but <u>don't</u> tell them if they are correct. Sts then listen and check.

Play the audio for Sts to listen and write the missing adjectives that describe how Ali was feeling.

Check answers, making sure Sts know what all the adjectives mean. Elicit or model pronunciation.

1 stunned 2 thrilled 3 proud 4 relieved

① 5.3

So, I was absolutely stunned when they told me they wanted me to go on the, on the program, but at the same time, um, I was thrilled. ...seeing Bear pull up in his boat, uh, to come and collect us was just an amazing feeling. I felt both really proud and super relieved.

b Tell Sts to go to **Vocabulary Bank Feelings** on *p.157*.

Vocabulary notes

Adjectives

Make sure Sts are clear about the meaning of the new words. *Nervous* may be a false friend for your Sts, depending on their L1. In English it means anxious, worried, or frightened about something that is going to happen in the future, e.g., a job interview, an exam, etc. You might want to explain / elicit the difference between *fed up* and *upset*:

- fed up = bored or frustrated and unhappy (especially with a situation that has gone on too long), e.g., I'm really fed up with my job. I think I'm going to quit. Point out that fed up is always followed by with, e.g., I am fed up with this awful weather.
- *upset* = unhappy when something bad happens, e.g., *Carol was terribly upset when her dog disappeared*.

Strong adjectives

You might want to remind Sts that you <u>can't</u> use *a little bit* or *very* with these adjectives. NOT *I was very astonished*. If you want to use an intensifier, use *really / absolutely / totally / completely*.

Focus on **1 Adjectives** and get Sts to do **a** individually or in pairs.

5.4 Now do **b**. Play the audio for Sts to listen and check.

Check answers.

3 5.4

Feelings

1 Adjectives

- 1 B I feel really miserable.
- 2 F I feel a little homesick.
- 3 E I'm a little disappointed.
- 4 G I'm very lonely.
- 5 I I'm incredibly proud.
- 6 H I'm really fed up.
- 7 C I'm very grateful.
- 8 A I'm very upset.9 D I'm so relieved.
- 10 J I'm very offended.

Now either use the audio to drill the pronunciation of the adjectives, or model and drill them yourself. Give further practice of any words your Sts find difficult to pronounce.

EXTRA SUPPORT Tell Sts to cover 1–10, look at situations A–J, and try to remember the adjectives.

Focus on **2 Strong adjectives** and get Sts to do **a** individually or in pairs.

3.5 Now do **b**. Play the audio for Sts to listen and check.

Check answers.

① 5.5

2 Strong adjectives

- 1 stunned
- 2 devastated
- 3 thrilled4 delighted
- 5 astonished
- 6 desperate7 overwhelmed
- 8 bewildered
- horrified

Now either use the audio to drill the pronunciation of the adjectives, or model and drill them yourself. Give further practice of any words your Sts find difficult to pronounce. Now do **Activation**. Get Sts to choose five adjectives from **1a** and **2a** and make true sentences about themselves. They could write their sentences or do it orally with a partner.

Get some feedback.

EXTRA SUPPORT Tell Sts to cover definitions 1–9, look at the strong adjectives in the list, and try to remember what each one means.

Focus on **3 Informal words and expressions** and get Sts to do **a** and **b** individually or in pairs.

3.6 Now do **c**. Play the audio for Sts to listen and check their answers to **a** and **b**.

Check answers.



3 Informal words and expressions

- 1 B I was scared stiff when I heard the bedroom door opening.
- 2 A You look a little down. What's the problem?
- 3 D I'm absolutely worn out. I want to relax and put my feet up.
- 4 F When I saw her, I couldn't believe my eyes. She looked ten years younger.
- 5 E I'm sick and tired of listening to you complain about your job.
- 6 C He finally passed his driver's test. He's jumping for joy!

Give further practice of any words your Sts find difficult to pronounce.

Now do **Activation** and get Sts to cover sentences 1–6 in **a**, look at feelings A–F in **b**, and try to remember what they mean.

Tell Sts to go back to the main lesson 5A.

EXTRA SUPPORT If you think Sts need more practice, you may want to give them the **Vocabulary** photocopiable activity at this point

Pronunciation notes

Word stress

There are not many clear rules to give Sts regarding the pronunciation of three- and four-syllable adjectives, and the stress may fall on the first, second, or third syllable. It is worth reminding Sts that prefixes and suffixes are not stressed, e.g., dishonest, ungrateful, etc.

It is also worth reminding Sts that the unstressed /ə/ sound often occurs after or before the stressed syllable in multi-syllabic words, and may even occur twice, e.g., <u>desperate</u> /'desperat/.

c 3.7 Focus on the task and tell Sts that each line in 1–9 is a response to part of a conversation. Give Sts time to read 1–9.

EXTRA CHALLENGE Get Sts to decide which they think is the stressed syllable in each **bold** adjective before they listen (but <u>not</u> to underline it yet). Remind them that this kind of exercise is easier if they say the adjectives out loud to themselves.

Play the audio for Sts to listen to the nine conversations and underline the stressed syllable in the **bold** adjectives. Check answers by writing the adjectives on the board and underlining the stressed syllables. Elicit what the context was in each mini conversation.

- 1 <u>des</u>perate 2 offended 3 disappointed 4 bewildered
- 5 astonished 6 delighted 7 devastated 8 horrified
- 9 overwhelmed

① 5.7

A Hi, Sue. What's the matter?

B I was just robbed! Please come quickly. I'm desperate.

A You weren't offended by what I said, were you?

B Yes, actually, I was.

A What did you think of the movie?

B To be honest, I was a little disappointed.

A What don't you understand in the report?

B I'm completely bewildered by so much information.

5 A Were you surprised to hear that the boss is leaving?

B I was astonished. I really wasn't expecting it.

A So can you come to dinner next week?

B Yes, we'd be delighted to. Thank you so much.

A How did your parents react when you told them you and Susan had separated?

B They were devastated. It was such a shock.

A How did you feel when you heard the news?

B I was absolutely horrified. It was an awful accident.

A Do you like the watch?

B I love it. I'm completely overwhelmed—I don't know what to say!

- **d** Now put Sts in pairs and get them to practice saying the sentences, paying attention to intonation and stress in the adjectives. Make sure they switch roles.
- **e** Focus on the task and give Sts time to choose their three adjectives from **c** and to think of what they want to tell their partner.

In their pairs, Sts tell each other their situations for the three adjectives they have chosen. Get them to give as many details as possible.

Get some feedback.

4 READING & LISTENING understanding mood and feelings

a Focus on the six sentences about the Amazon rainforest. Put Sts in small groups of three or four and tell them to fill in as many blanks as they can in 1–6.

Check answers and make sure Sts understand all the vocabulary, e.g., *canopy, indigenous*. For 5, you could tell Sts that there are around 400–500 indigenous tribes living in the Amazon rainforest altogether.

1 Australia2 Brazil, Peru, Colombia3 second-longest4 dark5 tribes, contact6 snakes, frogs, spiders

b Focus on the beginning of the story and the photos. Explain that the people in the first photo are two of the four men, plus a local man, taken before they went into the jungle. Stress that this is a true story that happened some years ago. Set a time limit for Sts to read the beginning of the story and answer the questions. Get Sts to compare with a partner, and then check answers to 1–3, and elicit from Sts their own ideas for the questions in **bold**.

EXTRA SUPPORT Before Sts read the whole story the first time, check whether you need to pre-teach any vocabulary.

1 To go deep into the jungle for seven days and visit an undiscovered Indian village After seven days, they still hadn't found the village and there were tensions in the group, so they decided to turn around and go back to Apolo, their starting point.

- **2 a** The three friends started to suspect that Karl (the guide) didn't know where the village was.
 - **b** Marcus was complaining about everything, especially his feet.
- 3 Kevin was angry with Marcus because he thought it was his fault that they were having to cut the trip short; Kevin and Yossi decided to raft down the river, but didn't want Marcus to come. Marcus and Karl decided to go back to Apolo on foot.

Now check whether there is any vocabulary Sts couldn't guess and elicit / explain the meaning. Encourage Sts to write down any new vocabulary.

EXTRA SUPPORT If you want to check that Sts have really understood the first part, you could ask them the following comprehension questions before moving on to the listening: What did Karl promise the three friends? What promise did they make to each other? How do you think the three friends felt before going into the jungle? What decision did Kevin make? etc.

- c **3.8 3.13** Now focus on the instructions and photos. Get Sts to look at the photos first, and use them to pre-teach *jaguar* and *footprint*.
 - **① 5.8** Play the audio for Sts to listen to the first part. Then play it again and get Sts to answer the questions orally in pairs.

Check answers and elicit opinions for the questions in **bold**. Make sure Sts use the correct verb form *I would* rather have been in X's situation...

EXTRA SUPPORT Read through the scripts and decide if you need to pre-teach any new vocabulary before Sts listen.

- 1 They were both thrown into the water when the raft hit a rock.
- 2 He swam to the river bank and found their backpack floating in the river, with food, insect repellent, a lighter, and the map.

3 5.8

(script in the Student Book on p.126)

Yossi and Kevin soon realized that going by river was a big mistake. The river got faster and faster, and soon they were in rapids. The raft was swept down the river at an incredible speed until it hit a rock. Both men were thrown into the water. Kevin was a strong swimmer and he managed to swim to land, but Yossi was swept away by the rapids.

But Yossi didn't drown. He was carried several miles downriver by the rapids, but he eventually managed to swim to the riverbank. He was totally exhausted. By an incredible piece of luck, he found their backpack floating in the river. The backpack contained a little food, insect repellent, a lighter, and most important of all...the map. But the two friends were now separated by a canyon and three or four miles of jungle.

You may want to ask a few more questions before moving on to the next part to make sure Sts got all the details (e.g., Can you remember what was in the backpack?).

① 5.9 Repeat the process for **Part 2**.

- **3** Kevin was feeling desperate and responsible for what had happened to Yossi. Yossi was feeling optimistic because he was sure he would find Kevin.
- 4 A jaguar came near him, but he frightened it away.

① 5.9

(script in the Student Book on p.126)

Kevin was feeling desperate. He didn't know if Yossi was alive or dead, but he started walking downriver to look for him. He felt responsible for what had happened to his friend because he had persuaded him to go with him on the river.

Yossi, however, was feeling very optimistic. He was sure that Kevin would look for him, so he started walking upriver, calling his friend's name. But nobody answered.

At night Yossi tried to sleep, but he felt terrified. The jungle was full of noises. Suddenly, he woke up because he heard a branch breaking. He turned on his flashlight. There was a jaguar staring at him...

Yossi was trembling with fear. But then he remembered something that he had once seen in a movie. He used the cigarette lighter to set fire to the insect repellent spray and he managed to scare the jaguar away.

3.10 Repeat the process for Part 3.

5 Because he was exhausted and starving. Then he saw footprints which he thought were Kevin's and followed them. Then he realized they were his own.

3 5.10

(script in the Student Book on p.126)

After five days alone, Yossi was exhausted and starving. Suddenly, as he was walking, he saw a footprint on the trail – it was a hiking boot. It had to be Kevin's footprint! He followed the trail until he discovered another footprint and then another. But suddenly he realized that the footprints weren't Kevin's footprints. They were his own. He had been walking around in a circle. At that moment, Yossi realized that he would never find Kevin. In fact, he felt sure that Kevin must be dead. He felt totally depressed and on the point of giving up.

5.11 Repeat the process for Part 4.

- 6 He had been looking for Yossi.
- 7 He decided to save himself and let himself float down the river.
- 8 He was rescued by two (Bolivian) hunters.

3 5.11

(script in the Student Book on p.126)

But Kevin wasn't dead. He was still looking for Yossi. But after nearly a week, he was also weak and exhausted from lack of food and lack of sleep. He decided that it was time to forget Yossi and try to save himself. He had just enough strength left to hold onto a log and let himself float down the river.

Kevin was incredibly lucky – he was rescued by two Bolivian hunters who were traveling downriver in a canoe. The men only hunted in that part of the rainforest once a year, so if they had passed by a short time earlier or later, they wouldn't have seen Kevin. They took him back to the town of San José, where he spent two days recovering.

10 5.12 Repeat the process for **Part 5**.

- **9** He went to an army base and asked them to look for Yossi.
- 10 Because the plane had to fly too high over the dense forest, so they couldn't see anything.
- 11 He paid a local man with a boat to take him up the river.

3 5.12

(script in the Student Book on p.126)

As soon as Kevin felt well enough, he went to a Bolivian army base and asked them to look for Yossi. ("My friend is lost in the jungle. You must look for him.") The army officer he spoke to was sure that Yossi must be dead, but in the end, Kevin persuaded them to take him up in a plane and fly over the part of the rainforest where Yossi might be. But the plane had to fly too high over the rainforest, and the forest was too dense. They couldn't see anything at all. It was a hopeless search. Kevin felt terribly guilty. He was convinced that it was all his fault that Yossi was going to die in the jungle. Kevin's last hope was to pay a local man with a boat to take him up the river to look for his friend.

5.13 Repeat the process for **Part 6**. Encourage Sts to use *must have, might have,* etc. when they speculate about what happened to Marcus and Karl.

- 12 Three weeks. He was starving, exhausted, and losing his mind.
- 13 A bee. It was the engine of the boat Kevin was in.

5.13

(script in the Student Book on p.126)

By now, Yossi had been on his own in the jungle for nearly three weeks. He hadn't eaten for days. He was starving, exhausted, and slowly losing his mind. It was evening. He lay down by the side of the river, ready for another night alone in the jungle.

Suddenly, he heard the sound of a bee buzzing in his ear. He thought a bee had gotten inside his mosquito net. But when he opened his eyes, he saw that the buzzing noise wasn't a bee... It was a boat. Yossi was too weak to shout, but Kevin had already seen him. It was a one-in-a-million chance that Kevin would find his friend, but he did. Yossi was saved.

When Yossi had recovered, he and Kevin flew to the city of La Paz and they went directly to the hotel where they had agreed to meet Marcus and Karl.

But Marcus and Karl were not at the hotel. The two men had never arrived back in the town of Apolo. The Bolivian army organized a search of the rainforest, but Marcus and Karl were never seen again.

EXTRA SUPPORT If there's time, you could get Sts to listen again to all parts of the audio with the scripts on *p.126*, so they can see exactly what they understood / didn't understand. Translate / Explain any new words or phrases.

d Do this as a whole-class activity.

You might want to tell Sts that Yossi Ghinsberg now works giving talks at conferences about motivation, based on his experience. He has also devoted a lot of time and raised money to help protect the rainforest where he got lost. He lives in both Australia and Israel. Kevin Gale works as a manager of a gym. The documentary made about their experience is based on Yossi's book *Lost in the Jungle* and can be seen on the Discovery Channel as part of the series called *I Shouldn't Be Alive*.

5 GRAMMAR unreal conditionals

- **a** Focus on the task and tell Sts to fill in the blanks. Get Sts to compare with a partner, and then check answers.
- 1 were hiking, got lost 2 'd / would call, wouldn't confront
- 3 had been 4 would have died
- b Either get Sts to do this individually, or do it as a whole-class activity. Before they start, make sure Sts know the meaning of *hypothetical*.
 If Sts worked alone, check answers.

3 and 4 refer to a hypothetical situation in the past. 1 and 2 refer to a hypothetical situation in the present or future.

c Tell Sts to go to **Grammar Bank 5A** on p.140.

Grammar notes

Unreal conditionals

Sts will have studied both the second and third conditionals separately, but here they are contrasted. Sts should be fairly confident with the concept of both, although they will probably still have problems using them orally with fluency, especially the third conditional. Sts also widen their knowledge of the second and third conditionals by seeing how other forms can be used in either clause

Second or third conditional?

The point to emphasize here is that the second conditional refers to a hypothetical situation in **the present or future**, which can sometimes be changed and sometimes not, e.g., *If she were taller, she could get a job as a model* (situation can't be changed). *If you studied more, you would pass the exam* (situation could be changed).

The third conditional refers to hypothetical situations in the past **that didn't happen**, e.g., *If we had known you were in the hospital, we would have visited you* (we didn't know, so we didn't visit you).

Mixed conditionals

Sometimes the second and third conditionals are mixed. We suggest that you draw Sts' attention to this for passive recognition, but this is not practiced in the exercises.

Focus on the example sentences for **second conditional sentences**: *if* + **simple past**, *would* / *wouldn't* + **base form** and play audio **3 5.14** for Sts to listen and repeat. Encourage them to copy the rhythm. Then go through the rules with the class.

Repeat for third conditional sentences: *if* + past perfect, *would / wouldn't have* + past participle **3** 5.15 and second or third conditional? **3** 5.16.

Now go through the **Mixed conditionals** box with Sts. Focus on the exercises and get Sts to do them individually or in pairs.

If they do them individually, get them to compare with a partner. Check answers, getting Sts to read the full sentences.

- a
- 1 I wouldn't have made so much food if you'd told me you weren't hungry.
- 2 If I were you, I wouldn't lend money to members of your family.
- 3 If Jack were here, I'd / would ask him to help me.
- 4 Joe wouldn't have had an accident if he hadn't been driving so fast.
- 5 I'd run a half-marathon if I were / was in better shape.
- 6 If you'd / had looked (or had been looking) where you were going, you wouldn't have fallen.
- 7 I'm sure you'd / would enjoy dancing if you came to the classes with me.
- 8 We'd go to the local restaurant more often if they **changed** the menu from time to time.
- 9 Nina wouldn't have gone abroad if she'd / had been able to find a job here.
- **10** If you'd / had asked for a discount in the store, they might have given you one.

- h
- 1 If Luke hadn't missed the train, he wouldn't have been late for the interview.
- 2 Maxie would have bought the top if she'd / she had had enough money.
- 3 If it hadn't started snowing, we'd / we would have reached the top.
- 4 If Rebecca didn't drink so much coffee, she wouldn't sleep (so) badly.
- 5 I'd drive / would drive to work if there weren't / there wasn't so much traffic.
- **6** If Matt worked harder, he'd / he would get promoted.
- 7 If we hadn't run for the bus, we wouldn't have caught it.

Tell Sts to go back to the main lesson 5A.

EXTRA SUPPORT If you think Sts need more practice, you may want to give them the **Grammar** photocopiable activity at this point.

- **d** Focus on the task and the example. Point out the chain the end of one sentence becomes the beginning of the next, with a change in the verb form.
 - Put Sts in pairs and give them time to complete the two conditional story chains. Remind them that one should be in the second conditional and the other in the third. Monitor and help with verb forms if necessary.
- **e** Put two pairs together and get them to read their stories to each other.
 - Get various groups to read their favorite story to the class.

6 WRITING a blog post

Tell Sts to go to **Writing A blog post** on p.118.

- a Focus on the task and the three pictures.
 - Elicit ideas from the class, or get Sts to discuss the question in pairs.
 - If Sts worked in pairs, elicit ideas, but don't tell them if they are correct or not.
 - Now give Sts time to read the blog to check.
 - Check answers.

The parents should have kept the knives in drawers that children can't reach.

They shouldn't have put a bed under a window.

They shouldn't have put medicine where children can reach it.

b Focus on the task and make sure Sts understand what they have to do. Point out that the first one (the blue slash after ... to prevent accidents) has been done for them. Get Sts to compare with a partner, and then check answers.

New paragraph after ... the child falls out.

New paragraph after ... keep them in a locked cabinet.

New paragraph after ...liquids are in high or locked cabinets.

- **c** Focus on the task and give Sts time, in pairs, to choose which topic they want to write about in their blog.
- **d** Focus on the task and go through points 1 and 2 with the
 - Give Sts time, in pairs, to brainstorm possible tips and an introductory sentence.

- e Focus on the Useful language: giving advice box and go through it with the class.
 - Then either get Sts to write their article in class (set a time limit of, e.g., 20 minutes), or get them to write it at home for homework.
- **f** Sts should check their blog post for mistakes before handing it in.

5B

Wish you were here

- **G** wish for present / future, wish for past regrets
- verbs or -ed / -ing adjectives
- P sentence rhythm and intonation

Lesson plan

The topics in this lesson are things that people would like to be different, or that annoy them in their daily lives, and regrets people have about the present and the past. They provide the context for Sts to learn to use *I wish...* To make it easier for Sts to assimilate the grammar, it has been split into two separate presentations, and so there are two visits to the Grammar Bank in this lesson. This is a very difficult grammar point, especially the difference between *wish* + simple past and *wish* + *would*, so do not expect your Sts to assimilate how it is used immediately.

The first half of the lesson starts with the grammar presentation of the construction *l wish* + simple past, using different kinds of social media to express things you would like to be different, and *wish* + *would* to express annoyance. This is followed by a vocabulary and speaking focus on different ways of expressing feelings, with a verb or with an *-ed* or *-ing* adjective, e.g., *lt annoys me.* / *l'm annoyed.* / *lt's annoying.*

In the second half of the lesson, Sts read an article in which a journalist asked people to tweet about their biggest regrets, followed by the second grammar focus using wish + past perfect to express past regrets. The pronunciation focus is on sentence rhythm and intonation, and Sts then practice the new structure talking in small groups about some past regrets. The lesson ends with a poem about regret, which Sts listen to before writing their own.

More materials

For teachers

Photocopiables

Grammar wish for present / future, wish for past regrets p.171

Communicative Wishes pp.201–202 (instructions p.186)

For students

Workbook 5B

Online Practice 5B

OPTIONAL LEAD-IN - THE QUOTE

Write the quote at the top of *p.50* on the board and the name of the person who said it, or get Sts to open their books and read it.

You could tell Sts that Jim Rohn (1930–2009) was also an author and motivational speaker.

Ask Sts what his quote means and if they agree with it.

1 GRAMMAR wish for the present / future

- **a** Focus on the task and make sure Sts know what Pinterest is (*a photo-bookmarking website*).
 - Give Sts time to read all the wishes and see if they can identify with them.
 - Get some feedback. You could tell the class if you ever wish any of the things in the posts, and if so, which ones.
- **b** Focus on the messages and ask Sts if they have any groups on social media like WhatsApp that they share with friends.
 - Then focus on the task and make sure Sts know the meaning of *annoy* (= to make someone irritated or angry). Give Sts time to read the WhatsApp messages and check the ones that also annoy them.
- **c** Focus on the **Expressing annoyance** box and go through it with the class. Elicit or model the intonation in the three phrases that express annoyance.
 - Get Sts to choose their top three and then to compare with a partner, using the expressions in **Expressing annoyance**.
 - Get some feedback and tell the class your top three, too. You could find out that is the top annoying habit for the whole class.
- **d** Focus on the task and explain that Sts should compare the structure after *wish* in the Pinterest posts and in the WhatsApp messages. Give Sts time to complete the two rules.

Check answers.

- 1 simple past 2 would / wouldn't + base form
- e Tell Sts to go to **Grammar Bank 5B** on p.141.

Grammar notes

wish for present / future

Sts often have problems distinguishing between these two structures, and it may help them to compare how they express the different concepts in their L1.

wish + simple past

You may want to point out that unlike with wish + would, this structure is often used with / or we for things you would like to be different for you, e.g., I wish I / we could / had / was..., etc.

Point out to Sts that the use of the simple past with a future meaning is the same as in second conditionals, e.g., I wish I had more money. If I had more money, I'd buy a new phone.

wish + would / wouldn't

The contracted form of *would* (*'d*) is often used after *wish*. Highlight the fact that we only use this structure to talk about things we would like <u>other people</u> (or things) to do or not to do. We <u>don't</u> use this structure with *I* or *we*, e.g., NOT *I wish I would have more money*:

Focus on the example sentences for *wish* + simple past and play audio **3.17** for Sts to listen and repeat. Encourage them to copy the rhythm. Then go through the rules with the class.

Repeat for wish + would / wouldn't 1 5.18.

Focus on **a** <u>only</u>, and get Sts to do it individually or in pairs. If they do them individually, get them to compare with a partner. Check answers, getting Sts to read the full sentences.

a

- 1 I wish I was / were in better shape.
- 2 I wish my sister didn't share a room with me.
- 3 I wish I could / was able to dance.
- 4 I wish my grandmother wasn't dead.
- 5 I wish I lived in a country with a better climate.
- 6 I wish salespeople would be more polite.
- 7 I wish you wouldn't turn the heat up all the time.
- 8 I wish my brother would clean our room.
- **9** I wish the neighbor's dog wouldn't bark at night.
- 10 I wish it would stop raining.

Tell Sts to go back to the main lesson **5B**.

- **■** Don't use the **Grammar** photocopiable activity at this point, as it includes *wish* for past regrets, which Sts see in the second half of the lesson.
- f Focus on the task. Tell Sts individually to first think of two things that annoy them and that they would like people to change, and to write messages similar to the ones in b for each one, using *I wish* + person / thing + would / wouldn't.

Then they should think of two things they would like to be different about themselves and write two posts similar to the Pinterest ones in **a**, using *l wish + l / we +* simple past.

Help with any vocabulary Sts may need.

g Now put Sts in pairs or small groups to compare what they've written.

Get feedback from the whole class and write some of the best examples on the board. You could tell Sts about things that annoy you or that you would like to be different about yourself.

2 VOCABULARY & SPEAKING expressing feelings with verbs or *-ed / -ing* adjectives

In the previous lesson, Sts learned adjectives for describing how people feel (*shocked*, *disappointed*, etc.). In this lesson, other ways of talking about feelings are covered, e.g., using *It* structures with verbs like *annoy* (*It really annoys me when...*).

a Focus on the **Ways of talking about how we feel** box and go through it with the class.

EXTRA SUPPORT Give Sts another example, as follows:

verb: **to bore**; adjectives: **bored** / **boring**, e.g., This program **bores** me. / This program is **boring**. = I'm **bored** with watching this program.

Then focus on the instructions, making sure Sts know the meaning of all the verbs in **bold**. Highlight that the **bold** words are all verbs. Do the first one with the class as an example (It really **infuriates** me when people drive close behind me).

Give Sts time to do the task either individually or in pairs.

b 1 5.19 Play the audio for Sts to listen and check.

Check answers. Elicit or model any adjectives your Sts might find difficult to pronounce. You could use the audio to do this, or model and drill them yourself. Remind Sts that the rules for pronouncing -ed adjectives are the same as for regular past tense verbs, e.g., annoyed = /dl, irritated = /Idl, and depressed = /tl.

You could focus on stress and intonation in feelings here.

2 frustrated 3 embarrassing 4 exhausting 5 disappointed
6 amazes 7 terrifying 8 inspired 9 confuse 10 thrilled

3 5.19

- 1 It really infuriates me when people drive close behind me.
- 2 I get very frustrated when something goes wrong with my internet connection and I don't know how to fix it.
- 3 It's so embarrassing when I can't remember someone's name, but they can remember mine.
- 4 I used to love shopping at the mall, but now I find it exhausting. After an hour, I just want to go home.
- 5 I'm often disappointed with my birthday presents. My expectations are obviously too high!
- 6 It amazes me that some people still don't do their banking online.
- 7 I find speaking in public absolutely terrifying. I hate doing it.
- 8 I've often been inspired by reading about how some successful people have overcome difficulties.
- 9 I never find instructions for electronic devices helpful, in fact, usually they just confuse me.
- 10 When I travel, I'm always thrilled if I manage to communicate something in a foreign language.

Put Sts in pairs and get them to look at each sentence and say whether or not it is true for them. They should give examples or reasons whenever possible.

Get some feedback.

c Focus on the Feelings adjectives that have an -ed form, but not an -ing form box and go through it with Sts.

Now look at the example (number 1) together and elicit the meaning. Elicit or model pronunciation of the two adjectives and elicit which syllable is stressed (the second).

Give Sts time to fill in the blanks.

Check answers, and elicit which syllable is stressed. Elicit or model the pronunciation of the adjectives.

2 stressful 3 scary 4 delightful 5 offensive

EXTRA CHALLENGE You could call out the sentences in **c** in random order, saying *blank* instead of the adjective / verb and getting the class to call out the missing word, e.g.,

T I get very stressed at work. My new job is very BLANK.Sts stressful

d Focus on the task, which activates orally some of the adjectives in **a** and **c**.

Give Sts a couple of minutes to think about which three of the subjects they can talk about.

Now put them in pairs and tell them to take turns talking. The first student can start by saying *I'm going to tell you about...*

Monitor and help.

Help with any general vocabulary problems that come up.

Find out if any pairs felt exactly the same way about certain things.

You could tell Sts some of your own experiences / feelings, too.

3 READING & SPEAKING checking hypotheses

- a Focus on the task and the words in the list.
 Now give Sts time to choose the three areas of life they think people might have most regrets about.
 Elicit some ideas, asking Sts to explain why.
- b Give Sts time to read the article to check their answers to
 a and to find out how the writer changed someone's life.
 Get Sts to compare with a partner, and then check answers.

EXTRA SUPPORT Before Sts read the article the first time, check whether you need to pre-teach any vocabulary.

education, career, love

By retweeting one of the replies to someone who had very few followers; she now has more than 900.

c Tell Sts to read the article again and to fill in blanks 1–6 with tweets A–F. You might want to check Sts know the meaning of *dyslexic* in D.

Check answers.

1 D 2 E 3 B 4 F 5 C 6 A

Then tell Sts to read all the tweets again and try to figure out what kind of words have been left out in some of the tweets.

Get Sts to compare with a partner, and then check answers

Pronouns, e.g., I (in A, Moved to France... instead of I moved...); it (in A, Still scary... instead of It's still scary).

Help with any other new vocabulary. Elicit or model the pronunciation of any difficult words. Highlight that after regret, you can use a gerund or perfect gerund (*I regret doing / having done...*) or a *that-*clause (*I regret that I didn't...*).

d Tell Sts to look at the eight highlighted words in the article and decide whether they are nouns or adjectives. If it is a noun, they must write the adjective, and if it is an adjective, they must write the noun.

Now give Sts time to do the task individually or in pairs. Check answers.

EXTRA SUPPORT First, go through the article with the class, eliciting whether each highlighted word is a noun or an adjective. Then put Sts in pairs and get them to write the other version of the word.

Nouns: sorrow (adj: sad), anger (adj: angry), fear (adj: afraid) **Adjectives:** honest (n: honesty), brave (n: bravery), encouraging (n: encouragement), excited (n: excitement), enthusiastic (n: enthusiasm)

e Focus on the task and example. Give Sts time to think of their biggest regret. Remind Sts that when they are asked a personal question that they don't want to answer, they can say *Actually*, *I* prefer not to say. Tell Sts they can use this here or they could simply choose a regret they are happy to talk about. Put Sts in small groups or get them to mingle, telling each other their biggest regret.

Find out if any Sts found a classmate with the same or similar regret.

4 GRAMMAR wish for past regrets

a 3 5.20 Focus on the task and play the audio for Sts to listen and answer the question.

Get Sts to compare with a partner, and then check answers.

EXTRA SUPPORT Read through the script and decide if you need to pre-teach any new vocabulary before Sts listen.

Speaker 1 Not asking a girl outSpeaker 2 Not spending more time with her grandmotherSpeaker 3 Not studying for two degrees in college

3 5.20

(script in the Student Book on p.126)

1

One thing I really regret is not being brave enough to ask out a girl who I met at a party last summer. I really liked her, but I was just too scared to invite her on a date in case she said no. I wish I'd tried. I'm absolutely sure we would have gotten along. Now it's too late – she's engaged to another guy!

2

Um, I wish I'd had more time with my grandmother. She died when I was 12, and since then, I've discovered that she must have been a really fascinating person, and there are so many things I would love to have been able to talk to her about. She was Polish, but she was in Russia, in St. Petersburg, during the Russian Revolution, and she knew all sorts of interesting people at the time: painters, writers, people like that. I was only a kid, so I never asked her much about her own life. Now I'm discovering all about her through reading her old letters and papers, but I wish she'd lived longer so that I could have talked to her about those times face-to-face.

3

When I was in college, I had the chance to earn two degrees at the same time – a four-year degree in aeronautical engineering and a Master's degree in mechanical engineering. My parents were eager for me to study for both degrees because they thought I'd probably get better job offers when I graduated. But I was totally against the idea because my engineering classes were hard, and I spent a lot of my time studying. Plus, I wanted to hang out with my friends every now and then and have some fun. So, I ended up graduating with one degree, and I have a good job. But now I wish I'd listened to my parents because if I want to advance my career at my current job, I have to go back to school and get my Master's degree in ... mechanical engineering.

b Focus on the task and then play the audio again for Sts to listen and complete each sentence stem. Pause the audio after each speaker to give Sts time to write.

Check answers.

- 1 I wish I'd tried.
- 2 I wish I'd had more time with my grandmother. I wish she'd lived longer.
- 3 I wish I'd listened to my parents.

Now ask Sts which tense is used after *wish* to talk about a regret.

The past perfect

c Tell Sts to go to **Grammar Bank 5B** on p.141.

Grammar notes

wish for past regrets

Remind Sts that both would and had can be contracted to 'd, so they will need to focus on the main verb to see what the structure is. Compare:

I wish he'd come. (= would come – you want him to come) I wish he'd come! (= had come – you're sorry that he didn't come)

Point out to Sts that the use of the past perfect here is similar to its use in third conditionals, e.g., I wish we hadn't bought such an expensive car. If we hadn't bought it, we wouldn't have gotten into debt.

The information about if only in the box applies to all uses of wish. If only is a stronger and more dramatic way of expressing a wish, e.g., If only it would stop raining! We usually use an exclamation mark after If only...!

Focus on the example sentences for wish + past perfect and play audio **3.21** for Sts to listen and repeat. Encourage them to copy the rhythm. Then go through the rules with the class.

Now focus on **b** and get Sts to do it individually or in pairs. Check answers, getting Sts to read the full sentences.

b

- 1 I wish I'd / had seen Prince live.
- 2 He wishes he'd / had learned to cook at school.
- 3 Do you wish you hadn't bought a used car?
- 4 Jenny wishes she hadn't married her first husband.
- 5 My parents wish they hadn't moved to the city.
- 6 Does Tom wish he'd / had studied law?
- 7 I wish I hadn't had my hair cut so short.
- 8 They wish they'd / had gone to the wedding.

Tell Sts to go back to the main lesson **5B**.

EXTRA SUPPORT If you think Sts need more practice, you may want to give them the **Grammar** photocopiable activity at this point.

d Focus on the task and give Sts time to write their four regrets. Remind Sts that these regrets must be about the past. You could give an example for the first one, e.g., I wish I'd been kinder to my sister when we were growing up.

Get Sts to exchange pieces of paper, so they can read each other's regrets.

Get feedback. You could find out if any Sts had the same regrets or if they found any regrets surprising.

5 PRONUNCIATION & SPEAKING sentence rhythm and intonation

a **3 5.22** Focus on the task and play the audio once the whole way through for Sts just to listen.

Then play it again, pausing after each sentence to give Sts time to write.

Finally, play the audio once more for Sts to check their sentences.

Check answers by writing the sentences on the board.

① 5.22

- I wish I hadn't eaten two pieces of cake.
- 2 I wish I'd gone to college.
- 3 I wish I'd bought those shoes I saw at the mall.
- 4 I wish I hadn't told Anna about seeing her boyfriend with another
- I wish we hadn't said we'd go to Mario's party tonight.
- 6 I wish I'd been at the game!

EXTRA SUPPORT Play the audio for Sts to listen and repeat the sentences, trying to copy the rhythm.

- **b** Focus on the task and give Sts time to match the six *I wish* sentences they wrote in **a** to A–F. You could do the first one with the class as an example (1D).
- c **①** 5.23 Play the audio for Sts to listen and check. Check answers.

1 D 2 C 3 E 4 F 5 A 6 B

① 5.23

1 D

- A I wish I hadn't eaten two pieces of cake.
- В Yes, you should have had more self-control!

2 (

- A I wish I'd gone to college.
- B Well, it isn't too late. You're only 22.

3 E

- A I wish I'd bought those shoes I saw at the mall.
- **B** Why don't you go back to the store and see if they still have them? 4 F
- A I wish I hadn't told Anna about seeing her boyfriend with another
- **B** Yes, that wasn't a good move on your part. I hope she's not too

- A I wish we hadn't said we'd go to Mario's party tonight.
- **B** Do you want me to call and make an excuse?

6 B

- A I wish I'd been at the game!
- **B** Yes, watching it on TV is never as exciting.

Now put Sts in pairs and get them to practice the six two-line conversations. Encourage them to concentrate on getting the rhythm correct by stressing the longer "content" words, especially in the *I wish...* sentences. Get some pairs to practice in front of the class.

d Focus on the topics and make sure Sts can remember what a *live event* is (= of a performance, given or made when people are watching, not recorded).

Put Sts in small groups of three or four and get them to discuss a few of their regrets. Encourage them to give reasons for their answers.

Help with any general vocabulary problems that come up. Get some feedback from the class about some of their regrets. You could tell Sts about some of your regrets, too.

6 LISTENING & WRITING understanding a poem

a **① 5.24** Focus on the task and make sure Sts know what a verse in a poem is (= a group of lines that form a unit). Play the audio once the whole way through for Sts to listen and write the first line of each verse.

Check the answer.

I wish I had said

3 5.24

I wish
I wish I had said
Nothing at all
Everything that came out

Of my mouth was wrong

The words didn't help much

I wish I had said That I love you Everything that I said Was not what I meant All I want is for you to Forgive me

I wish I had said Something to make everything Go right The only thing I should have Said was what I really felt

I wish I had said That I love you with all my heart And that I'm sorry for Everything that went wrong

- **b** Play the audio again, pausing after each verse to give Sts time to write as many words as they can.
- **c** Put Sts in pairs. Get them to compare what they have written and try to reconstruct the poem.

EXTRA SUPPORT Write the skeleton of the poem with the first word(s) of each line on the board for Sts to try to complete:

I WISH I HAD SAID			
NOTHING			
EVERYTHING			
OF MY			
THE WORDS		_	
I WISH I HAD SAID			
THAT	_		
EVERYTHING		_	
WAS NOT			
ALL			
I WISH I HAD SAID			
SOMETHING TO			
THE ONLY THING			
SAID WAS WHAT			
I WISH I HAD SAID			
THAT			
AND THAT			

EVERYTHING __

d Finally, play the audio again for Sts to listen and check their version.

Check answers by eliciting the poem onto the board line by line.

See script 5.24

e In their pairs, Sts now write their own poem with at least three verses starting with *I wish I had / hadn't*. They could use the first verse of the poem as an example of how they could construct their own.

Monitor and help if necessary while Sts write their poems.

f Ask each pair reading their poem aloud to the class – they can take turns reading the verses, as on the audio.
 With a show of hands, get Sts to vote for their favorite poem.

EXTRA IDEA If you don't have time for Sts to read their poems, or if you think they might not want to, you could get Sts to hand in their poems. Number them and put them around the classroom for Sts to read.

Colloquial English Waste

Lesson plan

In The Interview, the person interviewed is Candida Brady, a British journalist and filmmaker.

In The Conversation, Sts watch three people discussing whether they think we will ever be plastic free. Sts then discuss this question as well as a couple of other questions related to the topic, focusing on different ways that people respond to what another person has said.

More materials

For teachers

Teacher Resource Center

Video Colloquial English 4&5 Quick Test 5 File 5 Test Progress Test Files 1–5

For students

Workbook Colloquial English 4&5 Can you remember? 4&5

Online Practice Colloquial English 4&5 Check your progress

OPTIONAL LEAD-IN (BOOKS CLOSED)

Write the name JEREMY IRONS on the board and ask Sts if they know him and what nationality he is (he is a British actor), and if they have seen him in any movies or TV shows (e.g., The Borgias, The Man in the Iron Mask, The Kingdom of Heaven, Eragon, Beautiful Creatures, The Man Who Knew Infinity, Assassin's Creed, Red Sparrow, Watchmen, etc.)

1 THE INTERVIEW Part 1

a Books open. Focus on the biographical information about Candida Brady. Either read it out loud, or give Sts time to read it.

Focus on the question and do it as a whole-class activity.

b Focus on the task and give Sts time to read sentences 1–6. Remind Sts that they do not need to correct the false ones at this stage.

Go through the **Glossary** with the class. You may want to let Sts know that *jumper* in British English is *sweater* in American English.

Play the video (Part 1) once the whole way through for Sts to watch the interview and write T (true) or F (false) for each sentence.

Get Sts to compare with a partner, and then check answers.

EXTRA SUPPORT Before playing the video, go through the listening scripts and decide if you need to pre-teach / check any vocabulary to help Sts when they watch.

1 T 2 F 3 T 4 F 5 T 6 F

I = interviewer, C = Candida Brady

- What were you hoping to do by making the film *Trashed*?
- Well, I think, um, the role of the film, um, for me was to raise awareness, um, on the topic and get it into the press so that people could start having a...a meaningful conversation about waste, which, um, is not a particularly, um, attractive subject, let's sav.
- How many countries did you film in?
- We ended up actually filming in 11 countries, um, but the stories that I've chosen are universal, and obviously I spoke to... to people in communities, um, in more countries, um, than we actually filmed in. Um, but their stories are certainly not isolated: they were repeated around the world, sadly, wherever you kind of want to pick, actually.
- How did you persuade Jeremy Irons to get involved in the film?
- I had worked with Jeremy some years ago on a...on a different film, and I was generally aware that he doesn't like waste, either. Um, he will, you know, wear his jumpers until they're worn out; he'll keep his cars until they're falling apart, you know; he'll repair everything – so he's always seen, you know, the value in reusing things. It's just something natural to him as well, so he just felt like a natural, um, first approach, and...and so I sent him the treatment and amazingly he...he loved it.
- How did you get Vangelis to write the soundtrack?
- Well, Jeremy and Vangelis have been friends for years, so, um, Jeremy sent him the rough cut of the film and Vangelis absolutely loved it. He...he is also a committed environmentalist, so he's always been aware. Um, he was aware because he worked with, um, Cousteau - sort of various people, you know - he was aware of issues for the seas and so on, um, but generally, again, he was very shocked, um, by the film and really wanted to get involved, so...
- What research did you do before you started making the film?
- C I spent about a year, um, talking to communities, talking to experts, um, you know, obviously reading an awful lot, um, and, um, just ingesting it all, because obviously, again, it's such an enormous topic to take on.
- **c** Focus on the task and play the video again the whole way through for Sts to correct sentences 2, 4, and 6. Check answers.
- 2 Jeremy Irons keeps things a long time, until they are worn out, e.g., jumpers (British English for sweaters), cars. He doesn't like waste
- 4 Vangelis is Jeremy's friend.
- 6 She spent a year talking to people communities and

EXTRA SUPPORT If there's time, you could get Sts to watch again with subtitles, so they can see exactly what they understood / didn't understand. Translate / Explain any new words or phrases.

d Do the questions as a whole-class activity, or put Sts in pairs and then get some feedback. You could demonstrate the activity by telling Sts about any documentaries on the environment that you have seen, and what you learned.

Part 2

- a Give Sts time to read the two questions and play the video (Part 2) once the whole way through for Sts to watch and answer the questions. You may want to let Sts know that rubbish in British English is garbage in American English. Check answers.
- 1 trying not to make it too depressing 2 water

Part 2

- I Trash isn't very attractive visually. Was that a problem for you as a filmmaker?
- C Uh...yes and no, um, strangely enough. Obviously, I had a wonderful, um, DOP Director of Photography so, um, he can pretty much make anything look beautiful, I think. But, um, I wanted to choose as...as I've said earlier, um, you know, I did a lot of research, and so sadly, these things were repeatable and... and in every country around the world so I wanted to choose, um, beautiful places wherever possible, um, that had been ruined, unfortunately, by, um, man-made rubbish. So, um, the ancient port of Saida in Lebanon um, the fact that, you know, you've got this huge mountain of waste which was formerly a flat sandy beach.
- I Documentaries about how we're destroying the planet can be very depressing. Was that also a challenge for you?
- C A huge challenge, yes. Um, I would have preferred to make a much more cheerful, um, documentary than, um, I think *Trashed* is. I think it has got hope, um, I think 'cause we were very much aware that we wanted to offer solutions at the end of it, but you are...um, the subject is not a cheerful subject. Um, I could have gone further, I think, with it, but I didn't want to because actually, you know, you could sort of end up feeling that you just want to go and shoot yourself, which is not what I wanted. I wanted to feel that, you know, people feel that they can make a difference to this topic.
- In the film, you focus on air pollution, land pollution, and water pollution which do you think is the most worrying?
- C Um, if I had to pick one, um, which I would be reluctant to do... uh...it would be water, without a doubt. I think that what has happened to all of the oceans and beaches, actually, as well um, in the world in the last thirty years is astonishing in the scale and the speed. Um, you know, there are certain places in the world, that, you know...that you have to dig down on a beach, um, over a foot before you'll find sand that doesn't have plastic in it. Unfortunately, what's happened with the way that soft plastic degrades in water is that, um, the pieces become so fragmented that they're the same size as the zooplankton, um, which obviously is in the food chain.
- **b** Go through the six sentences and the **Glossary** with the class.

Play the video again the whole way through for Sts to fill in the blanks. Play again if necessary.

Get Sts to compare with a partner, and then check answers.

EXTRA SUPPORT When playing the video the second time, pause after each question has been answered to give Sts time to write the missing words.

1 wonderful 2 ruined 3 cheerful 4 solutions 5 plastic 6 food

EXTRA SUPPORT If there's time, you could get Sts to watch again with subtitles, so they can see exactly what they understood / didn't understand. Translate / Explain any new words or phrases.

c Do the question as a whole-class activity.

Part 3

a Give Sts time to read the three questions, making sure they know the meaning of *blame*. Go through the Glossary with the class.

Play the video (**Part 3**) once the whole way through for Sts to watch and answer the questions.

Get Sts to compare with a partner, and then check answers.

EXTRA SUPPORT You could pause the video at appropriate places and, in pairs, get Sts to compare answers.

- 1 She tries not to blame one person.
- 2 Because San Francisco shows that zero waste can be achieved on a big scale.
- 3 No.

Part 3

- I Who do you think is mostly to blame for the problems we have with waste?
- C I tried very hard, actually, not to blame one person or things, um, in the film actually quite deliberately, because I think in a way, um, it lets us off the hook, um, and it also, um...I think we all need to work on the...the problem together because it's too complicated to blame one person or one thing or one act, or, um, you know, I think it's...it's multi-faceted, unfortunately.
- Your film finishes on an optimistic note with the example of San Francisco's zero-waste policy. Can you tell us a bit about that?
- C Well, I...I actually in the film ended up, um, using San Francisco as the example because I wanted to show...uh...that zero waste could be achieved on a big scale. When you go and stay in San Francisco in your hotel room, you'll have four different bins, and you'll have signs on the wall of what goes into each bin, so it's very, very easy to...to recycle, and I think that's a huge part of what we should be doing.
- I Has the film changed your own habits regarding waste?
- C I don't think the film has particularly changed my own habits dramatically, um, because I've always been thrifty, um, by nature because, um, I was lucky enough to spend a lot of time with my grandparents when I was growing up, and the post-war, sort of, philosophy of never wasting anything, it just, you know, it was instilled in me.
 - I ride the same bicycle that I've had since I was fifteen years old, and over the years obviously had it repaired and repaired, but I take tremendous pride in the fact that I've always, um, ridden the same bike, and, you know, I have lovely memories of it, so and with it so, um, I think…I think we need a slight change of mindset to make things cool the longer you have them, in a way, than actually this perpetual thing of buying new things for the sake of it.
- Focus on the task and give Sts time, in pairs, to see if they can remember why Candida mentioned the three things.
 Play the video again the whole way through.
 Get Sts to compare with their partner, and then check answers.

EXTRA SUPPORT You could pause the video at appropriate places and, in pairs, get Sts to compare orally what they have understood.

- 1 They have four different bins, and signs on the wall of what goes into each bin, so it's very easy to recycle.
- 2 She spent a lot of time with her grandparents when she was growing up. They taught her not to waste anything because they had lived through the war.
- 3 She still rides the bike she got when she was 15.

EXTRA SUPPORT If there's time, you could get Sts to watch again with subtitles, so they can see exactly what they understood / didn't understand. Translate / Explain any new words or phrases.

c Do the questions as a whole-class activity, or put Sts in pairs and then get some feedback.

2 DLOOKING AT LANGUAGE

This exercise focuses on a common feature of spoken English – the use of comment adverbs. Focus on the **Comment adverbs** box and go through it with the class.

Now focus on the task and give Sts time to read extracts 1–7.

Play the video, pausing after each extract to give Sts time to write the missing adverbs.

Check answers.

- 1 actually 2 obviously 3 amazingly 4 generally5 strangely 6 sadly 7 Unfortunately
- 1 We ended up actually filming in 11 countries...
- 2 ...but the stories that I've chosen are universal and, obviously, I spoke to, to people in communities, um, in more countries, um, than we actually filmed in...
- 3 ...and so I sent him the treatment and amazingly he, um, he loved it
- 4 ...but generally, again, he was very shocked, um, by the film and really wanted to get involved.
- 5 ...yes and no, um, strangely enough. Obviously, I had a wonderful DOP – Director of Photography, so, um, he can pretty much make anything look beautiful...
- 6 I did a lot of research, and so sadly, these things were repeatable and, and in every country around the world...
- 7 Unfortunately, what's happened with the way that soft plastic degrades in water is that, um, the pieces become so fragmented...

3 THE CONVERSATION

a Focus on the photo and tell Sts they are going to watch these three people answer a question, which they will see on the screen. Focus on the task and make sure Sts understand what they have to do.

Play the video and pause after the question. Elicit / Explain that *plastic free* = will not be contaminated by plastic because people will have stopped using it.

Then play the video once the whole way through for Sts to circle the correct option in the conclusion.

Check the answer.

EXTRA SUPPORT Before playing the video, go through the listening script and decide if you need to pre-teach / check any vocabulary to help Sts when they listen.

possible but difficult

- I = interviewer, J = Joanne, S = Simon, Sv = Svinat
- I Do you think we will ever be plastic free?
- J That's such a huge topic...
- **S** That's a massive topic.
- J ...isn't it? But actually it's an area we've got to be plastic free ultimately. We've certainly, if we don't, if we're not plastic free, we need to find an alternative. don't we?
- 5 I think, um, businesses particularly perhaps in the food and beverages industry – are already starting. I noticed in a pub the other day, they've changed the straws from plastic to cardboard – sorry, to, to paper – which is a step in the right direction...
- J It's a step, it's a step.
- 5 It's a small step, but it's a step, but at least they're taking notice and doing things like that.
- J Yeah, agreed. I think it's got to be customer-led though, don't you?
- . Yeah.
- Sy Yeah, yeah.
- J We consumers have got to push it.
- Sy Yeah, yeah.
- J Because if we don't demand paper straws and we keep saying actually no we have to have plastic...
- S Yeah absolutely.
- J ...they're going to keep producing plastic.
- S I mean, I don't know about you, but I recycle, it seems like a bag a week of plastic I can't believe how much plastic there is.
- I know, mmm. It's really awful actually.
- Sy Yeah. And it's very hard to be plastic free.
- It is actually.
- S It is.
- J I mean, if you try really hard and I do try hard um, if you go and you shop in supermarkets, it's incredibly hard to...
- Sy Yeah.
- J ...buy organic in non-plastic.
- Sy Everything is wrapped.
- I think there are some businesses now that you can take your plastic items with you to the shop and fill up with goods rather than taking plastic away from – I think that's a good start, but it's such a small thing. It needs to be much bigger.
- Sy But that'd be very difficult on a large scale, I believe.
- 5 It would be a lot it would be difficult because mass consumers wouldn't want to do that. Especially...
- Sy Yeah, no, but if you think about it, eight billion people, three meals a day...yeah, so, food and beverages would be...
- 5 I was reading a story the other day apparently, we sent some plastic to China and they've now sent it back to us in containers saying "Actually, we're not recycling your plastic, you need to, you need to do it where you are rather than sending it to us."
- J Yes, and that gets us onto the other topic: it's not just stopping using new plastic, it's recycling what's already out there, because the the, amount that's out there at the moment is just scary.
- 5 And the amount that's killing whales or getting caught in whales or, or dolphins or fish is just...
- Sy Turtles, yeah.
- J Oh my goodness and did you see, the, you know the Mariana Trench?
- Sy Yeah!
- J The deepest place on the planet...
- **S** It's full of plastic.
- J ...and they found plastic. I mean, that's just so depressing, isn't it?
- **S** It's depressing. So...
- J I think, I think the awareness is there now and that's got to be positive, right?
- Sy Yeah!
- So plastic free, I think there has to be some sort of if you said plastic free five years, that's never going to happen, if you said ten years, that's probably not gonna happen, but if you said maybe twenty years, potentially it could happen, but there has to be new ways of recycling plastic and then not just not using it, that's the hardest thing I suppose.
- Sy I'm sure, I'm sure you guys have heard the fact that there's more plastic in the sea by weight than there are fish.
- J Yes, isn't that awful?
- **S** Yeah, it's very scary!

- J Actually, it's the time frame, I think, is quite significant as well. That actually this has happened really since my grandmother was a child she never had plastic.
- Sy Yeah, we're talking past century.
- J Yeah! Really, less. More like a half-century. I can't remember the exact date, but something like that it's a reasonably short time, and we've really got less than that, a lot less than that to turn it around, so we have to come up with alternatives. But surely we can do that!
- Sy I have some positive news for you.
- S Go on.
- Sy So they have found bacteria that have evolved to digest nylon plastic...
- S Yes, I knew about that.
- Sy ...just naturally. That's amazing!
- J So we could get there.
- S So plastic munchers that can munch plastic is that what you're saying?
- Sy Yes.
- J Yeah.
- S Cool!
- J And you can get plastic bottles I read you can get plastic bottles now that are on sale somewhere in London, one of the museums I think plastic bottles that actually you can then eat the plastic.
- S Oh wow. OK.
- Sy Really?
- J I think that's just so amazing.
- **S** That sounds pretty, that sounds pretty cool.
- J So yes, we think we could be plastic free, it's possible, but...
- Sy But it'd take a lot of work.
- 5 I think it will. Cool.
- S Yeah.
- Focus on the task and give Sts time to read the nine questions, and make sure they understand them.
 Play the video again for Sts to answer the questions.
 Get Sts to compare with a partner, and then play again if necessary.

Check answers.

1 S 2 J 3 J 4 S 5 S 6 Sy 7 J 8 Sy 9 J

EXTRA SUPPORT If there's time, you could get Sts to watch again with subtitles, so they can see exactly what they understood / didn't understand. Translate / Explain any new words or phrases.

- **c** Either do the questions as a whole-class activity, or put Sts in pairs and then get some feedback.
- **d** Focus on the task and give Sts time to read 1–3 and A–G. Play the video for Sts to listen and do the matching task. Get Sts to compare with a partner, and then play again if necessary.

Check answers.

1 E, C 2 A, D 3 B, F, G

- 1 J The deepest place on the planet...
 - S It's full of plastic.
 - J ...and they found plastic. I mean, that's just so depressing, isn't it?
 - S It's depressing. So...
- 2 Sy ...there's more plastic in the sea by weight than there are fish.
 - J Yes, isn't that awful?
 - S Yes, it's very scary!
- 3 J ...plastic bottles that actually you can then eat the plastic.
- S Oh wow.
- Sy Really?
- J I think that's just so amazing.
- 5 That sounds pretty, that sounds pretty cool.

e Put Sts in pairs and give them time to put responses A–G into the appropriate category.

EXTRA SUPPORT Do this as a whole-class activity.

Check answers.

Responding to something positive B, F, G **Responding to something negative** A, C, D, E

EXTRAIDEA Put Sts in groups of three. Sts **A** (book open) read an extract from **d**, Sts **B** and **C** (books closed) respond with an appropriate expression. Make sure they switch roles.

EXTRA CHALLENGE Elicit more possible responses to something positive or negative, e.g.,

+

How / That's fantastic / amazing / really good, etc. What a great idea, etc.

-

How / That's awful / terrible / sad, etc.

What a pity / a shame / a nightmare / bad luck, etc.

f Put Sts in small groups of three if possible. Focus on the questions, and check Sts understand them. Then set a time limit for Sts to discuss them. Monitor and help, and encourage them to respond to what other people say. Get feedback from various groups. You could also tell the class what you think.

Night night

G used to, be used to, get used to

V sleep

 \mathbf{P} /s/ and /z/

Lesson plan

The context of this lesson is several different angles on sleep. At the start of the first half of the lesson, Sts listen to three people who all have some kind of sleep problem. Sentences taken from the listening provide the context for the grammar presentation, which reviews the use of used to to talk about repeated past actions, and introduces be used to and get used to (doing something) to talk about actions or activities that have become, or are becoming, familiar. The pronunciation focus is on the sounds /s/ and /z/ in used to. Sts then read an article about the benefits of segmented sleep (i.e., sleeping for a few hours, waking up for a couple of hours, and going back to sleep), followed by short articles, which they read separately and tell each other about, on what some people do in their waking hours in the middle of the night.

The second half of the lesson starts with a vocabulary focus on words and phrases related to sleep (e.g., yawn, be a light sleeper). This is followed by a listening podcast given by a sleep expert. Finally, the lesson ends with a speaking activity to recycle the new vocabulary.

More materials

For teachers

Photocopiables

Grammar used to, be used to, get used to p.172 Communicative usually, used to, get used to p.203 (instructions p.186)

For students

Workbook 6A

Online Practice 6A

OPTIONAL LEAD-IN – THE QUOTE

Write the quote at the top of p.56 on the board and the name of the person who said it, or get Sts to open their books and read it.

You could tell Sts that Anthony Burgess (1917–1993) is best known for his novel A Clockwork Orange, which was made

Ask Sts what they think the quote means and if they think it's funny. Do they agree with it?

1 GRAMMAR used to, be used to, get used to

- a Do this as a whole-class activity, or put Sts in pairs and then get some feedback.
- Play the audio, pausing after each speaker to give Sts time to answer the questions.

Get Sts to compare with a partner, and then play the audio again if necessary.

Check answers.

Speaker 1 (Carlos) Because his bedroom isn't completely dark. Speaker 2 (Marc) Because he does shift work (one weeknights, the next weekdays).

Speaker 3 (Steph) Because she takes a lot of long-haul flights. None of them have really solved the problem.

① 6.1

(script in the Student Book on pp.126-127)

I = interviewer, C = Carlos, M = Marc, S = Steph

- Why do you have problems sleeping?
- Well, I'm Mexican, but I moved to New York a few years ago when I married an American woman. I've been living here for three years now. I have a lot of problems falling asleep at night because our bedroom just isn't dark enough. I can't get used to sleeping in a bedroom where there's light coming in from the streetlights outside. In Mexico, I always used to sleep in complete darkness because my bedroom window had blinds, and when I went to bed, I used to close the blinds completely. But here in New York, our bedroom window just has curtains, and curtains don't block out the light enough. It takes me a long time to fall asleep at night, and I always wake up more often than I used to do in
- So why don't you just get thicker curtains?
- Because my wife doesn't like sleeping in a completely dark room. She says that she feels claustrophobic if the room is too dark.
- Ah yes, some people do feel like that.
- Why do you have problems sleeping?
- M Well, I'm a police officer, so I have to do shift work, which means I work at night every other week, so I start work at 10 o'clock at night and finish at 6:00 in the morning the following day. The main problem is that my body's used to sleeping at night, not during the day. So it's really hard to get used to being awake all night and trying to work and concentrate when your body is just telling you to go to bed.
- I But isn't it something you eventually get used to?
- M Actually no, because I work during the day for one week and then the next week I work at night – which means that just when my body has gotten used to being awake at night, then I go back to working in the day and then of course I can't get to sleep at night because my body thinks it's going to have to work all night. The other problem is that when I get home after working a night shift, everyone else is just starting to wake up, so that means that it can be really noisy. The neighbors play the radio, and bang doors, and shout to wake their children up. So even though I'm really tired, it's just really hard to get to sleep.
- How many hours do you usually sleep?
- M Before I became a police officer, I used to sleep about eight or nine hours a night, but I think now I probably don't sleep more than six hours.
- 3 Steph
- Why do you have problems sleeping?
- S I have a lot of problems sleeping because of jet lag. I have to travel a lot in my job, and I take a lot of long-haul flights. I fly to New York quite often and I arrive maybe at 6:00 in the evening my time, but when it's only one o'clock in the afternoon in New York. So at 5:00 in the afternoon New York time, I'll be feeling tired and ready for bed because it's my bedtime, but I can't go to sleep because I'm probably still working or having dinner with my American colleagues. Then when I do finally get to bed at, say, midnight, I find that I wake up in the middle of the night because my body thinks that it's morning, because it's still working on UK
- And can you get back to sleep when you wake up?

- 5 No, that's the problem. I can't get back to sleep. And then the next day, when I have meetings, I feel really sleepy. It's very hard to stay awake all day. And just when I'm finally used to being on New York time, then it's time to fly back to the UK. And flying west to east is even worse.
- I Oh! Why's that?
- 5 Because when I get off the plane, it's early morning in the UK. But for me, on New York time, it's the middle of the night. It takes me four or five days to recover from one of those trips.
- I Wow! That must be really difficult for you.
- S Yeah, it is.
- **c 0 6.2** Focus on the six fill-in-the-blank extracts and give Sts time to read them.

Play the audio, pausing after each extract to give Sts time to write. They should fill in each blank with a phrase.

Check answers

1 sleeping in a bedroom
2 sleep in complete darkness
3 sleeping at night
4 being awake
5 sleep about eight or nine
6 being on New York time

① 6.2

Carlos

I can't get used to sleeping in a bedroom where there's light coming in from the streetlights outside.

I always used to sleep in complete darkness.

Marc

The main problem is that my body's used to sleeping at night, not during the day.

It's very hard to get used to being awake all night.

Before I became a police officer, I used to sleep about eight or nine hours a night.

Steph

And just when I'm finally used to being on New York time, then it's time to fly back to the UK.

d Put Sts in pairs to focus on the target grammar. Tell them to look at the highlighted phrases in **c** and answer questions 1–3. Make sure Sts understand *accustomed to* if this is not an L1 cognate.

Check answers.

- **1** b
- 2 be old, etc. = you are like this get old, etc. = you are becoming like this
- 3 We use the base form after *used to* and the *-ing* form after *be / get used to*.
- e Tell Sts to go to **Grammar Bank 6A** on p.142.

Grammar notes

used to / didn't use to + base form

At this level, Sts should be confident about using *used* to (do something) to talk about past habits. They may still make mistakes with usage, like using *l use to...* instead of *l usually...* to describe a present habit, which can cause misunderstanding, as a listener may understand *l used* to... (i.e., a past habit). Sts may also make mistakes with form, e.g., *l didn't used to...*

• Rule 2: would

Remind Sts of the contraction of would to 'd, i.e., in example sentence 2, We'd buy them every morning...

be used to / get used to + gerund

These structures are introduced for the first time. Their similarity in form to *used to* means that they sometimes get mixed up in Sts' minds.

A very common mistake is to use these structures with the base form instead of the gerund (e.g., I'm used to wake up early). Point out to Sts that to here is a preposition, and can be followed by either a gerund or a noun (e.g., I'm used to living in London now; I'm used to the weather here now).

The meaning of be used to doing something may not be immediately obvious to Sts. A formal equivalent would be be accustomed to doing something.

You may also want to point out that the difference between *be used to* and *get used to* is like the difference between *be angry* and *get angry*, and that *get* here = *become*.

Focus on the example sentences for **used to / didn't use to + base form** and play audio **① 6.3** for Sts to listen and repeat. Encourage them to copy the rhythm. Then go through the rules with the class.

Repeat for **be used to / get used to + gerund 6.4**.

Now focus on the exercises and get Sts to do them individually or in pairs.

If they do them individually, get them to compare with a partner. Check answers, getting Sts to read the full sentences.

- 1 X used to play
- ased to play
- 2 X couldn't get used to eating
- 3 🗸

а

- 4 🗸
- 5 🗸
- 6 X used to have / had
- 7 X I usually get up
- 8 🗸
- 9 X to get used to living
- 10 🗸

b

- 1 When Luis started his first job, he couldn't **get used to getting up** at 6 a.m.
- 2 You used to have long hair, didn't you?
- 3 Isabelle **used to rent** an apartment when she was in college, but now she has a house of her own.
- 4 When we were children, we **used to spend** all day playing soccer in the park.
- 5 Jasmine has been a nurse all her life, so she is used to working nights.
- 6 I've never worn glasses before, but now I'll have to **get used to wearing** them.
- **7** Reiko is an only child. She **isn't used to sharing** her things.
- 8 Although I've lived in Brazil for years, I've never **got used to having** dinner at nine or ten o'clock at night.
- 9 I didn't use to like spinach, but now I love it.
- 10 If you want to lose weight, then you'll have to **get used to** eating less.

Tell Sts to go back to the main lesson 6A.

EXTRA SUPPORT If you think Sts need more practice, you may want to give them the **Grammar** photocopiable activity at this point.

f This exercise recycles the grammar orally. Put Sts in pairs and get them to discuss 1–3, encouraging them to give as much information as possible.

Get some feedback.

EXTRA SUPPORT Demonstrate the activity by answering some of the questions yourself.

2 PRONUNCIATION /s/ and /z/

Pronunciation notes

At lower levels, Sts will have been exposed to the sounds /s/ and /z/, especially in plural noun endings and third person verb endings; however, the focus will have been more on recognizing when es = /Iz/, as in *pieces*, or just /z/, as in *lives*.

Although the difference between these two sounds is small, there are pairs of words where the only difference is whether there is a /s/ or /z/ sound, and this section raises awareness of the comprehension problems that might occur if Sts don't discriminate successfully between the sounds when they hear them, or if they don't produce them precisely.

Sts start by focusing on the difference in meaning between *used to* with /s/, e.g., *We used to live in the country*, and *used to* with /z/, e.g., *It's used to make furniture*. They then practice final /s/ or final /z/ sounds in pairs of words with very different meanings, and finally they practice pronouncing specific words accurately.

a **①** 6.5 Focus on the task.

Play the audio once the whole way through for Sts just to listen.

① 6.5

See sentences in the Student Book on p.56

Now ask Sts to identify the sentence in which *used* is pronounced differently, and then to explain the difference in meaning.

3 is pronounced /yuzd tə/ (= this is what we use it for), but 1 and 2 are pronounced /yustə/ (1 = past habit, 2 = get accustomed to).

b (3) 6.6 Focus on the list of words and make sure Sts know the different meanings in each pair.

Play the audio once the whole way through for Sts to listen and repeat.

① 6.6

See words in the Student Book on p.56

EXTRA CHALLENGE You might want to point out that there are a few words where the difference in pronunciation between /s/ and /z/ marks the difference between the noun and the verb, e.g., use/s/= noun, use/z/= verb. Other examples are abuse, excuse, and advice / advise.

EXTRA SUPPORT Put Sts in pairs and get them to practice saying all the words.

c **② 6.7** Focus on the instructions and make sure Sts understand that in sentences 1–4, the extra information will help them figure out which word they are hearing, but that in 5–8 both meanings would fit the context, so they have to really concentrate on the sounds.

Play the audio for Sts to listen to the sentences and choose which word from **b** they hear.

Get Sts to compare with a partner, and then check answers.

1 a 2 b 3 a 4 b 5 a 6 a 7 b 8 b

① 6.7

- 1 Pajamas should always be loose, never tight.
- 2 There was a real buzz when she arrived.
- 3 Who's taking this course?
- 4 She has nice eyes.
- 5 Are we going to have a race?
- 6 They made peace.
- 7 The **prize** was \$100.
- 8 We saw the plays last week.
- **d** Put Sts in pairs, **A** and **B**. For each pair of words, Sts **A** say one of the words, and Sts **B** have to say if they heard word *a* or word *b*. Then Sts switch roles.

EXTRA SUPPORT If these sounds are difficult for your Sts, it will help to show them the mouth position. You could model this yourself or use the Sound Bank videos on the *Teacher Resource Center*.

3 READING using contextual clues

a Focus on the task and either read the title and first paragraph as a class, or give Sts time to do it alone. Elicit what *segmented sleep* is.

It is a sleep pattern when you go to bed, then wake up for a few hours during the night, then go back to sleep again.

b Tell Sts to read the whole article and to answer questions 1–3.

Get Sts to compare with a partner, and then check answers.

EXTRA SUPPORT Before Sts read the article, check whether you need to pre-teach any vocabulary.

- 1 Meditate, think about vivid dreams, visit sick family, do housework, steal from the neighbors
- **2** Yes, doctors thought it had medical benefits. And people thought it was a good thing because it was a time when they could do whatever they wanted, undisturbed.
- **3** Because of artificial light

Help with any vocabulary problems that come up.

c Focus on the task and give Sts time to read Brennan's text and to answer the two questions. Tell them not to worry about the blanks.

Get Sts to compare with a partner, and then check answers.

EXTRA SUPPORT Before Sts read the text, check whether you need to pre-teach any vocabulary.

- 1 Three or four hours
- **2** He takes photographs in San Francisco, frames his photos, grades students' work, watches a movie, runs.
- **d** Tell Sts to read the text again and fill in blanks 1–9. Get Sts to compare with a partner, and then check answers.

1 used 2 between 3 gotten 4 would 5 light 6 myself 7 windy 8 leave 9 ended

Help with any vocabulary problems that come up.

e Focus on the task and get Sts, in pairs, to tell each other why Brennan mentioned each item in the list.

EXTRA CHALLENGE You could get Sts to cover the text and look at the words and phrases in the list, or write them on the board and get Sts to close their books.

Get feedback for each item.

the sun: When he lived in Bolivia, the people used to follow the patterns of **the sun**, i.e., go to bed when it is dark and get up when it got light again.

100 pages: He would sometimes read **100 pages** of a book between midnight and 3:00 a.m.

one bedroom: He and his wife lived in a **one-bedroom** apartment in San Francisco.

the woods: He sometimes went to **the woods** in the middle of the night.

Angel Island: One of his favorite photos is of **Angel Island**. grading: He is a teacher, so has to **grade** students' work. the street corner: He would meet his running partner at the **street corner** and run for an hour.

young kids: He has **young kids**, who depend on him, so he can't follow his sleep pattern.

Finally, help with any new vocabulary, and elicit or model the pronunciation.

f Do this as a whole-class activity. You could tell the class what you think you would do.

Elicit whether Sts think segmented sleep is generally a good or a bad idea.

4 VOCABULARY sleep

a Ask Sts whether they think that men yawn more than women, or the other way round. Tell Sts they are going to read some facts about sleep.

Give Sts time to read all the facts.

Find out which fact(s) Sts found the most surprising and if they already knew some of them.

b Put Sts in pairs and tell them to look at the **bold** words in **a**. Get Sts to decide what part of speech they are, and then figure out what they mean from the context.

Check answers, either explaining in English, translating into Sts'L1, or getting Sts to check in their dictionaries. Elicit or model pronunciation.

yawn /yɔn/ = open your mouth wide and breathe in deeply through it, usually because you are tired or bored nap /næp/ = a short sleep, especially during the day sleepy /'slipi/ = needing sleep; ready to go to sleep snore /snor/ = breathe noisily through your nose and mouth while you are asleep

blankets /'blæŋkəts/ = large covers, often made of wool, used especially on beds to keep people warm

sheets $/\int it s/ = large$ pieces of thin cloth used on a bed to lie on or lie under

pillow /'pɪloʊ/ = a square or rectangular piece of cloth filled with soft material, used to rest your head on in bed comforter /'kʌmfərtər/ = a type of thick cover for a bed insomnia /ɪn'samniə/ = the condition of being unable to sleep sleeping pills /'slipɪŋ pɪlz/ = pills containing a drug that helps you to sleep

c Tell Sts that the words and phrases in the list are all related to sleep. In pairs, they must try to figure out what they think they mean. Tell them to use individual words or parts of words in the phrases to help them.

Check answers, either explaining in English, translating into Sts' L1, or getting Sts to check in their dictionaries. Elicit or model pronunciation. Point out that we can also say be a heavy sleeper. You could tell Sts that people sometimes say sleep like a baby instead of sleep like a log.

be a light sleeper = be easily woken up
fall asleep = go / get to sleep
be fast asleep = be sleeping deeply
have nightmares = have unpleasant or frightening dreams
keep you awake = make you stay awake
oversleep = sleep longer than you intended
set the alarm = prepare or arrange the alarm clock so that it is
ready to wake you up at the time you need
sleep like a log = sleep very well, sleep deeply
sleepwalk = walk around while you are asleep

d Vocabulary race Put Sts in pairs. Focus on the task and the example word (*sleepy*). Elicit / Explain the difference between *sleepy* and *tired*. Then demonstrate the activity, pointing out that the example word *sleepy* comes from the text in **a**.

Say *Go* and wait for the first finishing pair to put their hands up. Then stop the activity.

e **① 6.8** Play the audio for Sts to listen and check. Check answers and make sure Sts understand all the words and phrases.

2 yawn 3 pillow 4 comforter 5 sheets, blankets
6 insomnia 7 sleeping pills 8 snore 9 nap 10 sleeps like a log 11 light sleeper 12 have nightmares 13 keep you awake 14 fast asleep 15 sleepwalk 16 set the alarm
17 oversleep 18 fall asleep

1 6.8

- 1 Most people start feeling sleepy at around 11:00 p.m.
- 2 When people are tired, they often open their mouth and yawn.
- 3 When they get into bed, they put their head on the pillow.
- 4 In bed, many people sleep under a thick comforter filled with feathers or synthetic material.
- 5 Other people prefer to sleep under sheets and blankets.
- 6 Some people can't sleep because they suffer from insomnia.

- 7 People sometimes have to take sleeping pills to help them go to sleep.
- 8 Some people who are asleep make a loud noise when they breathe, i.e., they snore.
- 9 In hot countries, it's common to take a short nap in the afternoon.
- 10 A person who sleeps well "sleeps like a log."
- 11 Someone who doesn't sleep very deeply is a light sleeper.
- 12 Some children have nightmares if they watch scary movies before bedtime.
- 13 If you drink coffee in the evening, it may keep you awake.
- 14 In the middle of the night, most people are fast asleep.
- 15 As many as 15% of people sleepwalk during the night, getting out of bed and even getting dressed or eating.
- 16 When people need to get up early, they often set the alarm.
- 17 If you don't hear your alarm, you might oversleep.
- 18 According to one study, 4.7% of Americans fall asleep while driving.

Finally, ask the pair who finished first how many answers they got correct. Then find out if any other pairs got more correct answers.

EXTRA SUPPORT Get Sts to cover the words in the right-hand column, and then to try to remember them by reading sentences 1–18 again and saying the missing words from memory. Alternatively, if there's time, you could quickly elicit the words from the whole class to wrap up the activity.

5 LISTENING understanding reasons

a Focus on the task and make sure Sts know what a podcast /'pqdkæst/ is (= a digital audio file that can be downloaded or streamed from the internet and played on a computer, smartphone, tablet, etc.). Explain that they're going to think about what a sleep expert might say about a good bedtime routine.

Now put Sts in pairs and get them to discuss how to fill in the blanks in 1–8. You might want to point out that all the missing words are nouns except for 7, which is a number. Tell Sts <u>not</u> to write the words in yet.

b 0 6.9 Play the audio once the whole way through for Sts to listen and fill in the blanks in 1–8 in **a**.

Get Sts to compare with a partner, and then check answers. Find out if Sts had guessed any correctly.

EXTRA SUPPORT Read through the script and decide if you need to pre-teach any new vocabulary before Sts listen.

1 bedroom 2 materials 3 pillows 4 window 5 dinner 6 coffee 7 9.5 8 read a book

① 6.9

(script in the Student Book on p.127)

I know a lot about sleep. I've been involved in sleep research for over 36 years. I call myself a sleep expert, and I think that if you are going to give advice about sleep, you should follow your own rules. So here are some things you should know about my sleep habits.

Number 1: I sleep in a different bedroom from my partner. Everyone should sleep alone. It's much better, if you can, to have your own room. You can wake refreshed, rather than be angry because your partner snored all night. My partner wasn't offended when I suggested we had separate rooms. In fact, she found she

slept much better. Apparently, I make funny noises in my sleep.

Number 2: I sleep under natural materials.

I wouldn't dream of getting into a bed made with hot, sweaty, manmade fibers. If you're really hot, it's hard to fall asleep or stay asleep. This is why we turn over at night – not just to relieve pressure, but to find a cool spot. To sleep well, we need to lose one degree of body temperature, and cotton is excellent at keeping us cool.

Number 3: I'm obsessive about pillows.

Pillows are really necessary for good sleep. It's essential that your body is in the right position, and a pillow should fill the gap between your shoulder and neck, to keep the neck and spine aligned when you lie on your side. I have two pillows because I'm tall and that works for me, but if one pillow holds you in the correct position, that's fine, too. I wash my pillows every six months and dry them outside.

Number 4: I sleep with the window open.

Fresh air is good for sleep, and a build-up of carbon dioxide disturbs it. It's the warmth under the comforter that's important, not the warmth of the room. So keep your bedroom door open, and open the window at least a centimeter every night, all year round. Even if it's minus 5 degrees, I keep the window open, and curl up with a hot-water bottle.

Number 5: I don't have dinner late.

I prefer to eat before 7 p.m. If you have a large meal too close to bedtime, your body will still be working to digest it, and not resting. Eating your main meal three or four hours before bed is ideal.

Number 6: I drink coffee in the evenings.

After dinner in a restaurant, I will happily order an espresso. Many people are insensitive to caffeine. Unless you know that you are sensitive to caffeine, it's actually the worrying that you've drunk caffeine that keeps you awake, not the caffeine itself.

Number 7: I need 9 and a half hours of sleep.

It's a myth that you need an average of eight hours of sleep. Sleep need is genetic – some people might need four hours, others eleven. The right amount of sleep for you is something you can figure out based on how many hours you need to feel alert during the day. That figure stays the same for you throughout your life. I always wake up at the same time early every morning, so to get the amount of sleep I need, I know I need to be in bed by 9:30 p.m.

Number 8: I read a book before going to sleep.

Everyone should have a way to relax before going to sleep. I read a non-thrilling book, often short stories, or a book with short chapters. You don't want something where every chapter ends on a cliffhanger, because that makes you want to read on.

Now ask Sts if they are surprised by any of the things Dr. Neil Stanley does, and elicit some answers.

Finally, elicit what kind of person they think Dr. Neil Stanley is (e.g., *picky*, *rich*, *annoying*, etc.). You could tell the class what you think, too.

c Tell Sts they are going to listen to the podcast again and this time they need to complete Dr. Stanley's reasons for his bedtime routine. Point out that reasons 1–8 here are related to sentences 1–8 in **a**.

Play the audio again, pausing after each prompt to give Sts time to write.

Get Sts to compare with a partner, and then play the audio again if necessary.

Check answers.

- 1 get disturbed / have to listen to your partner snoring.
- 2 you're really hot, and cotton is cooler.
- 3 sleep in the right position.
- 4 fresh air, even if it's cold outside.
- 5 will still be digesting the meal when you go to bed.
- 6 affected by caffeine.
- 7 that's right for him; everybody needs a different amount.
- **8** relaxing before going to sleep.

EXTRA CHALLENGE You could focus on some of the language related to sleep problems from the podcast, e.g., sweaty man-made fibers, fill the gap, curl up with a hot-water bottle, insensitive to caffeine, feel alert, a cliffhanger, etc.

EXTRA SUPPORT If there's time, you could get Sts to listen again with the script on *p.127*, so they can see exactly what they understood / didn't understand. Translate / Explain any new words or phrases.

d Give Sts time to look at the list of completed rules in a and check any they usually do. (If you think that Sts might not want to give personal information, tell them just to check any that they are comfortable with.) They could underline the ones they would like to be able to do.
Now put Sts in pairs and get them to compare their lists.
Find out if any Sts already follow some of Dr. Stanley's rules, and if there are any they would like to be able to do.

You could tell the class about your own sleeping habits.

6 SPEAKING

Focus on the task and the questions. Give Sts time to read through them, and check they know all the vocabulary, e.g., *blinds*, *recurring dreams*, etc.

Put Sts in pairs, **A** and **B**. Sts **A** ask Sts **B** the green questions, and Sts **B** ask Sts **A** the red ones. Encourage Sts to ask for and give plenty of information in their answers. If you have time, you could ask Sts to return the questions with *What about you?*

Monitor and help while Sts ask and answer the questions. Help with any general vocabulary problems that come up. Get some feedback from various pairs.

6B Music to my ears

G gerunds and infinitives

V music

words from other languages

Lesson plan

The topic of this lesson is music and how it affects our emotions. In the first half of the lesson, Sts listen to an interview with a music psychologist, who explains why we listen to music and how music can affect us emotionally. Sts then talk about what kinds of music they listen to when they are in certain moods. The lesson continues with a grammar focus on the uses of gerunds and infinitives. Sts review the basic rules about when to use a gerund or an infinitive after a verb, and then learn about certain verbs (e.g., remember, try) that can be followed by either a gerund or an infinitive, but with a change in meaning. The vocabulary and pronunciation focus is on words related to music, including "borrowed" words such as cello, choir, and ballet, and on other foreign words that are used in English.

The second half of the lesson begins with a text about some research on the importance of finding the right music for the right task. Sts then read what four surgeons say about playing music while they work. This is followed by a speaking activity in which Sts discuss some statements about music. The lesson ends with a documentary about pianist Isata Kanneh-Mason and her large family, all of whom are very talented musicians.

More materials

For teachers

Photocopiables

Grammar gerunds and infinitives p.173 Communicative Gerund or infinitive? p.204 (instructions p.186)

Teacher Resource Center

Video Music in the family

For students

Workbook 6B

Online Practice 6B

OPTIONAL LEAD-IN – THE QUOTE

Write the quote at the top of *p.60* on the board and the name of the person who said it, or get Sts to open their books and read it.

You could tell Sts that G.K. Chesterton (1874–1936) is probably best known for his series about the priest-detective Father Brown, who appeared in 50 stories.

Ask Sts if they agree with the quote.

- **1 LISTENING & SPEAKING** understanding a talk (explanations and examples)
- **a** Put Sts in pairs and get them to ask and answer the questions, giving as much information as possible. You could demonstrate the activity by telling Sts about yourself.

Get some feedback for each question from various Sts.

EXTRA SUPPORT Before Sts start talking in pairs, elicit different types of music, e.g., *classical*, *hip-hop*, *rap*, *reggae*, *jazz*, etc.

b ② 6.10 Tell Sts that they are going to listen to the music psychologist John Sloboda talking about why we listen to music. Point out that he is the author of the book in the photo. Focus on the task and tell Sts that the first time they listen, they should try to complete reasons and examples 1–3 with key words or phrases. They will then compare notes with a partner and listen a second time. Make sure Sts know the meaning of *intensify*.

Play the audio once the whole way through and give Sts time to write their notes. You could pause after each reason and example is given.

EXTRA SUPPORT Read through the script and decide if you need to pre-teach any new vocabulary before Sts listen.

① 6.10

(script in the Student Book on p.127)

I think it's very interesting that human beings are the only animals which listen to music for pleasure. A lot of research has been done to find out why we listen to music, and there seem to be three main reasons. Firstly, we listen to music to make us remember important moments in the past, for example, when we met someone for the first time. Think of Humphrey Bogart in the film Casablanca saying, "Darling, they're playing our song." When we hear a certain piece of music, we remember hearing it for the first time in some very special circumstances. Obviously, this music varies from person to person. Secondly, we listen to music to help us to change activities. If we want to go from one activity to another, we often use music to help us make the change. For example, we might play a certain kind of music to prepare us to go out in the evening, or we might play another kind of music to relax us when we get home from work. That's mainly why people listen to music in cars, and they often listen to one kind of music when they're going to work and another kind when they're coming home. The same is true of people on buses and trains.

The third reason why we listen to music is to intensify the emotion that we're feeling. For example, if we're feeling sad, sometimes we want to get even sadder, so we play sad music. Or we're feeling angry and we want to intensify the anger, then we play angry music. Or when we're planning a romantic dinner, we lay the table, we light candles, and then we think, "What music would make this even more romantic?"

EXTRA SUPPORT Focus on the task and tell Sts that they will be listening to the audio twice: the first time they listen, they should try to complete sentences 1–3 with a phrase. The second time, they should try to listen for at least one example for 1–3.

Play the audio and then check answers for reasons 1-3.

- 1 remember important moments in the past
- 2 change activities
- 3 the emotion that we're feeling

Then play the audio again for Sts to listen to the examples.

- **c** Get Sts to compare with a partner, and then play the audio again for Sts to add any extra information. Check answers.
- 1 to make us **remember important moments in the past**, e.g., when we met someone for the first time (like Humphrey Bogart in *Casablanca* saying, "Darling, they're playing our song.").
- 2 to help us to **change activities**, e.g., to prepare us to go out in the evening, to relax us when we get home from work.
- 3 to intensify **the emotion that we're feeling**, e.g., if we're feeling sad, we want to get sadder; if we're feeling angry, we want to intensify the anger; if we're having a romantic dinner, we use music to make it more romantic.

EXTRA SUPPORT If there's time, you could get Sts to listen again with the script on *p.127*, so they can see exactly what they understood / didn't understand. Translate / Explain any new words or phrases.

- **d** Put Sts in pairs and give them time to discuss the two questions.
 - Elicit times Sts listen to music for each of the three reasons given in the interview, as well as the various kinds of music they listen to.
- **e ① 6.11** Focus on the task and the four pieces of music. Ask Sts if they know any of the music. Point out that 4 is a piece from a movie soundtrack, and ask Sts if they have heard of or seen the movie.
 - Now play the audio, pausing after each piece of music, and ask Sts how it makes them feel.

(1) 6.11

See the four pieces of music in the Student Book on p.60

EXTRA SUPPORT Before playing the music extracts, elicit from Sts how music can make you feel, e.g., happy, sad, angry, frightened, etc. Write all the adjectives they suggest on the board. Then play each piece of music one at a time.

f **① 6.12** Focus on the task and give Sts time to look at the incomplete notes. Make sure they understand the meaning of the noun *pitch* in music (= how high or low a sound is, especially a musical note). Explain that the purpose of the activity is to try to get as much information as they can in one listening. Point out that in the third section (*Emotions related to pieces of music*), they should be looking for the emotion word / how you feel (*sad*, etc.). Play the audio, pausing between each section to give Sts time to complete their notes (see *** in script 6.12). Get Sts to compare with a partner. If Sts really need to listen again, play the audio a second time.

Check answers. You might want to remind Sts in answer 4, under *Emotions related to pieces of music*, of the difference between *terrifying*, which they heard on the audio (...the music makes it absolutely terrifying), and the answer terrified, which is how the music makes people feel.

EXTRA SUPPORT Read through the script and decide if you need to pre-teach any new vocabulary before Sts listen.

The human voice:

- 1 happy = faster, higher
- 2 sad = more slowly, lower
- 3 angry = raise, shout

Music copies the human voice:

- 1 faster, high-pitched
- 2 slow, falling
- 3 loud, irregular

Emotions related to pieces of music:

- 1 happy
- 2 angry
- 3 sad
- 4 terrified

(1) 6.12

(script in the Student Book on p.127)

Part 2

Let's take three important human emotions: happiness, sadness, and anger. When people are happy, they speak faster and their voice is higher. When they are sad, they speak more slowly and their voice is lower, and when people are angry, they raise their voices or shout. Babies can tell whether their mother is happy or not simply by the sound of her voice, not by her words.

What music does is it copies this, and it produces the same emotions. So faster, higher-pitched music will sound happy. Slow music with lots of falling pitches will sound sad. Loud music with irregular rhythms will sound angry. It doesn't matter how good or bad the music is, if it has these characteristics, it will make you experience this emotion.

*. ***

Let me give you some examples. For happy, for example, the first movement of Beethoven's *Seventh Symphony*. For angry, say *Mars*, from *The Planets* by Holst. And for sad, something like Albinoni's *Adagio for Strings*.

Of course, the people who exploit this most are the people who write film soundtracks. They can take a scene which visually has no emotion and they can make the scene either scary or calm or happy, just by the music they write to go with it. Think of the music in the shower scene in Hitchcock's film *Psycho*. All you can see is a woman having a shower, but the music makes it absolutely terrifying.

EXTRA SUPPORT If there's time, you could get Sts to listen again with the script on *p.127*, so they can see exactly what they understood / didn't understand. Translate / Explain any new words or phrases.

g Focus on the questions and example. Then put Sts in pairs and set a time limit for Sts to go through them and compare answers and choices of music. Encourage Sts to specify not just the kind of music they would play, but also the name of the artist, and the song or piece of music. Monitor and help while Sts do the task.
Help with any general vocabulary problems that come up. Get some feedback from individual Sts.

EXTRA IDEA If Sts have examples of music on their phones that they would listen to in any of these situations, you could get them to play a short extract for the class and see if they agree.

2 GRAMMAR gerunds and infinitives

a Focus on the task and extracts 1–3 and give Sts a couple of minutes to put the verbs into the infinitive (with *to*), the base form (without *to*), or the gerund.

Get them to compare with a partner.

b 0 6.13 Now play the audio for Sts to listen and check. Check answers.

1 remember 2 hearing 3 to go, make

① 6.13

- 1 Firstly, we listen to music to make us remember important moments in the past.
- 2 When we hear a certain piece of music, we remember hearing it for the first time...
- 3 If we want to go from one activity to another, we often use music to help us make the change.
- c This exercise introduces a new grammar point, i.e., that certain verbs can use either the gerund or the infinitive, but that the meaning changes depending on which form is used.

 Focus on the task and give Sts time to try and figure out the difference between the two sentences.

 Check answers.

A 2 **B** 1

d Tell Sts to go to **Grammar Bank 6B** on *p.143*.

Grammar notes

Sts have previously learned about the use of gerunds, infinitives (with to), and base forms (without to) after certain verbs. Here they review and expand their knowledge of verbs that can take the gerund and those that take the infinitive or base form – something that even the most advanced Sts make mistakes with. They then learn to use verbs that can take either form, but with a change in meaning.

Verbs followed by the gerund, the infinitive, or the base form

• Rules 1-5

A full list of the most common verbs that take the gerund, base form, or infinitive is included in the **Appendix – Verb patterns: verbs followed by the gerund, infinitive, or base form** on *p.164*. After reminding Sts of the three verb patterns (rules 1–4), take a few minutes to go through the **Appendix** and make sure Sts know the meaning of the verbs. You could ask Sts to review the three groups as self-study and test them on the material.

• Rule 4: make and let

Highlight that the verb form following *make* depends on whether the sentence is active or passive. In the passive, *make* is followed by the infinitive with *to*. Compare:

They **made** us **wear** a uniform at school.

We were made to wear a uniform at school.

Verbs that can be followed by the gerund or infinitive with a change in meaning

This rule for verbs where the meaning changes will be new to most Sts. In Sts'L1, some of these concepts may be covered by using two different verbs, so if you know your Sts'L1, you can use it to make the meaning clear.

- **Rule 3:** *try* + gerund is often used in advice, e.g., *Why don't you try changing the battery?*
- Rule 4: with need to do / needs doing, highlight that needs doing is an alternative to a passive construction, e.g., The house needs painting / to be painted.

Focus on the example sentences for **verbs followed by the gerund, the infinitive, or the base form** and play audio **① 6.14** for Sts to listen and repeat. Encourage them to copy the rhythm.

Then go through the rules with the class.

Now focus on the *like*, *love*, *hate*, and *prefer* box and go through it with the class. You could give Sts the additional example: *I prefer walking to driving*. (general) *You don't need to give me a ride to the station*. *I prefer to walk*. (specific)

Repeat for verbs that can be followed by the gerund or infinitive with a change in meaning **①** 6.15.

Focus on the exercises and get Sts to do them individually or in pairs.

If they do them individually, get them to compare with a partner. Check answers, getting Sts to read the full sentences.

a

- 1 I suggest **taking** a taxi to the airport tomorrow.
- 2 Even though the snow was really deep, we managed **to drive** to the local store and back.
- 3 We'd better **do** some shopping...
- 4 I'm very impatient. I can't stand waiting in lines.
- 5 I was exhausted, and a young man offered to carry my bags.
- 6 My parents used to make me clean my room.
- 7 We threatened **to call** the police if the boys didn't stop throwing stones.
- **8** Do you feel like **coming** to the gym with me?
- 9 I'd prefer to eat out instead of getting takeout.
- 10 I don't mind working late tonight if you want me to.

b

1 seeing 2 to call 3 taking 4 locking 5 to turn

6 painting 7 to send 8 to reach

Tell Sts to go back to the main lesson 6B.

EXTRA SUPPORT If you think Sts need more practice, you may want to give them the **Grammar** photocopiable activity at this point.

e Put Sts in pairs for this oral grammar practice activity and focus on the task. Give Sts time to think and plan what they are going to say, before getting them to speak. Monitor and help Sts, correcting any errors with gerunds and infinitives.

Get some feedback.

3 VOCABULARY & PRONUNCIATION music; words from other languages

a ① 6.16 Tell Sts they are going to hear some musical extracts and they have to match them to the words in the two lists, *instruments* or *musicians*.

Play the audio once or twice as necessary.

① 6.16

(sounds for the following:)

- 1 a cello
- 2 drums
- 3 a bass guitar
- 4 a saxophone
- 5 a flute
- 6 a kevboard
- 7 a violin
- 8 a conductor
- 9 a choir
- 10 a soprano
- 11 an orchestra

b 0 6.17 Now play the audio for Sts to listen and check. Check answers.

① 6.17

- 1 (sound effects) a cello
- 2 (sound effects) drums
- 3 (sound effects) a bass guitar
- 4 (sound effects) a saxophone
- 5 (sound effects) a flute
- 6 (sound effects) a keyboard
- 7 (sound effects) a violin
- 8 (sound effects) a conductor
- 9 (sound effects) a choir
- 10 (sound effects) a soprano
- 11 (sound effects) an orchestra

Now either use the audio to drill the pronunciation of the words, or model and drill them yourself. Give further practice of any words your Sts find difficult to pronounce. Put Sts in pairs and get them to practice saying the words. Give Sts, in their pairs, a few minutes to think of any other words they know for instruments and musicians. Elicit answers on the board in two columns headed INSTRUMENTS and MUSICIANS. Get Sts to spell the words, and then elicit / model pronunciation where necessary.

Possible suggestions

Instruments: trumpet, triangle, recorder, harp, harmonica, banjo, trombone, clarinet, organ, etc.

Musicians: cellist, drummer, bass guitarist, pianist, violinist, keyboard player, saxophonist, rapper, tenor, singer-songwriter, composer, lead singer, band, etc.

Finally, find out if Sts can play any of the instruments mentioned, or if they sing.

Pronunciation notes

English has borrowed many words from other languages. Some of them have been anglicized, e.g., boeuf (French) to beef. Others are unchanged, e.g., cello. Where English uses a foreign word, the consonants are often pronounced in a way that is similar to the language of origin, e.g., in cello the c is pronounced $/t\int/-$ similar to the Italian pronunciation. On the other hand, vowels are usually anglicized, e.g., the final o in cello is pronounced /ov/, as in English.

Note: in borrowed French words that include the letters en, e.g., genre, the vowel is pronounced in a similar way to French, and sounds like the o in on /an/.

c Focus on the **Foreign words that are used in English** box and go through it with the class.

Now put Sts in pairs and tell them to look at all the words in the *Borrowed from...* chart, try to say them to each other using an "English" pronunciation, and underline the stressed syllable.

d ① 6.18 Play the audio for Sts to listen and check. Check answers.

con<u>cer</u>to <u>mezzo-sopra</u>no <u>cho</u>rus <u>rhy</u>thm <u>sym</u>phony ba<u>llet en</u>core <u>gen</u>re

(1) 6.18

See words in the Student Book on p.61

Now play the audio again, pausing after each group of words. Elicit how the pink letters are pronounced. Refer Sts to the phonetics for each word.

The second letter c in *concerto* is pronounced $t \int$.

The letters zz in mezzo are pronounced /ts/.

The letters ch in chorus are pronounced /k/.

The letters rhy in rhythm are pronounced /rɪ/.

The letters ph in symphony are pronounced f.

The letters et in ballet are pronounced /eɪ/.

The letters *en* in *encore* are pronounced /aŋ/.

The letters gen in genre are pronounced /3an/.

Play the audio again, pausing after each group of words for Sts to listen and repeat.

Then repeat the activity, eliciting responses from individual Sts.

- e Focus on the task and point out that these words are not related to music. You might want to highlight that Sts have seen a lot of these words in previous lessons.
 Put Sts in pairs, get them to say the words to each other using an "English" pronunciation if possible, and then guess their origin. Tell Sts that there are six words in each group.
 Say each word in turn and ask Sts which language they come from and their meaning. Elicit or model pronunciation as necessary.
- **f (3) 6.19** Now play the audio for Sts to find out which language the words come from.

Check answers.

① 6.19 From Italian

barista, cappuccino, graffiti, macchiato, paparazzi,

villa

From Greek architecture, hypochondriac, microphone,

philosophy, psychic, psychologist

From French bouquet, chauffeur, chef, chic, croissant, fiancé

Play the audio again, pausing after each group of words for Sts to listen and repeat.

Then repeat the activity, eliciting responses from individual Sts.

Finally, give Sts time to practice saying them.

g Do this as a whole-class activity.

EXTRA IDEA You might want to extend the speaking practice by asking more questions using words from other languages, e.g., Have you ever been to see a live performance of a ballet? Do you know anyone who can play the cello? How long should people be with their fiancé / fiancée before getting married? When was the last time you bought someone a bouquet of flowers? etc. With a strong class, Sts could write and ask their own questions.

4 READING scanning across several texts

- **a** Do this as a whole-class activity. You could get a show of hands for how many Sts in class listen to music when working or studying. Elicit whether any Sts never listen to music in these situations.
- **b** Focus on the task and then set a short time limit for Sts to read the article once and choose the best summary for the results of the research mentioned. Tell them not to worry about the blanks.

Check the answer. Focus on paragraph 3 and elicit the difference between what the research calls divergent thinking (thinking creatively, spontaneously coming up with new ideas) and convergent thinking (doing problem-solving, using logic to solve existing problems).

EXTRA SUPPORT Before Sts read the article the first time, check whether you need to pre-teach any vocabulary.

c Quickly go through phrases A–F, checking Sts know the meaning of all the vocabulary, e.g., stimulate, mood, uplifting, etc.

Now get Sts to read the article again and fill in blanks 1–6. Get Sts to compare with a partner, and then check answers.

1 B 2 F 3 D 4 A 5 C 6 E

Help with any vocabulary problems that come up.

- **d** Do this as a whole-class activity and elicit opinions from various Sts
- **e** Focus on the task. Put Sts in pairs and get them to look at the photo and answer questions 1–2.
 - Get some feedback from various pairs. For question 1, you could get a show of hands for Sts' opinions. For question 2, you could elicit all the advantages and disadvantages onto the board to help Sts with f.
- **f** Focus on the first part of the task, and before Sts read the article, you could focus on the four different surgeons and check Sts know what kind of surgery they do.

Give Sts time to read the article to check their answers to e.

Elicit whether the article mentioned any of the points Sts talked about in e.

Now focus on the second part of the task. Elicit / Explain the meaning of general consensus /'dzenrəl kən'sensəs/ (= the opinion that most or all members of a group agree with). Then ask what the general consensus is regarding playing music while operating.

EXTRA SUPPORT Before Sts read the article the first time, check whether you need to pre-teach any vocabulary.

The consensus would probably be "have music while you work."

You might want to focus on some of the words and phrases in the text that refer to types of music: *crowd-pleasers* (= music that everyone likes), *easy listening* (= pleasant or relaxing music, but that some people think is very boring), sing-along tracks (= songs that people enjoy singing out loud to), *playlist* (= a personal selection of songs and pieces of music), elevator music (= background music of the kind you hear in an elevator, usually very bland / uninteresting).

q Focus on the task and point out that the letters are the surgeons' initials.

Give Sts time to read the article again and do the task. Check answers.

1 SN 2 RT 3 RT 4 SA 5 GW 6 SA 7 SN 8 GW

- Help with any other new vocabulary. Elicit or model the pronunciation of any difficult words.
- **h** Put Sts in pairs and then give them time to create a playlist. Tell them to be as precise as possible, e.g., they should name the specific song and singer, etc., that they would like to listen to.

Get Sts to mingle and share their playlists, or put them on the classroom walls and get Sts to read them.

You might want to ask Sts to present their playlists to the class, and explain their choices using because clauses.

5 SPEAKING

Focus on the questions, making sure Sts understand all the vocabulary, e.g., lyrics, decade, etc.

Before Sts start the activity, give them time to think about their own individual opinions for each statement, e.g., by marking each one on a scale from "strongly agree" to "strongly disagree."

Put Sts in small groups of three or four and tell them to take turns starting the discussion for each statement.

EXTRA SUPPORT Before Sts start the discussion, remind them of the expressions they saw for **Managing** discussions and Politely disagreeing in Lesson 2B.

Monitor and help if necessary.

Help with any general vocabulary problems that come up. Finally, get some quick feedback from various groups on some of the statements.

6 VIDEO LISTENING

a Tell Sts they are going to watch an interview with a famous pianist named Isata Kanneh-Mason. Give Sts time to read the two questions.

Play the video once the whole way through for Sts to watch and answer the questions.

Check answers.

EXTRA SUPPORT Read through the script and decide if you need to pre-teach any new vocabulary before Sts watch the

Her parents and siblings are all talented musicians. Because they are all professional musicians or about to become professionals.

Music in the family

N = narrator, I = Isata

- This is Isata Kanneh-Mason. A talented pianist studying at London's prestigious Royal Academy of Music. She's quickly gaining a strong reputation in the world of classical music. It's easy to see, and hear, why, but how did this young prizewinning artist first become interested in classical music?
- So, I first became interested in music because my parents were massive classical music fans. And they were always playing classical music around the house and I just always listened to it. And it was always part of my childhood so, I feel like I've always been interested in music.
- Isata herself started playing an instrument when she was very
- Well, I actually started playing the recorder when I was three years old. And then when I was six, I had my first piano lesson, and I've been playing since then.
- It wasn't long before Isata's remarkable talent was noticed. At the age of nine she started studying at the Junior Royal Academy of

- Music. When she was seventeen, she was awarded the Elton John scholarship to continue her undergraduate studies at the Royal Academy of Music, and actually performed with the pop legend.
- Playing with Elton John was amazing. I was seventeen years old and I played with him in LA, I actually played the viola for that concert. And it was, it was just such a fun experience because it wasn't classical music so, it was nice to do something different. And it was also just amazing to be part of that energy on stage. He's a very charismatic person and I just really enjoyed the whole thing.
- N But Isata hasn't made this journey alone. Incredibly, she is the eldest of seven siblings that all share Isata's talent and passion for classical music. There's Braimah, Sheku, Konya, Jeneba, Aminata, and Mariatu. Between them, they play a variety of instruments, in fact, her brother Sheku, who is a cellist, won the BBC Young Musician Award in 2016 and performed at the royal wedding in 2018. What was it like growing up in such a musical family?
- I I've always loved growing up in a musical family, but it's quite hard to say what it was like because I don't really know it any other way. But, I do know that it was always very noisy, very busy, um, and the house is just always full of music. I think growing up in a musical family definitely helps me as a musician because I think it's so important to just be surrounded by music, and to always be listening. And also, my siblings and I, we always give each other advice and help each other with our practice. So, I'd definitely say that being part of a musical family has really helped me grow as a musician.
- N With so many talented siblings, are they competitive?
- I wouldn't say we're competitive because we were lucky enough that we all chose different instruments. And, although several of us play the piano, the ages are quite far apart so there's never been any competition. There's always just been a sense of spurring each other on and a sense of support.
- N Isata and several of her siblings are already well on the road to being professional musicians but it is not an easy career choice.
- I think if you have a career in classical music, it's always going to be a sacrifice. For my siblings and I, we definitely felt that at school, sometimes you can't go out with your friends or go to parties because you have to practice. And not everyone may always understand that but I think if you love music enough, which we all definitely did, then the sacrifice is so worth it. And I think if you want to succeed in anything, you have to make sacrifices, so, I think we got used to that.
- N What is the most important thing for you when you're choosing a piece to perform?
- I For me, the emotion of a piece is extremely important. I think there's, of course, a massive intellectual side to classical music, and you need to analyze the music you're playing. But at the end of the day, when you go to a concert, you go because you want to feel something special. So, I think the emotion of the piece completely defines it for me.
- N And the importance of emotion is easy to hear in Isata's playing.
 I think for me, playing has always been a release from everyday life. I think there's so much emotion and there's just so much in music and so playing has always been kind of an escape for me.
 So, I'm just so lucky that my escape is what I do.
- N This piece, by nineteenth century composer Clara Schumann, appears on Isata's debut album. Both Isata and Sheku already have contracts with the prestigious record label Decca, and it seems likely that other siblings will follow in their footsteps. For the Kanneh-Mason family, the future looks bright.
- b Give Sts time to read questions 1–8 and make sure that they understand all the vocabulary.Play the video again, pausing if necessary for Sts to write their answers.

EXTRA CHALLENGE First, put Sts in pairs and tell them to try to remember any of the answers. Then play the video again.

Check answers.

- 1 When she was growing up her parents were always playing classical music around the house.
- 2 She won the Elton John scholarship, so she could continue her studies at the Royal Academy of Music. She also performed with Elton John.
- 3 She is the eldest child.
- 4 He plays the cello. He won the BBC Young Musician Award in 2016 and performed at Prince Harry and Meghan Markle's wedding.
- 5 They have a very good relationship because they give each other advice and help each other.
- 6 They couldn't always go out or go to parties. They got used to it
- 7 The emotion because she thinks people want to listen to music to make them feel something special.
- 8 She feels she is lucky that her job is also what helps her escape everyday life.

EXTRA SUPPORT You could get Sts to watch again with subtitles, so they can see exactly what they understood / didn't understand. Translate / Explain any new words or phrases.

c Do this as a whole-class activity, or put Sts in pairs and then get some feedback. You could also tell the class if you know any such people or families.

Review and Check

For instructions on how to use these pages, see p.41.

More materials

For teachers

Teacher Resource Center

Video Can you understand these people? 5&6 Quick Test 6

File 6 Test

For students

Online Practice Check your progress

GRAMMAR

1 hadn't found 2 didn't work 3 wouldn't have gone 4 wouldn't be 5 I could speak 6 I'd learned to play 7 you wouldn't leave / put 8 used to driving 9 to have 10 to getting up 1 meeting 2 cleaning 3 to get 4 not to be 5 working

VOCABULARY

```
1 proud 2 homesick 3 grateful 4 guilty 5 stunned
b
1 exhausting 2 shocked 3 embarrassed 4 stressful
5 annoys 6 disappointing 7 amazes 8 horrified
9 offensive 10 scary
1 pillow 2 snore 3 nap 4 nightmare 5 set
1 a conductor 2 a band / a choir 3 a cello 4 a soprano
5 a keyboard
```

PRONUNCIATION

```
1 delighted /I/ 2 awake /ə/ 3 eyes /z/ 4 homesick /s/
5 chic / ʃ/
1 <u>ab</u>solutely 2 <u>de</u>vastated 3 in<u>fur</u>iating 4 in<u>som</u>nia
5 sleepwalk
```

CAN YOU understand this text?

Music that has a rhythm of 60-80 beats per minute, without lyrics 1 b 2 a 3 c 4 a 5 b 6 a 7 b 8 b 9 c 10 c

CAN YOU understand these people?

1 c 2 b 3 a 4 b

① 6.20

I = interviewer, C = Christopher

- How well do you think you'd survive if you were left alone on a desert island?
- Not very! I did the Boy Scouts, and so I know a little bit of basic survival. But it would be, I would, hopefully, hopefully be found rather quickly after my, my abandonment there.
- What would you do?
- Um, probably, kind of what you see in all the movies build a bonfire, and see if I had any mirror or anything to attract a plane or a passing boat. Just try to find shelter and, and whatever type of food's on the island.

2

I = interviewer, L = Lemuel

- What kind of things do people do that really annoy you?
- Walking slowly in public. Um, tapping their pencils on tables during lectures as well, yeah.
- Do you think you do anything that annoys other people?
- L Um, biting my nails. Um, yeah, not much else.

3

I = interviewer, M = Mary

- Do you ever have problems sleeping?
- Most of the time I don't have a problem sleeping, but sometimes if I, I'm either really cold or I'm really excited about something that's happening, or I'm really sad about something that has happened, then I have problems sleeping.
- What do you do if you can't sleep?
- I normally read a book, because any time I read a book in bed I will fall asleep.

I = interviewer, M = Martina

- On a typical day, do you listen to music?
- Yes, I listen to music every day.
- When and where?
- First thing in the morning, outside on my patio.
- Do you listen to different kinds of music at different times of
- I listen to different types of music no matter what time of day.
- What makes you choose one kind of music over another?
- Um, I choose sort of spa, new age music in the morning to wake up. I choose country to just get going during the day and a little soul at night.

Let's not argue

G past modals: must have, etc., would rather

V verbs often confused

P weak form of have

Lesson plan

The topic of this lesson is arguments: what causes them, how to argue, and how to win online arguments.

The first half of the lesson starts with the grammar presentation, where Sts listen to some people arguing, a context in which past modals of deduction can naturally occur. Your Sts will have learned to use present modals of deduction (must / might / can't + base form) and should (+ base form) for advice in Level 3. In this lesson, they learn how to use these same modals to make deductions or speculate about the past (e.g., You must have taken a wrong turn, Somebody might have stolen it) and to make criticisms (e.g., You shouldn't have said that). The pronunciation focus is on weak forms of have in sentences with past modals (e.g., You should have told me). Then in Reading & Speaking, Sts read an article aimed at helping students sharing an apartment avoid arguments, and discuss the solutions.

In the second half of the lesson, Sts start by role-playing an argument. They then listen to a psychologist talking about how to argue in a sensible and controlled way, and then Sts put the advice into action in another role-play. Grammar in Context focuses on the use of *would rather*, and is followed by a vocabulary focus on verbs that are sometimes confused, e.g., *argue* and *discuss*. The lesson ends with an article about the best ways to win an online argument, which Sts put into practice by simulating an online discussion.

More materials

For teachers

Photocopiables

Grammar past modals p.174

Communicative Guess my verb p.205 (instructions p.187) Vocabulary Verbs often confused p.224 (instructions p.215)

For students

Workbook 7A

Online Practice 7A

OPTIONAL LEAD-IN - THE QUOTE

Write the quote at the top of *p.66* on the board and the name of the person who said it, or get Sts to open their books and read it.

You could tell Sts that Desmond Tutu is a South African Anglican archbishop and human rights activist.
Ask Sts to tell you what the quote means.

1 GRAMMAR past modals: must have, etc.

a Put Sts in pairs and tell them to focus on the photo and guess who the people are, where they are, and what they might be arguing about. Encourage them to follow the style of the example and use *can't be, must be,* or *could be*. Elicit ideas, but don't tell Sts if they are correct or not.

EXTRA SUPPORT Do this as a whole-class activity. Either focus on the example, or write CAN'T BE, COULD BE, and MUST BE on the board to help Sts.

b ① 7.1 Play the audio for Sts to listen and check. Ask Sts who the "guilty" person is.

The people are roommates, and they are in the kitchen of their shared house. One girl is accusing the others of using her milk. The others defend themselves, but in the end, it is established that Jack (5) used her milk in his coffee.

① 7.1

(script in the Student Book on p.127)

F = female, M = male

- F1 Where's my milk? It's not here.
- M1 I haven't seen it. You must have finished it.
- F1 I definitely didn't finish it. I was keeping some for my cereal this morning. One of you must have used it.
- F2 It can't have been me. I only drink my oat milk. Could you have finished it last night and then forgotten? Did you have something before going to bed?
- F1 No, I didn't. I just drank a glass of water.
- M1 Someone might have given it to the cat.
- F1 Oh, come on. We all know she drinks water, not milk. I'm telling you, last night I know there was some milk in the refrigerator. My milk.
- M1 Well, I don't know what happened to it. In any case, you should have put your name on it.
- F1 I did put my name on it! In capital letters!
- F3 And it wasn't me, because I stayed at my mom's last night, and I had breakfast there before getting back here.
- F1 What are you drinking, Jack?
- M2 Just coffee.
- F1 Yes, white coffee. That's where my milk went. You didn't have any milk of your own in the refrigerator.
- F2 Ooh, Jack, you bad boy!
- F1 Well, you can go to the supermarket and get me some more.
- M2 OK, OK, calm down. I'll go and get you some milk...
- **c ① 7.2** Focus on the instructions and the fill-in-the-blank extracts.

Give Sts time to read the extracts. Then play the audio, pausing after each extract for Sts to complete the sentences. Play the audio again, as necessary.

Check answers.

- 1 must have 2 must have 3 can't have 4 Could...have5 might have 6 should have
- **①** 7.2
- 1 You must have finished it.
- 2 One of you must have used it.
- 3 It can't have been me.
- 4 Could you have finished it last night...?
- 5 Someone might have given it to the cat.
- 6 ...you should have put your name on it.

d Focus on the task and give Sts time to do it in pairs. Check answers and elicit that A = must have, B = could or might have, C = can't have, and D = should have.

A 1,2 **B** 4,5 **C** 3 **D** 6

EXTRA SUPPORT You could play audio **(1)** 7.2 again and get Sts to listen and repeat, copying the rhythm and intonation.

e Tell Sts to go to **Grammar Bank 7A** on p.144.

Grammar notes

must, may / might / could, can't / couldn't + have + past participle

Sts have previously seen these modal verbs to make deductions about the present, e.g., John must be away for the weekend. She might be French. Here they learn to use the same modals to make deductions about the past (You must have made a mistake).

• Rule 1: must have

Sts may sometimes try to use *mustn't have* (which doesn't exist) instead of can't have, e.g., You can't have seen me yesterday. I was in bed all day. NOT You mustn't have...

• Rule 2: might / may / could + have

Remind Sts that may have and might have in these sentences are interchangeable (although *might have* must be used in reported speech). Highlight also that could have is interchangeable with might / may have, but couldn't have (see rule 3) isn't interchangeable with might / may not have.

should have / ought to have + past participle

Sts are familiar with *should* and *ought to* to give advice or to express an opinion (You should get a new phone. The government ought to change the law). Here they learn to use should have / ought to have to criticize somebody's actions (You should have turned left. You ought not to have spoken to her like that).

Focus on the example sentences for **must, may / might /** could, can't / couldn't + have + past participle and play audio **① 7.3** for Sts to listen and repeat. Encourage them to copy the rhythm. Then go through the rules with the class.

Repeat for *should have / ought to have* + past participle **①** 7.4.

Focus on the exercises and get Sts to do them individually

If they do them individually, get them to compare with a partner. Check answers, getting Sts to read the full sentences.

- a
- 1 She might have had an argument with her boyfriend.
- 2 Ben must have gotten my email.
- 3 They can't / couldn't have gotten lost.
- 4 You can't / couldn't have seen Ellie yesterday.
- 5 John might not have seen you.
- 6 Lucy must have bought a new car.
- 7 Alex can't / couldn't have been very sick.
- 8 They might not have been invited.
- 9 You must have used too much sugar.
- 10 It can't / couldn't have been my phone.

- h
- 1 You should have / ought to have written it down.
- 2 You shouldn't have / oughtn't to have driven here.
- 3 You shouldn't have / oughtn't to have invited her.
- 4 You shouldn't have / oughtn't to have bought so many
- 5 I should have / ought to have gone to bed earlier last night.
- **6** You **should have / ought to have taken** it out of the freezer
- 7 You shouldn't have / oughtn't to have sat in the sun all afternoon without any sunscreen.

Tell Sts to go back to the main lesson 7A.

EXTRA SUPPORT If you think Sts need more practice, you may want to give them the **Grammar** photocopiable activity at this point.

2 PRONUNCIATION weak form of have

Pronunciation notes

When have is an auxiliary verb, not a main verb, it usually has a weak pronunciation, e.g., I might have lost it (have = /av/). Sts may sometimes misunderstand this as the weak form of of, and many native speakers sometimes misspell weak have as of.

To encourage Sts to use the weak form of *have*, tell them that the most important thing for Sts is to stress the modal and the participle strongly, and not to stress have at all.

a Do this as a whole-class activity. Elicit ideas. Now focus on the **Weak form of** *have* box and go through it with the class.

Check the answer.

Because the weak (unstressed) form of have, e.g., in must have, sounds like the weak form of of.

b 1.5 Play the audio for Sts to listen and repeat the six sentences.

① 7.5

- 1 He must have left his bag at school.
- 2 You must have known it would happen.
- It couldn't have been a very good concert.
- 4 Could you have left it on the bus?
- 5 There might have been some witnesses.
- 6 You should have called me.
- c **①** 7.6 Focus on the task and play the audio, pausing after each sentence to give Sts time to write.

Get Sts to compare with a partner, and then check answers by eliciting the sentences onto the board. Remind Sts that they can only understand whether it's have or of from the meaning and context of the sentence, not from the pronunciation.

① 7.6

- 1 Where have you been all morning?
- 2 I woke up in the middle of the night.
- 3 Of course I'll be there on time!
- 4 We couldn't have gone the wrong way!
- 5 I'll have finished in about ten minutes.
- What's the point of arguing?

EXTRA SUPPORT Play the audio again, pausing after each sentence for Sts to underline the stressed words. Check answers and elicit that the auxiliaries *have* and *of* are never stressed

- 1 Where have you been all morning?
- 2 I woke up in the middle of the night.
- 3 Of course I'll be there on time!
- 4 We <u>couldn't</u> have <u>gone</u> the <u>wrong way!</u>
- 5 I'll have <u>finished</u> in about <u>ten minutes</u>.
- 6 What's the point of arguing?
- **d** Focus on the task and the example. Highlight that in 2–4, Sts are given the modal verb, but in 5–8 they have to choose an appropriate one. Point out that Sts can use *may have* instead of *might have*.

Give Sts time in pairs to complete **B**'s responses. Elicit ideas from different pairs. Accept responses that are grammatically correct and make sense in the context.

Possible answers

- 2 left it at work
- **3** forgotten
- 4 gone to bed so late last night
- 5 You should have studied more.
- 6 One of them might have met someone else.
- **7** He might have been sick.
- 8 We should have left earlier.

Then get Sts to read their conversations in pairs, practicing stressing the correct words and using the weak form of have

Finally, check their pronunciation by getting a different pair to read each conversation.

3 READING & SPEAKING identifying solutions to problems

a Focus on the task and give Sts time, individually, to number the words in the list, from 1 = least likely to cause an argument to 5 = most likely to cause an argument. If Sts don't have any experience of sharing an apartment or house with friends, get them to think of things that cause problems in their family home.

Put Sts in pairs or small groups and get them to share their opinions.

Find out if any pairs / groups disagreed.

b Focus on the title of the article, *Classic student house* arguments – and how to avoid them, and elicit a synonym for *classic* here (= typical).

Now focus on the task and the **Glossary**.

Give Sts time to read the article to find the answer to the question.

Check the answer.

EXTRA SUPPORT Before Sts read the article the first time, check whether you need to pre-teach any vocabulary.

who gets the biggest room, taking too long in the bathroom

c Focus on sentences A–H, making sure Sts understand all the vocabulary, e.g., ear plugs, wax, and chore schedule. Now set a time limit for Sts to read the article again and to match the solutions (A–H) to the problems. Encourage them to look at each problem and then choose an appropriate solution from the list.

Get Sts to compare with a partner, and then check answers.

1 B 2 E 3 H 4 A 5 F 6 D 7 G 8 C

Help with any other new vocabulary. Elicit or model the pronunciation of any difficult words.

d Put Sts in pairs and get them to answer the two questions. Monitor and help if necessary.

For question 1, find out which solution Sts thought was better for each problem – you could simply do this with a show of hands and ask a couple of Sts to give reasons. Then elicit from the class if there are any other solutions. For question 2, elicit a few opinions and experiences from various Sts.

4 LISTENING & SPEAKING understanding advice

a Focus on the situation and read it as a class.

Put Sts in pairs, **A** and **B**, preferably face-to-face. Tell them to go to **Communication Argument!**, **A** on *p.109*, **B** on *p.113*.

Get Sts to read their role in the role-play and decide what they are going to say. When they are ready, tell Sts **A** to start

Stop the role-play when you think it has gone on long enough. Elicit whether any pairs managed to agree on a course of action for resolving the problems.

Finally, help with any new vocabulary, and elicit or model the pronunciation.

Tell Sts to go back to the main lesson **7A**.

b ① 7.7 Tell Sts they're now going to listen to some advice about how to argue better. Focus on the task and make sure Sts understand it.

Give Sts time to read sentences 1–4. You might want to check Sts know the meaning of *mediate* (= try to end a disagreement between two or more people or groups by talking to them and trying to find things that everyone can agree on).

Play the audio once the whole way through for Sts to listen and choose the two general points the psychologist makes.

Check answers.

EXTRA SUPPORT Read through the script and decide if you need to pre-teach any new vocabulary before Sts listen.

Sts should have checked 2 and 3.

① 7.7

(script in the Student Book on pp.127-128)

In life, we sometimes have disagreements with people. It could be with your partner, with your boss, with your parents, or with a friend. When this happens, the important thing is to try not to let a difference of opinion turn into a heated argument. But of course, it's easier said than done.

The first thing I would say is that the way you begin the conversation is very important.

Imagine you live with your partner, and you're feeling annoyed because you feel that you always do most of the housework. If you say, "Look, you're not doing your share of the housework," you're beginning the conversation in a very negative way, and the discussion will very soon turn into an argument. It's much more constructive to say something like, "I think should take another look at how we divide up the housework. Maybe there's a better way of

My second piece of advice is simple. If you're the person who's in the wrong, just admit it! This is the easiest and best way to avoid an argument. Just apologize – say to your roommate, your parents, or your husband, "Sorry, it was my fault," and move on. The other person will have more much respect for you if you do that. The next tip is, don't exaggerate. Try not to say things like, "You always forget our wedding anniversary," when maybe this has only happened once before, or, "You never ever remember to turn off the lights." This will just make the other person get very defensive because what you're saying about them just isn't true. If you follow these tips, you may often be able to avoid an argument. But if an argument does start, it's important to keep things under

The most important thing is not to raise your voice. Raising your voice will just make the other person lose their temper, too. If you find yourself raising your voice, stop for a minute and take a deep breath. Say, "I didn't mean to shout. I'd rather not argue with you, but this is very important to me," and continue calmly. If you can talk calmly and quietly, you'll find the other person will be more ready to think about what you're saying.

control, and there are ways to do this.

It's also very important to stick to the point. Try to keep to the topic you're talking about. Don't bring up old arguments, or try to bring in other issues. Just concentrate on solving the one problem you're having, and leave the other things for another time. So, for example, if you're arguing about the housework, don't suddenly say, "And another thing, I was really disappointed with my birthday present you didn't make any effort at all."

And my final tip is that, if necessary, call "Time out," like in a sporting event. If you think that an argument is getting out of control, then you can say to the other person, "Listen, I'd rather talk about this tomorrow when we've both calmed down." You can then continue talking about it the next day, when maybe both of you are feeling less tense and angry. That way, there's a better chance that you'll be able to reach an agreement. You'll also probably find that the problem is much easier to solve when you've both had a good night

But I want to say one last thing that I think is very important. Some people think that arguing is always bad, but that isn't true. Conflict is a normal part of life, and dealing with conflict is an important part of any relationship, whether it's three people sharing an apartment, a married couple, or just two good friends. If you don't learn to argue properly, then when a real problem comes along, you won't be prepared to face it together. Think of all the smaller arguments as training sessions. Learn how to argue cleanly and fairly. It will help your relationships become stronger and last longer.

c Get Sts to focus on the seven sentences from typical arguments and see if they can remember what the psychologist said about each.

Play the audio again the whole way through. You might want to pause it from time to time to give Sts time to mark the sentences and note why each item is correct or wrong.

Get Sts to compare with a partner, and then check

- 1 X Because you're beginning the conversation in a very negative way.
- 2 ✓ It's more constructive.
- 3 ✓ If you're the person who's in the wrong, just admit it.
- 4 X Because it may only have happened once, and it will make the other person get very defensive.
- 5 ✓ If you can talk calmly and quietly, the other person will be more responsive.
- **6 X** Concentrate on solving the problem you're having now.
- 7 ✓ This can stop an argument that's getting out of control.

EXTRA SUPPORT The first time Sts listen, tell them just to mark 1–7 according to the psychologist's advice. Check answers. Then play the audio again and get Sts to write down the reasons the psychologist gives.

EXTRA SUPPORT If there's time, you could get Sts to listen again with the script on pp.127–128, so they can see exactly what they understood / didn't understand. Translate / Explain any new words or phrases.

d Give Sts time to look at the sentences they checked in c (2, 3, 5, and 7) and remind them that the psychologist recommends using these sentences in an argument.

Now tell Sts they are going to do the role-play they did in a again. Elicit the situation in a from the class.

Put Sts in new pairs, **A** and **B**, preferably face-to-face. Tell them to go to **Communication Argument!**, **A** on p.109, **B** on *p.113*. The focus is on arguing better, so ideally, Sts should take the same **A** or **B** role as they did last time around, and try to improve their approach.

Get Sts to re-read their role in the role-play. Then tell Sts **B** to start. Monitor to see if Sts are doing what the psychologist said they should.

Stop the role-play when you think it has gone on long enough, and get feedback to see if Sts think they were able to solve their issues better this time.

Tell Sts to go back to the main lesson 7A.

GRAMMAR IN CONTEXT

e Focus on the two examples and read the rules with the class.

Now give Sts time to rewrite sentences 1–5 with would rather.

Check answers.

- 1 I'd rather go to the movies
- 2 I'd rather not go to the party
- 3 Would you rather meet
- 4 I'd rather you didn't
- 5 I'd rather your parents stayed

EXTRA IDEA To give Sts more oral practice, get them, in pairs or around the class, to take turns to look again at sentences 1–5 and say them aloud using would rather.

f Focus on the task and put Sts in pairs. Tell them to take turns asking and answering each question. Remind them to start with Would you rather...? when asking their partner a question, and to answer with I'd rather, and give a reason.

Monitor and help, correcting any errors of the use of would rather.

Get some feedback.

5 VOCABULARY verbs often confused

a **①** 7.8 Focus on the task and explain to Sts that they are going to hear six extracts of conversations, and for each one, they must write a sentence using a verb in the list. Go through the list, making sure Sts know the meaning of all the verbs.

Focus on the example and ask Sts what they might hear on the audio (e.g., a man saying "I didn't do it").

Play the first extract and then pause the audio to make sure Sts understand what they have to do.

Play the audio again, pausing after each extract to give Sts time to write their sentences.

Get Sts to compare with a partner, and then check answers.

- 2 They're discussing something.
- 3 She's warning someone about something.
- 4 They're arguing about something.
- 5 She's advising someone about something.
- 6 He's refusing to do something.

① 7.8

- A So what do you have to say for yourself?
- **B** I didn't do it! It definitely wasn't me that did it. It must have been somebody else who stole the phone.

- A OK, so who would like to go first? Jeff?
- **B** Well, one idea is to make this new marketing campaign entirely digital, and just have online advertisements.
- Interesting. Though I'm not sure that would work. What do you think, Sarah?
- D Well, I'm not too sure about that...

- Don't even think of swimming here. There are crocodiles! Look, there's a sign over there.
- **B** What! Let's get out of here...

- A The NY Thruway? Oh, no! We must have gone the wrong way.
- **B** Of course we've gone the wrong way. You should have taken the second exit at the traffic circle. What's the point of having a GPS if you don't do what it says?
- A Well, if you knew the way to your cousin's house, then we wouldn't have to use the GPS. Why didn't you call her before we left? It's always me who has the responsibility.
- B That is so not true...

- Α ...so I just don't know what to do.
- B Well, I think maybe you ought to talk to her. She probably doesn't realize how much she upset you and how offended you feel.

- A OK, so lunch with my parents next Sunday.
- Sorry, but no. I'm not going. You can go if you want, but I'm absolutely not going to another family Sunday lunch.

EXTRA SUPPORT Put Sts in pairs to do the activity.

EXTRA CHALLENGE Do the activity orally, and elicit sentences from Sts after pausing the audio.

b Tell Sts to go to **Vocabulary Bank Verbs often confused** on p.158.

Vocabulary notes

There are various reasons why Sts may confuse different pairs of verbs, e.g., L1 interference, different verbs existing in English where Sts' L1 just uses one, or the fact that the form of two different verbs is very similar.

Make sure Sts get as much practice as possible with the verbs that are confusing for them.

Get Sts to do a individually or in pairs. Remind them they might need to change the form of the verb and to write their answers in the *verbs* column.

10 7.9 Now do **b**. Play the audio for Sts to listen and check.

Check answers.

7.9

Verbs often confused

- 1 I need to discuss the problem with my boss.
- I often argue with my parents about doing housework.
- I didn't realize you were so unhappy.
- I didn't **notice** that Karen had changed her hair color.
- 5 Jack always tries to avoid arguing with me.
- My dad can't **prevent** me from seeing my friends.
- When are you going to pay me back the \$50 that I lent you?
- Could I borrow your car tonight? I know you're not using it.
- My parents don't mind if I stay out late.
- 10 It doesn't matter if we're five minutes late.
- Can you remind me to call my mom later?
- 12 Remember to turn off the lights before you go.
- 13 I expect that Daniel will forget our anniversary. He always does.
- We'll have to wait half an hour for the next train.
- I wish I was a little taller!
- I hope that you can come on Friday. I haven't seen you in a long
- The Dallas Cowboys won the game 28-10. 17
- The Dallas Cowboys beat the New York Jets 28-10.
- Tom always **refuses** to discuss the problem.
- Tom always **denies** that he has a problem.
- The cost of living is going to **rise** again this month.
- It's hard not to raise your voice when you're arguing with
- 23 Go and lie on the bed if you're tired.
- 24 I usually lay my baby on the bed to change his diaper.
- The men had been planning to **rob** the bank.
- 26 If you leave your bike unlocked, somebody might steal it.
- 27 I think I should warn you that Liam doesn't always tell the truth.
- 28 My teachers are going to advise me on what subjects to study

Now focus on **Activation** and get Sts to cover the verbs column, look at the sentences, and see if they can remember the missing verbs.

Tell Sts to go back to the main lesson 7A.

EXTRA SUPPORT If you think Sts need more practice, you may want to give them the **Vocabulary** photocopiable activity at this point.

c Focus on the task and give Sts a few minutes, either in pairs or individually, to fill in the blanks with the **bold** verbs. Remind them that they may need to change the form of the verb.

Check answers.

1 mind, matter 2 remember, remind 3 robbed, stolen 4 advise, warn 5 prevent, avoid 6 borrow, lent 7 won, beaten

Now put Sts in pairs and get them to ask each other the questions. Encourage them to ask for more information where appropriate.

Help with any general vocabulary problems that come up. Get feedback from different pairs.

6 READING & WRITING contributing effectively in online exchanges

a Before Sts look at the article, ask them if they ever read any comments people have made online, e.g., in forums, in response to news articles, or on social media sites. Do they ever write any comments / take part in online discussions? Elicit examples of things they have commented on, if any. Focus on the task and the title of the article, How to win an online argument. Go through the **Glossary** with the class. Elicit or model the pronunciation of thread θ red. Give Sts time to read the article and answer the two questions.

Get some feedback.

EXTRA CHALLENGE You could get Sts to cover the article, and elicit some ideas, before they read.

EXTRA SUPPORT Before Sts read the article the first time, check whether you need to pre-teach any vocabulary.

Suggested answers

Get your timing right Be polite Use evidence Show consideration for others' opinions Know when to give up

Now ask Sts which tips they think are the most important and why.

b Focus on the task and elicit from the class what ChangeMyView is (a website where users invite others to challenge their views and present alternative opinions). Give Sts time, in pairs or individually, to improve the highlighted phrases.

Check answers.

Suggested answers

- 1 Be polite. → "I'm sorry, I don't agree."
- 2 Use evidence. → "According to some research I read,..."
- 3 Show consideration for others' opinions. → "It may be true that a lot of young people..."

Help with any other new vocabulary. Elicit or model the pronunciation of any difficult words.

c Focus on sentences 1–4 and make sure Sts understand all the vocabulary, e.g., private school, abolish, vegan, etc. Now put Sts in groups of four. Assign each student a number 1-4, and make sure they have a piece of paper each to write on.

Tell Sts to either write the number of the statement or the statement itself at the top of the paper. Then tell each student to look at the argument for their number and to write a short response. They can agree or disagree with the statement, and they should give a brief reason. Monitor and help with vocabulary. Remind Sts to try to use the advice from the article in their responses.

d Now tell Sts to pass their piece of paper to the next person in their group. They must read their classmate's comment and respond to it.

Repeat this process three more times, until Sts get back their original piece of paper. Remind Sts that they can respond not only to the original post, but to other comments in the thread as well (as in an authentic online forum discussion).

Now give Sts time to read all the comments. They should decide who wrote the best arguments and why they were effective.

Get some feedback from various groups.

It's all an act

G verbs of the senses

V the body

P silent consonants

Lesson plan

The general topic of this lesson is body language. The first half of the lesson starts with the grammar presentation on verbs of the senses and how they are used grammatically. Sts also look at uses of as, e.g., He works as a builder. She's as tall as me. I enjoy activities such as swimming and jogging, etc. They then look at movie stills of actors in well-known movies and discuss who the people are, how they are feeling, and what they are doing, using She looks..., He looks like..., She looks as if.... Sts then practice using the same structures with sounds, feels, tastes, etc. This is followed by Reading & Listening, where Sts read an exercise on how to improve their acting skills, and then try it out. They then listen to three more exercises and complete the instructions. Finally, Sts do the three acting exercises that they listened to. In the second half of the lesson, Sts extend their vocabulary related to the body, first reviewing facial features, and then learning, in addition to new body parts, verbs and verb phrases connected to the body. Sts then do a speaking activity where they describe photos to each other and put the grammar and vocabulary into practice. The pronunciation focus that follows is on silent consonants, e.g., in calf and thumb. Then Sts read an article about how to spot a liar, and do a speaking activity in which they have to figure out if their partner is telling the truth or lying. The lesson ends with Sts writing a description of a photo.

More materials

For teachers

Photocopiables

Grammar verbs of the senses *p.175*Communicative Two photos *p.206* (instructions *p.187*)
Vocabulary The body *p.225* (instructions *p.215*)

For students

Workbook 7B

Online Practice 7B

OPTIONAL LEAD-IN – THE QUOTE

Write the quote at the top of *p.70* on the board and the name of the person who said it, or get Sts to open their books and read it.

Check Sts understand the meaning of the quote. Ask Sts if they agree with Rachel Weisz.

1 GRAMMAR verbs of the senses

a Focus on the task and make sure Sts understand what they have to do.

Give Sts a few minutes to choose an adjective or two from the list and think how they are going to mime it. Put Sts in pairs and get them to do the activity.

EXTRA SUPPORT Tell Sts to go to the **Vocabulary Bank Feelings** on *p.157* if they can't remember the meaning of some of the adjectives.

b Focus on the task and the movie still at the top. If Sts don't know Keira Knightley, tell them that she is a very successful and popular British actress.

Ask Sts what kind of movie they think it is, and if anyone has seen it. <u>Don't</u> tell them if they are correct or not at this point.

Then get Sts to look closely at the movie still and, in pairs, choose the best options to complete sentences 1–3. Tell them that more than one option may be possible.

Elicit some opinions, but don't tell Sts if they are correct

c 3 7.10 Play the audio for Sts to listen and check. Check answers. Elicit some of the details about the scene from various Sts to check that Sts have understood the story.

EXTRA SUPPORT Before Sts listen, write the following proper names from the movie on the board and say them aloud: CECILIA TALLIS /sə'silrə tælɪs/, CAMBRIDGE /'keɪmbrɪdʒ/, ROBBIE /'rɑbi/, BRIONY /'braɪəni/.

1 a 2 a 3 c

7.10

(script in the Student Book on p.128)

This still is from the movie Atonement, a period drama set in the 1930s. It shows Keira Knightley, who plays Cecilia Tallis, the elder daughter of a wealthy family, and James McAvoy who plays Robbie, the son of the family's housekeeper. Cecilia is studying at Cambridge University, and, unusually, Robbie is too, his studies being paid for by Cecilia's father. Despite moving in very different circles in school, they have always been close and they are now back at the family home for the holidays. This evening, there's going to be a dinner party, to which Robbie has been invited. In this shot, he is following her in to dinner. She is feeling anxious and indecisive, because she has just realized that she is in love with him, but knows that their relationship would be frowned on given their difference in status. Despite this, soon after they declare their love for each other. The movie was one of Knightley's first big starring roles. It won several $% \left(1\right) =\left(1\right) \left(1$ awards and was nominated for several others, including costume design. This green dress is one of the stunning outfits she appears in.

d Focus on the task and do it as a whole-class activity.

looks + adjective looks like + noun looks as if + clause

e Tell Sts to go to **Grammar Bank 7B** on p.145.

Grammar notes

look / feel / smell / sound / taste

Sts have previously studied *look* + adjective and *look like* + noun. Here Sts learn to use these structures with the other verbs of the senses and also the structure as if (e.g., He looks as if he needs a vacation). They also focus on the difference between look and seem.

• Rule 3: look, feel, etc. + as if + clause

Point out to Sts that we sometimes use *like* instead of *as* if (e.g., He looks like he needs a vacation) in conversation. In written English, as if or as though are usually preferred.

Focus on the example sentences for *look / feel / smell /* **sound / taste** and play audio **① 7.11** for Sts to listen and repeat. Encourage them to copy the rhythm. Then go through the rules with the class.

Go through the **feel like** box with the class.

Focus on the exercises and get Sts to do them individually

If they do them individually, get them to compare with a partner. Check answers, getting Sts to read the full sentences

2 G 3 A 4 L 5 K 6 J 7 C 8 E 9 D 10 I 11 H **12** B h

1 look as if 2 smells 3 sounds like 4 taste like 5 sound as if 6 feels 7 seem 8 feels like 9 tastes 10 smells as if

Tell Sts to go back to the main lesson 7B.

EXTRA SUPPORT If you think Sts need more practice, you may want to give them the **Grammar** photocopiable activity at this point.

f Put Sts in pairs, and get them to match the stills to the movie genres in the list. Tell them to guess if they don't know.

Elicit ideas, but don't tell Sts if they are correct yet. Ask them if they know the names of the movies the stills are from, and anything about any of them.

g Now, with Sts in the same pairs, focus on the instructions. Give Sts time to read 1-3, and then check they understand what they have to do.

Monitor, checking for correct use of the target language structures.

h **10 7.12** Play the audio for Sts to listen and check their ideas in **f** and **g**.

Play the audio again if necessary.

Elicit some of the ideas from the class for each movie still, and check who got the closest answers.

- A historical drama (*The Post*)
- **B** fantasy (Fantastic Beasts and Where to Find Them)
- **c** comedy (Burn after Reading)
- **D** horror (Get Out)

Sts' own answers (see script 7.12)

① 7.12

(script in the Student Book on p.128)

Meryl Streep was nominated for an Oscar for her performance as Katherine Graham in The Post. The movie is about how Graham, the first female publisher of a major American newspaper – The Washington Post – and her staff, published classified government documents about the US's involvement in the Vietnam War. The movie, set in 1971, focuses on Katherine as she tries to balance the deaths of her husband and father with managing the newspaper and a busy social life. Katherine feels nervous about running the newspaper because she has little business or journalistic experience. In this still, Katherine is talking to the paper's executive editor about possibly getting and publishing US government secrets about the war. Her expression shows a mixture of feelings: concern for publishing the material and risk facing legal action from the US government, perhaps some disappointment that the US government had these secret files, and perhaps some worry as she weighs making the right decision for herself, her paper, and the United States.

This is a scene from the fantasy movie Fantastic Beasts and Where to Find Them, which is a prequel to the Harry Potter movies. Set in 1926, the movie stars Eddie Redmayne as the wizard Newt Scamander, who comes to New York with a suitcase containing several magical creatures. When he's at the bank, one of the creatures escapes from the suitcase. In this scene, he is desperately trying to recapture it, and is watching, horrified, as it starts stealing things from people in the bank. J.K. Rowling herself both wrote the script and co-produced the movie, and it was the first movie set in Harry Potter's wizarding world to win an Oscar

Frances McDormand, who won an Oscar for best actress in Three Billboards Outside Ebbing, Missouri, is without doubt one of the most versatile actresses of her generation. This still is from the Coen brother's black comedy Burn After Reading, which also starred George Clooney and Brad Pitt. McDormand plays the role of Linda Litzke, a personal trainer who, with her co-worker Chad, tries to steal money from a retired CIA worker. Linda is in desperate need of money, mainly because she's obsessed with expensive cosmetic surgery. In this scene, she's discussing with the doctor the work she wants done. During the discussion, the doctor has suggested that she have an operation to get rid of her crows' feet – the lines and wrinkles around the eyes. Linda protests that they're baby, tiny crow's feet, and as the doctor explains the procedure, she feels more and more unsure and indecisive about what to do. The genius of McDormand's acting is that although the character of Linda is self-centered, superficial, and not very bright, McDormand manages to portray her as a true American heroine.

This still shows Daniel Kaluuya in the 2017 American horror movie Get Out. Daniel plays the role of Chris, a young black photographer who goes to meet the parents of his white girlfriend Rose, who live in a large house in the country. Although the parents try to make it clear that they are not at all racist, Chris quickly realizes that there is something very strange about them, and about the black servants they employ. In this scene, Rose's mother, a psychiatrist who practices hypnotherapy, is hypnotizing him. Although in theory it is to help him to stop smoking, here she gets him to relive the horror and the shock of the evening when he was six years old and his mother was killed in a car accident. Kaluuya was nominated for an Oscar for his performance, and the movie won the Oscar for best screenplay.

Point out that Sts may feel they are missing some of the vocabulary they need to describe the sounds accurately (engine, cheer, etc.). Encourage them to think laterally and use the words that they know to describe what they think is happening.

Possible answers

- 1 It sounds as if / like they've just had an argument.
- 2 It sounds as if / like a player has just missed a goal.
- 3 It sounds as if / like the plane has just landed.
- 4 It sounds as if / like they're opening a bag of potato chips.
- 5 It sounds as if / like they're brushing their teeth.
- 6 It sounds like an elevator.
- 7 It sounds as if / like they're cooking / cutting vegetables.
- 8 It sounds as if / like they're making tea.
- 9 It sounds as if / like they're turning on the computer.
- 10 It sounds like a dog eating its dinner.

① 7.13

(Sound effects for the following:)

- 1 car pulling up, two people getting out and slamming the doors, opening front door, woman says, "I'm going to bed."
- 2 a soccer crowd reacting to a near miss
- 3 a plane's engines being turned off after the plane has landed
- 4 somebody opening a bag of potato chips
- 5 someone cleaning their teeth with an electric toothbrush
- 6 an elevator going up (or down)
- 7 somebody cutting vegetables
- 8 water boiling, mugs and spoons being taken out
- 9 somebody turning on a computer
- 10 a dog eating dry dog food
- j Put Sts in pairs, **A** and **B**, and tell them to go to **Communication Guess what it is**, **A** on *p.109*, **B** on *p.113*.

Go through the instructions, making sure Sts understand they shouldn't say what the picture is, but they must say what type of things it is, e.g., a vegetable, a kind of fruit, etc., and describe it using look / smell / feel / taste like or as if..., etc. Point out the example, but do not read it aloud because it is the first one they need to tell their partner. When Sts are ready, focus on the instructions in **b-d**.

Get feedback and find out who got the most correct answers.

Finally, help with any new vocabulary, and elicit or model the pronunciation.

Tell Sts to go back to the main lesson **7B**.

2 **READING & LISTENING** understanding instructions

- **a** Do this as a whole-class activity.
- **b** Give Sts time to read the introduction to *How to improve* your acting skills and answer the question.

 Check the answer.

EXTRA SUPPORT Before Sts read the article the first time, check whether you need to pre-teach any vocabulary.

In a group

- c Focus on Exercise 1 Developing your imagination and give Sts time to read it. Check they have understood by eliciting exactly what you have to do in this exercise. Now focus on the photo and elicit what the emotion is (surprise / shock). Put Sts in groups of four or five. Set a time limit for them to come up with as many reasons as possible as to why he might be feeling this emotion. One person in each group should be assigned to take notes of their ideas.

 Elicit some ideas from each group to see which has been
- **d ① 7.14** Focus on the task and tell Sts they are now going to listen to a drama teacher explaining three more exercises. Play the audio for Sts to listen and match each exercise to what it is for.

Check answers.

the most imaginative.

EXTRA SUPPORT Read through the script and decide if you need to pre-teach any new vocabulary before Sts listen.

paying attention to details 3 (What were they wearing?) showing emotions 4 (The "magic" image) using body language 2 (Stroking an animal)

3 7.14

(script in the Student Book on *p.128*) Exercise 2 is called *Stroking an animal*.

This exercise is often used in drama classes for beginners, to help them to develop their body language. It should be done in a group. Each person must think of an animal they really like. It can be a wild or tame animal, big or small. Then imagine stroking it. Think about where it is: in your hand, in your arms, standing or sitting next to you. Now, one by one, mime the action for the rest of the group. They have to guess which animal it is.

OK, now, exercise 3 is called *What were they wearing?* This exercise is aimed at developing attention. Attention is very important for an actor because you have to be able to observe every detail of other people.

The exercise is done in a group, with one person acting as the host. In a group, sit in a circle and, for three minutes, try to focus on what everyone is wearing. It's important to remember as many details as you can: clothes, accessories, etc. After three minutes, close your eyes unless you are the host of the game, and the host asks questions, for example, "Anna, tell me, please, what's Helen wearing?", "John, what color are Anna's shoes?" etc. At the end, everyone opens their eyes and checks the answers.

The last exercise we're going to do today is exercise 4, *The "magic" image*.

Showing emotions onstage or on camera can be very hard for some beginners. One trick, which this exercise helps with, is to develop a way of recalling the desired emotion.

The exercise can be done individually or in groups. Choose one emotion, for example "anger," and then on a piece of paper, write down some situations that make you angry - for example, noisy neighbors, or bad drivers. If you are doing this in a group, show each other what you've written down – you may want to choose some ideas from another person's list to add to your own list. Choose no more than five situations in total. When you have your final list, think of an image for each situation. For example, for noisy neighbors, it could be a dog; for bad drivers, a car, and so on. Now the important part – you need to create one new image on the sheet of paper which combines your separate anger images, for example, a car with a dog in the back, etc. This is your "magic image" of anger. Recalling this image will help you to show anger when you're acting. You can do the same thing with other emotions, such as happiness, sorrow, and so on. So, now let's actually do these exercises. We'll start with number two, stroking an animal. So if you can get into groups of five or six, we'll get going.

 Now focus on the instructions for how to do the three exercises

Play the audio again, pausing after each exercise has been mentioned (see *** in script 7.14), to give Sts time to fill in the blanks

Get Sts to compare with a partner, and then play the audio again if necessary.

Check answers.

1 an animal
2 imagine stroking it
3 mime the action for the rest of the group
4 is the host
5 in a circle
6 what everyone is wearing
7 close your eyes
8 you're the host
9 asks questions
10 one emotion
11 anger
12 situations that make you feel angry
13 your list
14 five situations
15 your final list
16 an image for each situation
17 one new image
18 your separate images

EXTRA SUPPORT If there's time, you could get Sts to listen again with the script on *p.128*, so they can see exactly what they understood / didn't understand. Translate / Explain any new words or phrases.

f Put Sts back in the groups of four or five they were in for *Exercise 1 Developing your imagination* in **c**. Give them time to do the three exercises.

Monitor and help if necessary.

Get some feedback. For *Exercise 2 Stroking an animal*, you could get a couple of Sts to mime in front of the class. For *Exercise 3 What were they wearing?*, you could find out which Sts were best at remembering the details. For *Exercise 4 The "magic" image*, you could ask some Sts to share their images with the class.

3 VOCABULARY & SPEAKING the body

a Focus on the two photos and do the questions as a whole-class activity.

The photos are "mug shots" and would have been taken when the man was arrested by the police.

b Focus on the task and go through the words in the list to elicit the pronunciation of *forehead* /'forhed/, *stubble* /'stabl/, and *wrinkles* (silent w).

Point out that *chin* (8) has been done for them, and then get Sts, in pairs or individually, to match the words to the features in the photos.

EXTRA SUPPORT Before you start the exercise, you could review the basic vocabulary of the face. Quickly sketch a face on the board with nose, ears, head, hair, and mouth, and check Sts can remember and pronounce these words.

- **c** Get Sts, in pairs or individually, to answer the questions.
- **d 3 7.15** Play the audio for Sts to listen and check their answers to **b** and **c**.

Check answers. For \mathbf{c} , you could point to the three words on yourself, or get Sts to show you on themselves, before checking where the features are in the photos.

b see script 7.15 **c** eye

① 7.15

b

- 1 eye
- 2 stubble
- 3 wrinkles
- 4 lips
- 5 neck
- 6 cheek
- 7 forehead
- 8 chin

eyebrow, eyelash, eyelid

Now either use the audio to drill the pronunciation of the words, or model and drill them yourself. Give further practice of any words your Sts find difficult to pronounce.

e Tell Sts to go to **Vocabulary Bank The body** on *p.159*.

Vocabulary notes

Sts should know all the basic parts of the body, and here they expand their knowledge and also learn the words for organs, some of which they may have already seen when doing the vocabulary for illnesses and injuries.

The verbs related to parts of the body will probably all be new and will require extra practice.

Focus on **1 Parts of the body and organs** and get Sts to do **a** individually or in pairs.

① 7.16 Now do **b**. Play the audio for Sts to listen and check.

Check answers.

3 7.16

The body

1 Parts of the body and organs

- 4 ankle
- 1 calf
- 2 heel3 knee
- 7 elbow
- 6 fist
- 6 fist 9 nails
- 5 palm
- 8 wrist
- 13 bottom
- 10 chest
- 14 hip
- 12 thigh
- 11 waist
- 15 brain18 heart
- 17 kidnevs
- 16 liver
- 19 lunas

Now either use the audio to drill the pronunciation of the words, or model and drill them yourself. Give further practice of any words your Sts find difficult to pronounce.

Don't focus on silent consonants at this point, as Sts are going to practice this in the next section.

Now do **Activation** and get Sts to cover the words, look at the pictures, and try to remember the words.

Focus on **2 Verbs and verb phrases** and get Sts to do **a** individually or in pairs.

① 7.17 Now do **b**. Play the audio for Sts to listen and check. Check answers.

7.17

2 Verbs and verb phrases, b

- 1 bite your nails
- 2 blow your nose
- 3 brush your hair / brush your teeth
- 4 comb your hair
- 5 fold your arms
- 6 hold somebody's hand
- 7 touch your toes
- 8 suck your thumb
- 9 shake hands / shake your head
- 10 shrug your shoulders
- 11 raise your eyebrows

Now either use the audio to drill the pronunciation of the verb phrases, or model and drill them yourself. Give further practice of any words your Sts find difficult to pronounce.

EXTRA IDEA Pause the audio after each line and get Sts to mime the action.

Now focus on **c**. Explain that these verbs describe the movement of a part of the body, e.g., *wink* (demonstrate it). Then get Sts, individually or in pairs, to do the exercise.

① 7.18 Now do **d**. Play the audio for Sts to listen and check. Check answers.

① 7.18

d

- 1 He winked at me to show that he was only joking. eye
- 2 The steak was tough and difficult to chew. teeth
- 3 When we met, we were so happy, we hugged each other. arms
- 4 Don't scratch the mosquito bite. You'll only make it worse. **nails**
- 5 He waved goodbye sadly to his girlfriend as the train left the station. **hand**
- 6 Some women think a man should kneel down when he proposes marriage. **knee**
- 7 The teacher frowned when she saw all the mistakes I had made. **forehead**
- 8 The painting was so strange, I stared at it for a long time. eyes
- 9 She got out of bed and yawned and stretched. **mouth / arms**
- 10 If you don't know the word for something, just point at what you want. finger

Give further practice of any words your Sts find difficult to pronounce.

Now do **Activation** and put Sts in pairs, **A** and **B**. Sts **A** (book open) say a verb phrase to Sts **B**, who mime the action. Sts then switch roles.

Tell Sts to go back to the main lesson 7B.

EXTRA SUPPORT If you think Sts need more practice, you may want to give them the **Vocabulary** photocopiable activity at this point.

EXTRA IDEA Tell Sts you are going to give them some instructions and they have to mime the action. Demonstrate by saying *Shake hands with the person next to you*, and check Sts are all doing the correct thing.

Read out some or all of the instructions, pausing after each imperative and checking that Sts are doing it correctly: Fold your arms. Raise your hand. Scratch your head. Bite your nails. Wink. Wave goodbye. Stare at the person next to you. Point at the board. Stretch your arms. Shrug your shoulders. Touch your toes.

4 PRONUNCIATION silent consonants

Pronunciation notes

Many English words have a silent consonant that is not pronounced. Emphasize to your Sts that when they check the pronunciation of a new word in a dictionary, the phonetic transcript will help them to see when a consonant (or syllable) is not pronounced.

a Focus on the task. Remind Sts to say the words aloud to help them.

EXTRA CHALLENGE Elicit answers before playing the audio.

b (1) 7.19 Play the audio for Sts to listen and check. Check answers by getting Sts to write the words on the board and cross out the silent consonants (they are marked in orange in the key).

calf comb kneel palm thumb wrinkles wrist

7.19

See words in the Student Book on p.72

Then ask Sts the two questions.

At the beginning of a word, kn is pronounced /n/, and wr is pronounced /r/.

At the end of a word, mb is pronounced /m/.

EXTRAIDEA Elicit more words beginning with *kn* and *wr*, e.g., *know*, *knife*, *wrong*, *wrap*, *write*, and ending in *mb*, e.g., *bomb*, *lamb*, etc., but <u>not</u> the words in **c**.

- **c** Focus on the task and give Sts time to do it in pairs. You could do the first two with the class (1 *honest*, 2 *fasten*). Tell Sts <u>not</u> to write the words.
- **d ① 7.20** Tell Sts to match the words A–L to the phonetics in **c** .

Play the audio for Sts to listen and check.

① 7.20

- 1 H honest
- 2 F fasten
- 3 J muscle
- 4 K whistle
- 5 A aisle
- 6 E doubt
- 7 D design8 G half
- 9 L whole
- 10 B calm
- 11 C climb 12 I knock

z i knock

Now play the audio again and tell Sts to cross out the silent consonant in each word.

Check answers (see the **bold** consonants in orange in the key) and make sure Sts can remember the meaning of all the words.

1 honest 2 fasten 3 muscle 4 whistle 5 aisle
6 doubt 7 design 8 half 9 whole 10 calm 11 climb
12 knock

EXTRA SUPPORT Give Sts time to practice saying the words. You could also play the audio again, pausing after each word for Sts to listen and repeat.

e Now focus on the phrases and get Sts to practice saying them in pairs.

Get some Sts to say the phrases to the class.

EXTRA SUPPORT Read each phrase to the class, getting Sts to repeat it after you. Then put Sts in pairs and get them to practice saying them.

5 READING & SPEAKING understanding the principles of an experiment

a Focus on the title of the article, *The best way to spot a liar...* or is it?, and remind Sts what the verb to spot means (= to see or notice something, especially suddenly).

Give Sts time to read the first paragraph and answer the questions.

Check answers.

The accepted "best way" is using body language clues such as avoiding eye contact, blushing, fidgeting, and laughing nervously.

The purpose of Ormerod's experiment was to develop a more reliable method of lie detection that relied on people's words, not their body language.

b Focus on phrases A–E and make sure Sts understand all the vocabulary, e.g., open questions, rapport, contradictions, etc.

Give Sts time to read the rest of the article and fill in the blanks.

Get Sts to compare with a partner, and then check answers.

EXTRA SUPPORT Before Sts read the article the first time, check whether you need to pre-teach any vocabulary.

1 B 2 A 3 E 4 D 5 C

c Focus on statements 1–6 and make sure Sts understand all the vocabulary.

Give Sts time to read the article again and mark the statements T (true) or F (false). Remind them to correct the false ones

Get Sts to compare with a partner, and then check answers.

- **2** F (They had to prepare their own cover story.)
- **3** F (The officers randomly selected passengers for questioning.)
- 5 F (Only if passengers suddenly began to give much shorter answers, or began to avoid answering directly.)
- **6** F (The experiment proved that verbal clues are far more effective than body language in helping to identify a liar.)

Help with any other new vocabulary. Elicit or model the pronunciation of any difficult words.

d Put Sts in pairs, **A** and **B**. Go through the instructions and make sure Sts know what to do. Sts A start by asking Sts **B** the first question. Sts **B** must reply Yes, I have irrespective of whether it is true or not. Then Sts A must use some of the techniques mentioned in the article to get information and figure out whether Sts B are telling the truth or not. When Sts A have finished, they should tell their partner whether they think they are lying or telling the truth. Sts **B** should then "confess."

Sts now switch roles and repeat the process for question 2.

They then repeat the process for questions 3 and 4.

e Find out, with a show of hands, how many Sts guessed correctly for both situations in d.

Then ask if Sts think Thomas Ormerod's techniques helped them.

6 WRITING describing a photo

Tell Sts to go to **Writing Describing a photo** on p.119.

- **a** Focus on the first photo and give Sts time to read the description. Tell them not to worry about the blanks. Elicit some opinions.
- **b** Focus on the task and the words and phrases in the list. Point out that the first one (In the foreground) has been done for them

Get Sts to fill in the blanks.

Check answers.

- 2 In the center 3 in front of 4 On the left 5 outside 6 In the background 7 behind 8 across from
- **c** Go through the instructions. Put Sts in pairs to discuss what they think the people in photo 2 are thinking or feeling. Tell them also to discuss how they will divide the information into paragraphs.

Focus on the **Useful language: describing a photo or** picture box and go through it with Sts.

- **d** Either get Sts to write the description in class (set a time limit of, e.g., 20 minutes), or get them to write at home for homework.
- e Sts should check their description for mistakes before handing it in.

6&7

Colloquial English Performances

Lesson plan

In The Interview, the person interviewed is Simon Callow, a British actor, stage director, and author.

In The Conversation, Sts watch three people discussing whether a live performance is always better than a recorded one. Sts then discuss this question as well as a couple of other questions related to the topic, focusing on phrases for giving yourself time to think, checking if others agree with you, and phrases for apologizing for interrupting.

More materials

For teachers

Teacher Resource Center

Video Colloquial English 6&7 Quick Test 7 File 7 Test

For students

Workbook Colloquial English 6&7 Can you remember? 6&7

Online Practice Colloquial English 6&7 Check your progress

OPTIONAL LEAD-IN (BOOKS CLOSED)

Tell Sts that they are going to watch an interview with an actor who has worked in the theater and in the movies. Write on the board:

ACTING IN THE THEATER / ACTING IN THE MOVIES

Give Sts two or three minutes, in pairs, to think of some of the differences between these two kinds of acting. Get feedback from the class and write their ideas on the board.

1 THE INTERVIEW Part 1

- **a** Books open. Focus on the biographical information about Simon Callow. Either read it out loud, or give Sts time to read it. You might want to point out that a CBE (Commander of the Order of the British Empire) is an award given by the Queen to someone who has made a distinguished contribution in their area of activity. Focus on the question and do it as a whole-class activity.
- **b** Focus on the task and give Sts time to read sentences 1–5. Remind Sts that they do not need to correct the false ones at this stage.

Go through the **Glossary** with the class.

Play the video (**Part 1**) once the whole way through for Sts to mark the sentences T (true) or F (false).

Get Sts to compare with a partner, and then check answers.

EXTRA SUPPORT Before playing the video, go through the listening scripts and decide if you need to pre-teach / check any vocabulary to help Sts when they watch.

1 F 2 T 3 T 4 T 5 F

I = interviewer, S = Simon Callow

Part 1

- I How did you get into acting?
- S I was about eighteen; it was my first real job, and it was a very unusual job because I was working in the box office of the Old Vic theater. Then, not only did I get to see an awful lot of plays, but I also met the actors and I was able to sneak into rehearsals, in the theater – quite illegally – and I became fascinated by the work of the theater.
- I What in particular fascinated you?
- 5 The thing that fascinated me, as I said, was when I was in rehearsals, there was this...the work of the theater, the sort of work it was. So, I'd stand at the back of the Old Vic theater when the actors were rehearsing, but mostly it consisted of people sitting rather glumly about saying, "Well, I don't know how to do this, I don't know how to do this, I don't know how to make this scene work, I don't understand my character," and the director would try to help them to understand the character or suggest a move here or a move there, or maybe they'd try walking in a different way or putting on a different hat, and bit by bit it started to fall into place. And I thought, "What a wonderful job, what a fantastically interesting job to wrestle with these kinds of problems, try to understand the characters, trying to find out how best to express them and show them off." So I...I came to acting very much from that point of view.
- I The role that first made you famous as a young actor was playing Mozart in the original theater production of Amadeus, which later went on to become a film. What was the most challenging thing about playing the part of Mozart?
- S What was a challenge was that Mozart was a person who'd actually lived and was indeed one of the greatest artistic geniuses of the whole of Western civilization, and I was a great lover and admirer of Mozart's music, so there was a tremendous...uh... challenge to bridge the character that Peter Shaffer had written. Peter Shaffer knows all about Mozart; he could so that Mozart was...was...uh...uh...sort of a smutty...uh...hysterical child, really...uh...in a lot of the play. My job was to reconcile that with the fact that he wrote *The Marriage of Figaro*, and that was tremendously hard.
- Was Mozart one of your most satisfying roles?
- 5 No, I wouldn't say that...that it was the most satisfying. It was the most exciting because its...its fame...uh...almost from the moment it was announced was overwhelmingly greater than anything I had ever done, and to be honest, ever have done since. The fact that the play was very, very controversial when it opened proved to be...uh...very, um, um, shocking for many people, only increased the excitement around it, and it was... uh...uh...astonishing to look out into the auditorium every night and to see Paul Red...Newman, or, or, or, or Robert Redford, or, or, or Ava Gardner, or Margaret Thatcher sitting out there, because everybody had to see that play.
- **c** Before Sts watch again, put them in pairs to discuss why they think 1 and 5 are false.

Play the video again the whole way through, pausing as necessary.

Check answers.

- 1 His first job was in the box office of the Old Vic theater.
- 5 It was the most exciting role he has had because it made him famous.

EXTRA SUPPORT If there's time, you could get Sts to watch again with subtitles, so they can see exactly what they understood / didn't understand. Translate / Explain any new words or phrases.

d Do the questions as a whole-class activity, or put Sts in pairs and then get some feedback.

Part 2

a Focus on the task and Glossary.

Give Sts time to read 1–4, making sure they know the meaning of crucial and utterly in number 2.

Play the video (Part 2) once the whole way through. Then play again if necessary.

Get Sts to compare with a partner, and then check answers.

- 1 He loves them both.
- 2 There's an audience. Every single performance is utterly different.
- 3 The director and editor because they can change the way the scene or the characters appear by the way they edit it (e.g., they can make a sad scene funny or an actor appear to be stupid).
- 4 No, because when you act in a movie, you have the cameras right in front of you.

Part 2

- Over your career, you have acted in the theater and you have also acted in many films. Which do you prefer?
- They're absolutely different media: they require different things from you as an actor - I love them both. But they are each of them completely different; you bring completely different things to them. Obviously, the crucial difference with the theater is that there's an audience there, and that's such an important aspect of it in every way. It's important because you have to reach out to them - make sure that everybody can hear and see what you're doing. The beauty of the theater is that every single performance is utterly different from every other one.
- How do you motivate yourself to play the same character again night after night?
- 5 I think as you get older, you realize that, um, you never get it right. I...I mean, I've...I've probably about half a dozen times in my forty years of acting have thought, "Well that was a really good performance"...uh...but it can always be better. And so, one goes to the theater every day hoping that it'll be in some way better. Uh...uh...you know, there is always the possibility you might get it right. I mean, you never do; you never can.
- I So what for you is the main difference with film acting?
- 5 Uh...in movies or...or television film which is what almost all television is nowadays – um, a lot of those responsibilities are... lie with the director and the editor. And having directed a film myself, I know perfectly well that you can make a sad scene funny; you can make a slow scene fast...uh...uh...in the editing suite. It's...it's an astonishing...uh...power that a director and editor have. Um...uh...you can make a character seem stupid just by editing them a certain way, or make them seem brilliant by editing them in a different way. So in that sense, the actor is rather powerless.
- Anything else?
- The other thing that's very hard about acting on film is that, hilariously, it's regarded as a sort of naturalistic medium, but in no sense is it that for the actor, because you're...you're, you know, first of all, there are some, you know, little metal objects right in front of you, sort of, staring at you as you're doing your love scene or whatever else it might be.
- **b** Focus on the task and give Sts time to read 1–4. Play the video again the whole way through for Sts to complete the task.

Get Sts to compare with a partner, and then check

EXTRA SUPPORT When you play the video the second time, pause after each question has been answered and get Sts to compare what they have understood.

- 1 He is referring to the audience in a theater.
- 2 He is saying that you can never give the perfect performance as a theater actor.
- 3 The movie actor can't do anything because the editor has all the power.
- 4 He is referring to the cameras.

EXTRA SUPPORT If there's time, you could get Sts to watch again with subtitles, so they can see exactly what they understood / didn't understand. Translate / Explain any new words or phrases.

c Do the questions as a whole-class activity.

Part 3

a Focus on the photos and ask Sts if they know either of the actors.

Now focus on the **Glossary** and the task.

Play the video (Part 3) once the whole way through for Sts to do the task. Play again if necessary.

Get Sts to compare with a partner, and then check answers.

EXTRA SUPPORT When you play the video the second time, pause after each question has been answered and get Sts to compare what they have understood.

- 1 When they are good, he loves it. When they aren't good, it is
- 2 He was very lucky to see them. Most people nowadays have forgotten them. They were wonderful onstage.
- 3 He is the only modern actor who approaches his roles as the great actors used to.
- 4 He hates wearing it. It's uncomfortable and sticky.
- 5 He doesn't get stage fright, but he becomes very self-conscious.

Part 3

- I Do you enjoy watching other actors acting?
- 5 I love watching other actors acting. I've been obsessed by acting since I was a child, and I'm a great connoisseur of it, and I think I'm quite a good judge of it, and so I adore watching other actors work when it's good. When it's not, it's a great pain to me.
- Who were the first great actors you saw?
- As a young man, and a boy, I was extraordinarily lucky to see that fabled generation of actors of...of Gielgud and Richardson, Olivier, Edith Evans, Peggy Ashcroft. People now almost all completely forgotten. Uh...uh...even if they made movies, it's unlikely that people of a younger generation know who they are, but...but...uh...when...when they were alive and kicking, and...uh...doing their extraordinary work onstage, it...it...it was something quite...quite remarkable. I mean, it was...it was the sort of thing that nobody attempts any more.
- I Do any modern actors come close to that golden generation?
- S In movies, not always, but...but sometimes Daniel Day-Lewis does...uh...l think probably approach a role in the way that a lot of them might have approached it.
- Is there anything you don't like about acting?
- 5 I don't much like wearing makeup. I sweat a lot, it comes off, it's uncomfortable, it's sticky, and I do everything I can to avoid wearing makeup.
- I Do you still get stage fright?
- S I don't get stage fright, but I do get self-conscious, and I hate that and I wish I didn't, particularly at events like first nights – because I don't know how it's impossible to ignore the fact that there are at least 100 people sitting out there, judging you. You know, I think almost all actors feel tremendous longing for the first night to be over, but it has to happen. It's like a sort of operation – it's, you know, it's got to happen, it's going to hurt, but you will feel better afterwards.

EXTRA SUPPORT If there's time, you could get Sts to watch again with subtitles, so they can see exactly what they understood / didn't understand. Translate / Explain any new words or phrases.

b Do the questions as a whole-class activity, or put Sts in pairs and then get some feedback. You could tell the class if you have any favorite actors, why you like them, and which of their characters you like best.

2 LOOKING AT LANGUAGE

This exercise looks at a feature of spoken English that is illustrated by the interviewer – using modifiers to make his language more expressive. Focus on the **Modifiers** box and go through it with the class.

Now focus on the task and give Sts time to read extracts 1-7.

Play the video, pausing after each extract to give Sts time to write

Check answers.

- 1 fantastically 2 hard 3 greater 4 absolutely
- 5 completely 6 different 7 extraordinarily
- ...I thought, "What a wonderful job, what a fantastically interesting job..."
- 2 My job was to reconcile that with the fact that he wrote *The* Marriage of Figaro, and that was tremendously hard.
- 3 ...its fame, almost from the moment it was announced was overwhelmingly greater than anything I had ever done...
- 4 They're absolutely different media: they require different things from you as an actor...
- ...you bring completely different things to them.
- 6 The beauty of the theater is that every single performance is utterly different from every other one.
- As a young man, and a boy, I was extraordinarily lucky to see that fabled generation of actors of...of, of Gielgud and Richardson, Olivier,...

3 THE CONVERSATION

a Focus on the photo and tell Sts they are going to watch these three people answer a question, which they will see on the screen.

Focus on the task and make sure Sts understand what they have to do. Give Sts time to read the three options. Play the video and pause after the question. Remind Sts of the pronunciation of *live* when it is an adjective.

Now play the video once the whole way through for Sts to listen and mark the correct option.

Check the answer.

EXTRA SUPPORT Before playing the video, go through the listening script and decide if you need to pre-teach / check any vocabulary to help Sts when they listen. It may help Sts to understand some of the British English words in the video: pitch = mound, as in baseball mound; oversubscribed = sold out; up in the gods = in the cheap seats high up at the back of the theater.

3 it's impossible to generalize because it depends on the event.

- I = interviewer, D = Devika, J = John, M = Mark
- Do you think it's always true that a live performance is better than a recorded one?
- D That's a really difficult question. I love going to the cinema. I will happily go to the cinema on a Saturday night and watch a big flashy superhero film where there's really good sound effects and music and visuals that obviously have already been made by you know, computer graphics and it's really fun, but I also have a really big soft spot in my heart for going to the theater. Going to the theater to watch some Shakespeare or any modern plays – um, live, onstage, maybe with a, a band or an orchestra underneath the stage you can see or you definitely hear. I think that has a certain magic to it that you can't replicate on, in the cinema. It's a very different experience.
- J And is it true then that it is better for the, the audience to actually enjoy it more if it's a live performance rather than a pre-recorded or a, a film?
- D That's the thing for me personally as an audience member, I, it's really hard – I think it's difficult to say it's better or worse or which is the ultimate best experience because they're just very different.
- But if you go to a live one though you, then you participate don't you because you're part of it – there's the actors and everything that's happening...
- D True.
- ...and then you are part of it because they're bouncing off you and it's, so it is true.
- M A lot will, a lot will depend on, on factors other than just what's happening in front of you on the stage or the pitch or whatever type of event it is. If you're sitting, let's say, high up or with a slightly obstructed view or the seats are uncomfortable or you don't have enough leg room – you know, there are other factors that could sway your enjoyment such that seeing a recorded version of the, the live event that you've been at would actually have been preferable. Um, I think a good example would be going to a major sporting event now because they're nearly always oversubscribed, you know, crowds of people everywhere. I was at a major rugby match recently and we were sitting way, way up in the gods at the very back of the stadium and they had giant screens which were kind of showing the match simultaneously and in fact, all around me I could see a whole sea of heads sort of turned to the screen because you got, you got a better view and you could better understand what was happening on the pitch by looking at the TV screen rather than peering down at what was going on several hundred meters down below you.
- D True. Yeah. It'd say it's similar...
- As a live performance excuse me, yeah as a live performance though, you are involved if you are in the audience, obviously, because you're watching and seeing what happens and you're looking at the nuances and whatever, so I suppose it is true that it's um, that it is more – it's better, I suppose.
- D I think it also really heavily depends on what the audience is like that you're with. So I've been - I love live music, and I've been to plenty of live music events – concerts and festivals and things, you know, around the country, and I love them. However, sometimes you'll be in a crowd of other people enjoying the music and they're talking and it's noisy and actually I couldn't hear anything in the first place – I couldn't actually hear the band or the singer or the musician I wanted to hear, so I could have just gone home and listened to a CD.
- That's intriguing isn't it, the difference between the two.
- M At the end of the day, it's very subjective. So much depends on the person, the event, the arena, and so on.
- **b** Focus on the task and give Sts time to read 1–5. Check they understand all the vocabulary, e.g., flashy, sway, etc. Play the video again for Sts to answer the questions. Get Sts to compare with a partner, and then play again if necessary.

Check answers.

- 1 Positive. She loves watching big flashy superhero films in the cinema on a Saturday night. She likes the sound effects and music and visuals.
- 2 Positive. She likes seeing Shakespeare and modern plays in the theater. They are magical, a very different experience from the cinema.
- 3 Negative. Sitting too high up or having a bad view at the theater, uncomfortable seats or not enough legroom.
- 4 Negative. He noticed that the crowd were watching the big screen because they had a better view rather than looking straight at the pitch.
- 5 Negative. They can be noisy, so she can't hear the music and would be better listening to a CD at home.

EXTRA SUPPORT If there's time, you could get Sts to watch again with subtitles, so they can see exactly what they understood / didn't understand. Translate / Explain any new words or phrases.

- **c** Either do the questions as a whole-class activity, or put Sts in pairs and then get some feedback.
- **d** Focus on the task and give Sts time to read the six extracts.

Play the video for Sts to listen and complete the missing words.

Get Sts to compare with a partner, and then play the video again if necessary.

Check answers.

1 really difficult question2 it's difficult to say3 don't you4 let's say5 you know6 isn't it

- 1 That's a really difficult question. I love going to the cinema.
- 2 I think it's difficult to say it's better or worse...
- 3 But if you go to a live one though, then you participate, don't you, because you're part of it...
- 4 If you're sitting, let's say, high up or with a slightly obstructed view...
- 5 I've been to plenty of live music events concerts and festivals and things, you know, around the country, and I love them.
- 6 That's intriguing isn't it, the difference between the two.
- **e** Focus on the task and put Sts in pairs to answer the question.

Check answers.

give themselves time to think 1, 2, 4, 5 check the others agree 3, 6

EXTRA SUPPORT Do this as a whole-class activity.

EXTRA IDEA Dictate the following sentence stems:

- **1** What's your favorite ...?
- **2** Which do you prefer, ... or ...?
- **3** What the best ... you have ever ...?

Put Sts in pairs and get them to ask and answer the questions, using phrases from **d** to give themselves time to think.

f Put Sts in small groups of three if possible. Focus on the questions, and check Sts understand them. Then set a time limit for Sts to discuss them.

Monitor and help, and encourage them to use phrases in ${\bf d}$ either to give themselves time to think or to check the others agree.

Get feedback from various groups. You could also tell the class what you think.

8A Cutting crime

- **G** the passive (all forms); have something done; it is said that..., he is thought to..., etc.
- **V** crime and punishment
- P the letter u

Lesson plan

The topic of this lesson is crime. The lesson begins with a Metropolitan Police podcast, which gives practical tips on how to stay safe in city streets. This is followed by a vocabulary focus on crime and punishment, presented through a quiz based on information from an ex-burglar, and a pronunciation focus on the different pronunciations of the letter u. The first half of the lesson ends with Sts talking about local crime in their area, witnessing crimes, and any experience they have of crimes such as theft and vandalism. In the second half of the lesson, some light-hearted news stories about crimes that went wrong provide a natural context for the review of passive forms, and Sts also learn how to use the causative have (I had my bag stolen), as well as the structure it is said that... / he is said to... They then read an article about a man who was a victim of the modern crime of identity theft, after he had posted photos online. Sts discuss whether they think certain activities should be illegal or not, and how perpetrators should be punished. The lesson ends with Sts writing a magazine article expressing their opinion on either the legality of downloading music or squatters' rights.

More materials

For teachers

Photocopiables

Grammar the passive (all forms); have something done; it is said that..., he is thought to..., etc. p.176
Communicative Good laws? p.207 (instructions p.187)
Vocabulary Crime and punishment p.226
(instructions p.216)

For students

Workbook 8A Online Practice 8A

OPTIONAL LEAD-IN – THE QUOTE

Write the quote at the top of *p.76* on the board and the name of the person who said it, or get Sts to open their books and read it.

You could tell Sts that Val McDermid is also a feminist and socialist. Most of her writing is crime, but she has also written a children's book as well as non-fiction. Some of her novels have been adapted for TV.

Ask Sts what they think the quote means and whether they agree with it.

- **1 LISTENING** using your knowledge of the world to help you understand formal advice
- **a** Focus on the situation and do the questions as a whole-class activity. You could demonstrate by telling Sts how you would feel and what you might do to feel safer.
- b Focus on the crime prevention website page and the task.
 You could ask Sts if similar websites exist in their country.
 Either get Sts to read the introduction individually, or read it out loud.

EXTRA SUPPORT Ask Sts some comprehension questions to check they have understood the introduction, e.g., What does "make yourself less of a target" mean? (Make yourself less obvious / visible) Explain "moving with purpose" in your own words. (Walking with an aim, knowing where you are going) etc.

Now put Sts in pairs and set a time limit for them to look at each picture and decide what piece of advice they think they represent. They should also try to fill in the blanks in the headings (highlight that there is just one word missing in each headline).

Elicit some ideas from various pairs, both for the advice and the headings, but <u>don't</u> tell Sts if they are correct or not.

c 1 8.1 Tell Sts they are now going to listen to the police podcast. Play the audio, pausing after each piece of advice to give Sts time to complete the headings and listen to the advice.

Get Sts to compare with their partner, and then check answers. Make sure Sts understand each heading. Elicit or model any words your Sts find difficult to pronounce.

EXTRA SUPPORT Read through the script and decide if you need to pre-teach any new vocabulary before Sts listen.

1 prepared 2 assertive 3 aware 4 Hide 5 against 6 instincts 7 plan 8 trouble

3 8.1

(script in the Student Book on *pp.128–129*)
Stay safe

Street crime is often unplanned, so making yourself less of a target, moving with purpose, and being aware of your surroundings will go a long way to keeping you safe when you're out and about. Here are eight important pieces of advice.

- 1: Be prepared. Always plan your route in advance. Carry a fully charged cell phone and some cash, and tell someone where you're going.
- 2: Be assertive. From the moment you step out onto the street in the morning, you need to look assertive and act and walk with confidence. This will always make you appear in control and you will seem much less vulnerable.
- 3: Be aware. Using a cell phone, whether you're calling, messaging, or looking up information, reduces your awareness of your surroundings. So does listening to loud music on headphones, or wearing a hooded jacket or sweatshirt.
- 4: Hide it. Keep your valuables hidden either in a bag or under your clothes. This includes your phone, other devices such as cameras or tablets, and jewelry. Remember out of sight, out of mind.

5: Go against the flow. When you're walking on the sidewalk, always face towards the oncoming traffic. This will make it more difficult for thieves on two wheels to ride up from behind and snatch your bag. But, don't forget to still be aware of anyone approaching from ahead of you.

6: Trust your instincts. At night, try to avoid walking alone in places such as parks and quiet side streets, or in fact, in any area you don't know. If you do have to walk, keep to busy places where there is a lot of activity, good lighting, and security cameras. And if you're on public transportation, it's much better to travel with people you know or stick to routes that other people are using.

7: Make a plan. Discuss with friends what to do if something were to go wrong on your night out together, for example, if you were to get separated. Agree on a backup plan and keep an eye on each other during the evening. And stick to what you've agreed.

8: Look out for trouble. If a stranger offers you a ride, don't accept it, even if you're tired, or running late for an appointment. Be careful whose car you get into, especially at airports or train stations. Illegal drivers often don't have a valid driver's license and they overcharge passengers. Don't accept a ride from someone you don't know, especially when you can call a trustworthy ride-sharing service. Stay safe!

Now find out what advice Sts had predicted correctly in **b**.

d Tell Sts they are going to listen again and this time they must answer questions 1-8.

Give Sts time to read the questions, making sure they understand them.

Play the audio again, pausing after each piece of advice to give Sts time to answer the questions.

Get Sts to compare with their partner, and then play again if necessary.

Check answers.

- 1 Your route
- 2 It makes you appear in control and less vulnerable.
- 3 Call, message, look up information
- 4 Your phone, camera, iPod, jewelry
- 5 It makes it more difficult for thieves on bikes to ride up behind you and snatch your bag.
- **6** A lot of activity, good lighting, security cameras
- 7 Make a plan of what you would do if something went wrong, agree on a backup plan, keep an eye on each other during the evening.
- 8 Illegal drivers often don't have a valid driver's license and they overcharge passengers.

EXTRA SUPPORT If there's time, you could get Sts to listen again with the script on pp.128–129, so they can see exactly what they understood / didn't understand. Translate / Explain any new words or phrases.

e Either do this as a whole-class activity, or put Sts in pairs and then elicit some feedback for each question. You could also ask Sts if they know of any other advice to stay safe.

2 VOCABULARY crime and punishment

a Focus on the task and the title of the quiz, making sure Sts know what a burglar is. Elicit or model its pronunciation. Give Sts time to do the guiz individually.

Get them to compare their choices with a partner. If they have chosen different options, get them to explain their choice.

EXTRA SUPPORT Quickly go through the guiz before Sts work individually, to make sure Sts understand all the vocabulary, but <u>not</u> the highlighted words or phrases.

b Put Sts in pairs, **A** and **B**, and tell them to go to **Communication Beat the burglar**, **A** on *p.109*, **B** on *p.113*. Point out to Sts that the answers are from an ex-burglar.

Give Sts time to read their answers.

Tell Sts to go back to the main lesson 8A.

c In their pairs, Sts tell each other what they read in Communication Beat the burglar.

Then give Sts time to go through their guiz in **a** and check how many answers they got correct.

Find out with a show of hands how many Sts got all the answers correct. You could also ask Sts if they found any answers surprising.

Finally, help with any new vocabulary, and elicit or model the pronunciation.

d Get Sts to match the highlighted words in the quiz to definitions 1-5.

Get them to compare with a partner.

e **3.2** Play the audio for Sts to listen and check. Check answers by writing the words onto the board. Elicit or model the pronunciation of burglarized, burglar, and burglary.

3 8.2

- burglar
- be burglarized
- burglary
- break into
- steal

f Tell Sts to go to Vocabulary Bank Crime and punishment on p.160.

Vocabulary notes **Crimes and criminals**

Point out that:

- the words for the criminal and the verb are usually another form of the word for the crime. The exceptions are fraud, where we use the verb to commit fraud: and theft, where the verb is steal. The verb terrorize also exists, but is usually used to mean "to frighten and threaten people so that they will not oppose something or will do as they are told," e.g., Some local gangs are terrorizing the neighborhood. So, terrorize does not exactly equate with the crime of terrorism, which refers more to setting off bombs, etc.
- all the crime verbs are regular except for set (set set), steal, and sell, which Sts should already know.

What happens to a criminal

Highlight:

- that *charged with something* = formally accused of something
- that *trial* is used for more serious offenses, and *court* case for less serious cases
- that court can refer to the building or to the institution, e.g., judge and jury. Common expressions with court are to go to court or take someone to court.
- the difference between evidence (= things that indicate that someone might be guilty) and proof (= things that show that someone is definitely guilty)

Focus on **1 Crimes and criminals** and get Sts to do **a** individually or in pairs.

30 8.3 Now do **b**. Play the audio for Sts to listen and check.

Check answers.

3 8.3

Crime and punishment

1 Crimes and criminals

- 1 I blackmail, blackmailer, blackmail
- 2 L bribery, bribe
- 3 E burglary, burglar, break in / burglarize
- 4 D forgery, forger, forge
- 5 K fraud, fraudster, commit fraud
- 6 F hacking, hacker, hack
- 7 C hijacking, hijacker, hijack
- 8 A kidnapping, kidnapper, kidnap
- 9 O mugging, mugger, mug
- 10 B murder, murderer, murder
- 11 J robbery, robber, rob
- 12 G smuggling, smuggler, smuggle
- 13 P stalking, stalker, stalk
- 14 M terrorism, terrorist, use violent actions
- 15 N theft, thief, steal
- 16 H vandalism, vandal, vandalize

Now either use the audio to drill the pronunciation of the words, or model and drill them yourself. Give further practice of any words your Sts find difficult to pronounce.

Focus on **Activation** and get Sts to cover the chart, look at situations A–P, and say the crimes.

EXTRA CHALLENGE You may want to add other words for crimes, e.g., *arson*, *shoplifting*, *corruption*, etc.

Now focus on **2 What happens to a criminal** and get Sts to do **a** individually or in pairs.

30 8.4 Now do **b**. Play the audio for Sts to listen and check

Check answers.

3 8.4

2 What happens to a criminal

The crime

- 1 Carl and Adam committed a crime. They robbed a large supermarket.
- 2 The police **investigated** the crime.
- 3 Carl and Adam were **caught** driving to the airport in a stolen car.
- 4 They were arrested and taken to a police station.
- 5 The police questioned them for ten hours.
- 6 Finally, they were **charged** with armed robbery.

The trial

- 7 Two months later, Carl and Adam appeared in court.
- 8 They were accused of armed robbery and car theft.
- 9 Witnesses told the court what they had seen or knew.
- 10 The jury looked at and heard all the evidence.
- 11 After two days, the jury reached their **verdict**.
- 12 There was no **proof** that Adam had committed the crime.
- 13 He was acquitted and allowed to go free.
- 14 Carl was found **guilty**. His fingerprints were on the gun used in the robbery.
- 15 The judge decided what Carl's punishment should be.
- 16 He sentenced him to ten years in prison.

Give further practice of any words your Sts find difficult to pronounce.

Get Sts to focus on the **bold** words under *The trial* and elicit their meaning.

EXTRA SUPPORT Get Sts to look at the words in the two lists and try to remember their meaning.

Tell Sts to go back to the main lesson 8A.

EXTRA SUPPORT If you think Sts need more practice, you may want to give them the **Vocabulary** photocopiable activity at this point.

3 PRONUNCIATION & SPEAKING the letter u

Pronunciation notes

Like all vowels in English, the letter u can be pronounced in different ways, and crime vocabulary has several examples of the different pronunciations. Highlight to Sts that ur, unless followed by an e, is usually pronounced \sqrt{ar} , and they should watch out for the "hidden" \sqrt{y} in words like *accuse*, *music*, etc.

Remind Sts also that in gu + vowel, the u is silent, e.g., guard, guess, etc.

- **a** Focus on the task and elicit the sound and picture word for each row: /\(\lambda\)/ up, /\(\text{ur}\)/ tourist, and /yu/.
 - Now get Sts, individually or in pairs, to put the words in the correct row. Encourage them to say the words out loud before deciding which row they go into.
- **b** Now repeat the process and elicit the sound and picture word for each row: /ɪ/ fish, /ər/ bird, and /ɔ/ saw.

 Give Sts time to put the words in the correct row.
- **c 3 8.5** Play the audio for Sts to listen and check their answers to **a** and **b**.

Check answers and then elicit answers to the questions.

See script 8.5

1 short 2 /g/

3 8.5

W

up /A/ drugs, judge, mugger, punishment, smuggling

tourist /or/ jury /yu/ accuse

b

fish /I/ guilty

bird /ər/ burglar, murderer saw /ɔr/ caught, fraud, stalk

Now play the audio again, pausing after each group of words for Sts to listen and repeat.

Then repeat the activity, eliciting responses from individual Sts.

EXTRA SUPPORT If these sounds are difficult for your Sts, it will help to show them the mouth position. You could model this yourself or use the Sound Bank videos on the *Teacher Resource Center*.

d 30.8.6 Tell Sts they must listen and write the five sentences they hear.

Play the audio, pausing after each sentence to give Sts time to write.

Get Sts to compare with a partner, and then play the audio again if necessary.

Check answers.

3 8.6

- Luke was accused of smuggling drugs.
- "Murderers must be punished," said the judge.
- 3 The burglar is doing community service.
- 4 The jury said he was guilty of fraud.
- The stalker was caught last August.

Give Sts time to practice saying the sentences.

EXTRA SUPPORT Play the audio again, pausing after each sentence for Sts to listen and repeat.

e Focus on the task and put Sts in small groups. Give them time to ask and answer the questions. Encourage them to ask for and give as much information as possible.

Monitor and correct pronunciation where necessary. Finally, get feedback from individual Sts and contribute opinions or experiences of your own if appropriate.

EXTRA SUPPORT You could do this as a whole-class activity, especially with a small class, eliciting answers from different Sts and contributing yourself.

EXTRA IDEA You could also ask Sts if they know of any famous or recent examples of the crimes below, and whether they can remember who was involved or what happened:

murder kidnapping stalking blackmail fraud hijacking

- **4 GRAMMAR** the passive (all forms); have something done; it is said that..., he is thought to..., etc.
- **a** Give Sts time to read the three stories and answer the question. Tell them not to worry about options 1–9. Check answers.

A Story 2 B Story 1 C Story 3

b This exercise reviews different forms of the passive and Sts' ability to choose between the active and passive forms. Get Sts to read the stories again and to circle the correct form of the verb.

Get them to compare with a partner, and then check answers.

- 1 being caught 2 failed 3 was found 4 snatched
- **5** was demonstrating **6** was caught **7** had been broken
- 8 called 9 has been charged
- **c** Do this as a whole-class activity.

2

EXTRA CHALLENGE Get Sts, in pairs, to retell the three stories from memory. Or put Sts in groups of three and get each student to retell one of the stories.

d 0 8.7 Tell Sts they are going to listen to another crime

Play the audio once the whole way through for Sts to listen and answer the question.

Get Sts to compare with a partner, and then check the

He always says "please" and "thank you" when he orders people to give him money.

3 8.7

(script in the Student Book on p.129)

N = newscaster, P = police officer

- N Police in Stockport in the UK are looking for a man who is said to be the most polite armed robber. The robber always says please and thank you when he orders store workers to give him money from the cash register. It is believed that he is a tall man in his early forties and that he wears a mask and rubber gloves during the robberies. It is thought that he has robbed at least four stores in Stockport in recent weeks. DI Anderson from Greater Manchester Police has given a warning to the public.
- P He is reported to be polite to his victims, but there's nothing polite about armed robbery. Last week, this man used a knife to threaten store workers and they were terrified. Saying please and thank you doesn't change that.
- e Focus on the task and give Sts time to read the four extracts from the listening.

Play the audio again, pausing after each extract is said on the audio, for Sts to listen and fill in the blanks. Get Sts to compare with a partner, and then check answers

1 to be 2 that he is 3 that he has robbed 4 to be polite

Now ask Sts how the structure is different between 1 and 4, and 2 and 3.

After is said and is reported..., use the infinitive. After it is believed... and it is thought..., use that + subject + verb.

You might want to highlight that after I / you / we / they, you also use the infinitive.

f Tell Sts to go to **Grammar Bank 8A** on p.146.

Grammar notes

The passive (all forms)

Sts at this level should be familiar with all the different forms of the passive, but it is likely that they will be more confident with the present and past forms that they have been using since Level 2 than with the more complex forms (e.g., past continuous, past perfect, gerund, and base form).

You may want to quickly review the basic forms with a chart that shows that it is the verb be that keeps changing in each sentence, e.g.,

A new parking garage	is built every year.
	was built last year.
	is being built right now.
	has just been built.

The use of by in passive sentences

Some Sts may tend to overuse by and want to include it every time they use the passive. One of the exercises here tries to correct this tendency.

have something done (causative have)

The most common use of this structure is to get somebody to do something for you, e.g., I need to have *my car fixed.* However, it can also be used to express something, usually bad, that has been done to you, e.g., I had my wallet stolen.

You may want to tell Sts that, especially in this first use, we sometimes use get instead of have, e.g., I need to get my car fixed.

it is said that..., he is thought to..., etc.

These "advanced" passive structures are included more for recognition than production because they are low-frequency in spoken English. However, Sts will certainly come across them if they read news websites or watch TV in English.

Focus on the example sentences for **the passive (all forms)** and play audio **③ 8.8** for Sts to listen and repeat. Encourage them to copy the rhythm. Then go through the rules with the class.

Repeat for *have something done* (causative *have*) **3.9** and *it is said that..., he is thought to...*, etc. **3.10**.

Focus on the exercises and get Sts to do them individually or in pairs.

If they do them individually, get them to compare with a partner. Check answers, getting Sts to read the full sentences.

a

- 1 My phone has been stolen.
- 2 My house is being painted.
- 3 A meeting will be held to discuss the problem.
- 4 If the burglar hadn't been found in time, he would have left the country.
- 5 Miranda thinks she was followed / was being followed last night.
- 6 I hate being woken up when I'm fast asleep.
- 7 The local police station is going to be closed.

b

- 1 Tim had his social media account hacked.
- 2 Have you ever had your bag snatched?
- 3 They need to have the security camera checked to make sure that it's working.
- 4 We had our photo taken in front of the Colosseum.
- 5 As a result of the burglary, they're going to have a safe put in.

_

- 1 The burglar is believed to be a local man.
- 2 It is said that the muggers are very dangerous.
- 3 The robbers are thought to have entered through an open window.
- 4 It is said that the murderer has disappeared.
- 5 The trial is expected to last three weeks.

Tell Sts to go back to the main lesson 8A.

EXTRA SUPPORT If you think Sts need more practice, you may want to give them the **Grammar** photocopiable activity at this point.

5 READING understanding truth and lies

a Put Sts in pairs and give them time to discuss questions 1–3. You could demonstrate the activity by answering the questions yourself.

Get some feedback from various pairs.

b Focus on the photos and article, and questions 1–3, making sure Sts know the meaning of the adjective suspicious /sə'spɪʃəs/ (= feeling that someone has done something wrong, illegal, or dishonest, without having any proof) and the noun scammer /'skæmər/ (= a person who illegally tricks someone, usually with the purpose of getting money from them). Elicit or model their pronunciation. If necessary, elicit / explain that the black market is an illegal form of trade in which things that are difficult to obtain are bought or sold.

Set a time limit for Sts to read the article once and answer the questions.

Get Sts to compare with a partner, and then check answers.

EXTRA SUPPORT Before Sts read the article the first time, check whether you need to pre-teach any vocabulary, but not the highlighted words or phrases.

- 1 Steve and his sister; Martin said it was him and his dead wife.
- 2 Because one showed Steve (having breakfast in a hotel) with long hair, and one that was supposed to have been taken later the same day showed Steve (in a pool) with shorter, darker hair
- 3 Steve had scratched his face; the scammer used it to claim he (Martin) had been in a car accident.
- **c** Give Sts time to read questions 1–5 and their three options.

Get Sts to read the article again and answer the questions.

EXTRA IDEA You could get Sts to underline the parts of the text that give them the answers.

Check answers.

1 c 2 b 3 b 4 a 5 b

d Focus on the highlighted words and phrases related to scams. Get Sts, in pairs or individually, to guess their meaning. Tell them to read the whole sentence because the context will help them guess. Then they should match them to a synonym in the list.

Check answers, either explaining in English, translating into Sts'L1, or getting Sts to check in their dictionaries.

1 thought that 2 trick (vb) 3 said that (even though it wasn't true) 4 fraud 5 make use of (in a dishonest way)
6 give 7 chosen 8 careful

Help with any other new vocabulary. Elicit or model the pronunciation of any difficult words.

6 SPEAKING

- **a** Do this as a whole-class activity.
- **b** Focus on the instructions and go through each question, eliciting the meaning of any words you think your Sts don't know, e.g., *threatening*, *breed*, etc.

Give Sts time to decide whether they think each situation is illegal or not, why (not), and if illegal, what they think the punishment should be.

c Put Sts in small groups of three or four. They should choose a note-taker who will make notes of their decisions. You may want to set a time limit, but extend it if they need more time.

Get feedback. Start with the first question and ask each group what they concluded.

If there's time, do the same with the other ones.

Help with any general vocabulary problems that come up.

EXTRA SUPPORT Remind Sts of the language they can use for saying what they think, by writing the following examples on the board:

I THINK / DON'T THINK IT SHOULD BE ILLEGAL / AGAINST THE LAW BECAUSE...

I THINK PEOPLE WHO...SHOULD BE FINED / SENT TO PRISON / BANNED FROM... / MADE TO...

EXTRAIDEA You may want to give Sts some more crime-related topics to discuss that you think are relevant to them, e.g., *Do you think that...?* trial by jury is a good system parents should be held responsible for the crimes of children under 18, etc.

7 WRITING expressing your opinion

Tell Sts to go to **Writing Expressing your opinion** on *p.120*.

a Focus on the task and read the title of the post out loud to the class. Then ask Sts if they agree or disagree.
Give Sts time to quickly read the post to find out what the writer's opinion of community service is. Tell them not to worry about the blanks.
Elicit the writer's opinion.

The writer thinks that, in general, community service is the wrong punishment for sports stars who commit a crime.

 Tell Sts to read the post again and this time to fill in the blanks with words and phrases from the list.
 Get Sts to compare with a partner, and then check answers

2 In most cases
3 First
4 For instance
5 whereas
6 Second
7 In addition
8 Finally
9 so
10 In conclusion

- c Focus on the task and the two titles. Give Sts a little time, in pairs, to think about which title they want to write about.
- **d** Focus on the instructions and go through points 1–3 with the class.

Now give Sts time to think of the reasons they are going to write about in the main paragraphs.

EXTRA SUPPORT Sts could discuss the reasons they are going to write about with their partner from **c**.

- e Focus on the **Useful language: ways of giving your opinion, Ways of giving examples**, and **Sequencing words** box and go through it with the class.

 Go through the instructions. Then either get Sts to do the writing in class (set a time limit of, e.g., 20 minutes), or get them to write at home for homework.
- **f** Sts should check their article for mistakes before handing it in.

8B Fake news

G reporting verbs

V the media

P word stress

Lesson plan

The topic of this lesson is the media, and in particular the very current issue of fake news. The first half starts with Sts talking about the different media they use to get the news and which sections of news they are interested in. They then listen to two stories from the press and read two more stories that provide a context to review the basic rules of reported speech. Sts then decide which story is in fact fake, i.e., invented. Extracts from the four stories introduce reporting verbs, such as offer, convince, admit, deny, etc., which are followed by gerund or infinitive constructions. After Sts have been to the Grammar Bank and learned more reporting verbs, there is a pronunciation focus on word stress in two-syllable verbs.

In the second half of the lesson, the vocabulary of the media is developed in the Vocabulary Bank and a speaking activity about the media. Sts then read an article about how to spot fake news. Finally, they watch a short documentary about the history of journalism.

More materials

For teachers

Photocopiables

Grammar reporting verbs p.177 Communicative TV political debate p.208 (instructions p.188) Vocabulary The media p.227 (instructions p.216)

Teacher Resource Center

Video The speed of news

For students

Workbook 8B

Online Practice 8B

OPTIONAL LEAD-IN – THE QUOTE

Write the quote at the top of *p.80* on the board and the name of the person who said it, or get Sts to open their books and read it.

Ask Sts what they think the quote means and whether they agree with it.

1 LISTENING & SPEAKING identifying the main events in news stories

a Focus on the title of the lesson, *Fake news*, and ask Sts where they have seen this phrase (on TV news shows and websites). Elicit the meaning (*false reports of events, written and read on websites*).

Now focus on questions 1–4 and get Sts to discuss them in pairs.

Get some feedback. You could do question 4 as a whole-class activity.

b Focus on the task and either do it as a whole-class activity, or put Sts in pairs and then elicit some ideas, but <u>don't</u> tell Sts if they are correct or not.

c **3 8.11** Play the audio once the whole way through for Sts to listen and check their guesses in **b**. Elicit what each story is about (without going into any detail) and find out if any Sts had guessed correctly.

EXTRA SUPPORT Read through the script and decide if you need to pre-teach any new vocabulary before Sts listen.

3 8.11

(script in the Student Book on *p.129*)

And now, news from around the country. In Fayetteville, Georgia, a truck filled with instant ramen noodles worth approximately \$98,000 was stolen from a Chevron gas station near Georgia Interstate Highway 85 North. According to a report filed by the victim with local authorities, the truck disappeared sometime last week. The victim persuaded the gas station's owner to give him permission to park the tractor-trailer there. When the truck driver went back to the gas station to get his truck, it was gone, along with all the instant noodles. Lt. Allen Stevens, who works for the Fayette County Sheriff's Office was reported as saying that this is the first "ramen noodle theft that has ever occurred here in Fayette County." What does \$98,000 worth of instant ramen noodles translate into? Well, on average, one package costs about 29 cents. That means that there were more than 300,000 packages of instant ramen in the stolen track. While most nutritionists probably would not recommend eating instant ramen more than once or twice a month, there is enough for one person to eat three times a day for the next 300 years! Story 2

And now for our last story today – a zoo in Egypt has denied painting a donkey with black stripes in order to make it look like a zebra. Egyptian student Mahmoud Sarhan, 18, was visiting the zoo in Cairo when he noticed the animal, which had strange-looking black stripes. Mr. Sarhan was suspicious and took a photo of the animal, which appeared to have strange black marks on its face, and posted it online. He later told the media, "I knew that it was a donkey as soon as I saw it. I'm an artist. I know the different shape of a donkey and a zebra, so it was easy to tell the difference." After the image was shared on social media, it went viral. Egyptian news site Extranews.tv approached a local vet, who agreed to examine the photo. He pointed out that zebras usually have a black nose and mouth, whereas the animal in Mr. Sarhan's photo appears to be pale in this area. The vet added that authentic zebra stripes are usually straighter and clearer than those on the animal in Mr. Sarhan's photo. The local radio station contacted the zoo's director, Mohamed Sultan. However, he refused to admit that the animal was a donkey.

d Now focus on sentence stems 1–8, and give Sts time to think about how they might be completed.

Play the audio again, pausing after the first story for Sts to listen and complete 1–4.

Get Sts to compare with a partner, and then play again if necessary. Repeat the same process for the second story. Check answers.

- 1 a (Chevron) gas station
- 2 the gas station's owner
- 3 ramen noodle theft (in Fayette County)
- 4 29 cents
- 5 an animal with strange stripes
- 6 he's an artist and he knows what the two animals look like
- 7 zebras usually have a black nose and mouth, and this animal didn't
- 8 the animal was a donkey

EXTRA SUPPORT If there's time, you could get Sts to listen again with the script on *p.129*, so they can see exactly what they understood / didn't understand. Translate / Explain any new words or phrases.

- e Now focus on the two news headlines and put Sts in pairs to discuss them and predict what each story is about.
 Elicit some ideas from various pairs, but <u>don't</u> tell them if they are correct or not.
- **f** Put Sts in pairs, **A** and **B**, and tell them to go to **Communication Strange**, **but true**, **A** on *p.109*, **B** on *p.113*.

Sts **A** will read the first story and Sts **B** the second. Go through the instructions, making sure Sts understand they must highlight ten key pieces of information to help them retell the story to their partner.

EXTRA SUPPORT You could put Sts **A** and Sts **B** together to do **a** first. Then get them to check they have gotten the key elements of the story before putting them in their pairs, **A** and **B**.

When Sts are ready, focus on the instructions in **b** and **c**. Get some Sts to tell the stories to the class, making sure they mention the main points.

EXTRA CHALLENGE As feedback to the class, get Sts **A** to retell the story of *Shark baby drama* and Sts **B** to retell *Soccer fan gets World Cup fever*.

Find out if any Sts had made correct guesses in **e**. Finally, help with any new vocabulary, and elicit or model the pronunciation.

Tell Sts to go back to the main lesson 8B.

g Elicit ideas from the class, e.g., with a show of hands, as to which story is invented, getting them to say why they don't think it is true.

Then tell Sts that the fake story (which was published on a satirical website) is *Soccer fan gets World Cup fever*, and find out how many Sts guessed correctly.

2 GRAMMAR reporting verbs

a Focus on the task and give Sts time to match sentences
1–6 to the direct speech in A–F.
Check answers.

1 E 2 B 3 F 4 A 5 D 6 C

b Tell Sts to go to **Grammar Bank 8B** on *p.147*.

Grammar notes

Sts should be familiar with usual reported speech with say / tell / ask, e.g.,

Direct speech: "I'm sorry."

Reported (or indirect) speech: He said he was sorry.

In this lesson, Sts are introduced to a number of specific reporting verbs that are followed by either the infinitive or gerund. Some of these verbs and the structure following them have already been studied in **6A**.

Highlight that using these reporting verbs is an alternative and more exact way of reporting what someone says, e.g.,

Direct speech: "I'm sorry I stole your recipe."

Reported speech: He said he was sorry he had stolen the recipe. **Reporting verb:** He apologized for stealing the recipe.

Emphasize the use of the negative infinitive (not to go) and the negative gerund (not going) after these reporting verbs. Some of these verbs can also be used with that + clause, e.g., He admitted that he had stolen the recipe.

Focus on the example sentences and play audio **3 8.12** for Sts to listen and repeat. Encourage them to copy the rhythm. Then go through the rules with the class.

Now focus on the **Verbs that use a** *that* **clause** box and go through it with the class.

Focus on the exercises and get Sts to do them individually or in pairs. If they do them individually, get them to compare with a partner. Check answers, getting Sts to read the full sentences.

1

- 1 Jamie insisted on **paying** for the meal.
- 2 Lauren has agreed to work late next week.
- 3 I warned Suki **not to walk** through the park at night.
- 4 The man admitted **stealing** the woman's bag.
- 5 The doctor advised Luisa to give up drinking coffee.
- 6 The boss persuaded Ji-su **not to leave** the company.
- 7 Freya accused me of **trying / having tried** to steal her phone.
- **8** I apologized to Sofia for **not remembering** her birthday.
- 9 Were you able to convince your parents to come tonight instead of tomorrow?
- **10** My neighbor denies **damaging** my car, but I'm sure it was him.

b

- 1 Ryan suggested going for a walk.
- 2 The teacher accused Ken of copying Anna's exam.
- **3** Sam's neighbor **threatened to call** the police if he had another party.
- 4 The children **refused to go** to bed.
- 5 Ramon **invited me to have** dinner with him.
- 6 Molly reminded Jack to call the electrician.
- 7 Ricky promised to never do / never to do it again.
- 8 Sarah recommended trying Giacobazzi's.

Tell Sts to go back to the main lesson 8B.

EXTRA SUPPORT If you think Sts need more practice, you may want to give them the **Grammar** photocopiable activity at this point.

3 PRONUNCIATION word stress

Pronunciation notes

Sts have, by now, built up an instinct for how words in English are pronounced and will know that many English two-syllable nouns are stressed on the first syllable. However, many two-syllable verbs are stressed on the second syllable (e.g., depend). In fact, almost all the reporting verbs that Sts learn in this lesson are stressed on the second syllable.

Highlight the difference between the /s/ sound in convince, persuade, promise, and suggest, and the /z/ sound in accuse, advise, and refuse.

You may also want to point out that when a two-syllable verb has the stress on the second syllable and ends in consonant–vowel–consonant, the final consonant is doubled in the gerund and simple past, e.g., admit–admitting–admitted, regret–regretting–regretted. If the stress is on the first syllable, it is not doubled, e.g., threaten–threatening–threatened.

- **a** Focus on the task and give Sts time, individually or in pairs, to underline the stressed syllable in each verb and to circle the four exceptions.
- **b 3.13** Play the audio for Sts to listen and check. Check answers.

Sts should have circled offer, order, promise, and threaten.

3 8.13

a<u>ccuse</u>, ad<u>mit</u>, ad<u>vise</u>, a<u>gree</u>, con<u>vince</u>, de<u>ny</u>, in<u>sist</u>, in<u>vite</u>, <u>o</u>ffer, <u>or</u>der, per<u>suade</u>, <u>pro</u>mise, re<u>fuse</u>, re<u>gret</u>, re<u>mind</u>, suggest, <u>threa</u>ten

Focus on the **Spelling of two-syllable verbs** box and go through it with the class.

- **c** Focus on the task and give Sts time to complete the sentences with the correct reporting verb. Point out that the first one (*offered*) has been done for them.

 Get them to compare with a partner.
- **d 3.14** Play the audio for Sts to listen and check. Check answers.

3 8.14

- 1 He offered to make some coffee.
- 2 He refused to go.
- 3 He agreed to help me.
- 4 He **promised** to call me.
- 5 He reminded me to lock the door.
- 6 He advised me to buy a new car.
- 7 He invited me to have dinner.
- 8 He denied breaking the window.
- 9 He admitted stealing the money.
- 10 He regretted marrying Susan.
- 11 He suggested going to a dance club.
- 12 The police accused him of stealing the laptop.
- **e** Focus on the **Linking** box and go through it with Sts. Now focus on the task and make sure Sts understand what they have to do. Highlight that Sts should use the pronoun *He* each time, except with the verb *accuse* in the last one, when they should begin *The police*...

Demonstrate by modeling and drilling the first sentence (He offered to make some coffee).

EXTRA SUPPORT Before Sts work individually, tell them to cover the right-hand column in **c**. Get them to look at 1, elicit the corresponding reported sentence from the class or individual Sts, and then play the audio for Sts to listen and check.

EXTRAIDEA Put Sts in pairs, **A** and **B**. Sts **A** (book open) read in any order a direct sentence in **c** to their partner. Sts **B** (book closed) respond with the corresponding reported sentence, but this time if their partner is female, they should use *She*. Then they switch roles.

f 1 8.15 Focus on the instructions and example.

Play the audio, pausing where indicated in the script for Sts to listen and form the corresponding reported speech sentence using the verb they hear.

3 8.15

- 1 I didn't steal the wallet! deny (pause) He denied stealing the wallet.
- 2 I wish I hadn't bought a second hand car. regret (*pause*) She regretted buying a second hand car.
- 3 Of course I'll come with you. agree (pause) He agreed to come with me.

- 4 Why don't we go out for dinner? suggest (*pause*) She suggested going out for dinner.
- 5 I'll open the window. offer (*pause*) He offered to open the window.
- 6 You should ask the teacher. advise (pause)
 She advised me to ask the teacher.

Then repeat the activity, eliciting responses from individual Sts.

4 VOCABULARY & SPEAKING the media

- **a** Do this as a whole-class activity, or put Sts in pairs and then check answers.
- 1 sports 2 politics 3 celebrity gossip 4 business

EXTRA SUPPORT If Sts can't remember the different categories of news, tell them to look back at **1a** on *p.80*.

b Put Sts in pairs and get them to try to guess the meaning of the **bold** verbs in **a**. Then they should match each verb to a word or phrase in the list.

Check answers.

1 leaves 2 is predicted 3 is going to marry 4 separate

Help with any vocabulary problems that come up.

EXTRA CHALLENGE Look at the headlines again and ask Sts to think how they would say them in spoken English. Ask Sts What kind of words get left out in headlines? (Elicit that articles and auxiliary verbs are often left out, e.g., A man was run over by a bus becomes Man run over by bus.) What form or tense is used for a) the future b) the passive (all tenses)? (The future is expressed by an infinitive, e.g., Becks to go, and passives by a past participle, e.g., Man stabbed on subway.)

c Tell Sts to go to **Vocabulary Bank The media** on *p.161*.

Vocabulary notes

The language of headlines

Highlight that many of the "headline" verbs are not commonly used in conversation, especially *wed*, *vow*, *quiz*, and *axe*.

Journalists and people in the media

Highlight the difference between a *critic* (the person) and a *review* (the article a critic writes), as these may be false friends in your Sts'L1.

Focus on **1 The language of headlines** and go through the information box with the class.

Get Sts to do **a** individually or in pairs.

3.16 Now do **b**. Play the audio for Sts to listen and check.

Check answers.

3 8.16

The media

1 The language of headlines

- D President backs senator in latest scandal
- 2 A Thousands of jobs axed by US companies
- 3 F Stock market hit by oil fears
- 4 C Astronaut bids to be first man on Mars
- 5 E Politicians clash over new car tax proposal
- 6 H Tennis star vows to avenge defeat
- 7 B Police quiz witness in murder trial
- 8 **G** Famous actress in restaurant bill spat

Give further practice of any words your Sts find difficult to pronounce.

Now do **Activation** and get Sts to cover definitions A–H, read the headlines, and try to remember what the highlighted verbs mean.

Focus on 2 Journalists and people in the media and get Sts to do a individually or in pairs.

10 8.17 Now do **b**. Play the audio for Sts to listen and check. Check answers.

3 8.17

2 Journalists and people in the media

- 1 critic
- 6 freelance journalist
- sports commentator
- 7 newscaster 8 paparazzi
- 3 reporter
- 9 advice columnist
- 4 editor 5 host

Now either use the audio to drill the pronunciation of the words, or model and drill them yourself. Give further practice of any words your Sts find difficult to pronounce.

Do **Activation** as a whole-class activity.

EXTRA SUPPORT Get Sts to cover the words in the left-hand column, look at the definitions, and try to remember the words.

Focus on 3 Adjectives to describe the media and get Sts to do a individually or in pairs.

10 8.18 Now do **b**. Play the audio for Sts to listen and check.

Check answers.

3 8.18

3 Adjectives to describe the media

- 1 D The reporting in the paper was very sensational.
- 2 E The news on Channel 12 is really biased.
- 3 B I think The New York Times is the most objective of the Sunday papers.
- 4 A The movie review was very accurate.
- 5 C I think the report was censored.

Then get Sts to look at the adjectives and try to guess their exact meaning. In a monolingual class, and if you know the L1, elicit the meaning in your Sts' language or get them to check with a dictionary. Give further practice of any words your Sts find difficult to pronounce.

Do **Activation** as a whole-class activity.

EXTRA SUPPORT Get Sts to cover sentences 1–5, look at sentences A–E, and try to remember the **bold** adjectives.

Tell Sts to go back to the main lesson 8B.

EXTRA SUPPORT If you think Sts need more practice, you may want to give them the **Vocabulary** photocopiable activity at this point.

d The new vocabulary is recycled in this speaking activity. Focus on the five questions and the sentence stems. Give Sts time to read them and think about how they are going to answer.

EXTRA IDEA Before Sts do the speaking activity in groups, you could elicit / remind Sts of some useful language for saying what you think and agreeing / disagreeing. Write the phrases on the board for Sts to use as a reference:

IN MY OPINION / VIEW...,

IF YOU ASK ME..

PERSONALLY, ITHINK...

I COMPLETELY AGREE / I DON'T AGREE AT ALL. ITHINK / DON'T THINK YOU'RE RIGHT.

e Put Sts in small groups of three or four. Tell Sts to take turns asking one of the questions in **d** and then saying what they think, giving their reasons. Then the other Sts in the group should agree or disagree.

Set a time limit for the groups to discuss each question. Monitor and help if necessary.

Get some feedback, finding out what the majority opinion was on each topic. Help with any general vocabulary problems that come up.

- **5 READING** using headings to understand the main point of a paragraph
- **a** Focus on the task and find out if Sts know what the *Tour* de France is (It is an annual multiple-stage bike race for men, held mainly in France).

Give Sts time to read the news report and answer the question.

Check the answer.

EXTRA SUPPORT Before Sts read the article the first time, check whether you need to pre-teach any vocabulary.

Because he isn't experiencing the real France.

Help with any vocabulary problems that come up.

b Focus on the guestions and then get Sts to read the article again. Elicit any aspects of the article that made Sts think it was fake, and ask them at what point they realized this.

EXTRA IDEA You could find some more stories on The Onion website and give Sts just the headlines or the beginning of the article, and ask them to guess the story; then look at the stories on The Onion.

c Focus on the title of the article and check Sts can remember the meaning of the verb to spot.

Give Sts time to read the article and complete the eight headings with the words in the list.

Check answers. Elicit or model pronunciation if necessary.

EXTRA SUPPORT Before Sts read the article the first time, check whether you need to pre-teach any vocabulary, but not the adjectives in e.

1 sense 2 name 3 addresses 4 date 5 spellings 6 fake 7 images 8 trust

d Give Sts time to read the article again and answer the questions about each section.

Get Sts to compare with a partner, and then check answers.

Introduction For political or personal gain

- 1 Because they don't exist.
- 2 There is no such newspaper.
- 3 It isn't the correct URL for ABC news, just deliberately similar.
- 4 They were actually of another attack in Russia five years earlier.
- 5 Because authentic news sites use editors to check the text is accurate.
- 6 Because the last name is spelled wrong.
- 7 Because these types of images are often used in order to make a fake story more likely to go viral.
- 8 Check that the information is on other, reputable news sites.
- **e** Focus on the task and get Sts to do it in pairs. Check answers, making sure Sts know what the adjectives mean. Elicit or model pronunciation.
- 1 exaggerated, misleading, improbable, doctored
- 2 legitimate, reliable, trustworthy

Help with any other new vocabulary. Elicit or model the pronunciation of any difficult words.

f Do this as a whole-class activity, or put Sts in pairs and then get some feedback.

6 VIDEO LISTENING

a Tell Sts they are going to watch a documentary about the history of journalism. Focus on the instructions and then give Sts time to read the different ways of delivering news. Play the video once the whole way through for Sts to listen and number the ways of delivering the news in the order they are mentioned. Check answers.
Please note that the focus of the Video Listening, the Newseum, has closed its original location in Washington, D.C. and is seeking a new permanent home while also

EXTRA SUPPORT Read through the script and decide if you need to pre-teach any new vocabulary before Sts watch the video.

- 1 live Twitter feeds 2 Facebook 3 the Boston News-Letter
- 4 the telegraph line 5 radio and television 6 cable TV

conducting traveling exhibits around the world.

The speed of news

Hi, my name's Matt Wilder. I'm a freelance journalist based in Washington, D.C. At the moment, I'm trying to find a good story. I have a six o'clock deadline...but nothing's going on. I know, I'll see what topics are trending on Twitter.

Today we live in the era of new media. People can access the news at any time, from any place on all kinds of digital devices.

The internet and social media sites such as Twitter and Facebook allow these news consumers to become news producers.

If you want to be a journalist, all you have to do is post an article online, and it can be read instantly by anyone anywhere in the world.

Journalism has changed a lot during the first days of the newspaper, and most of these changes have been driven by technology. There's no better place to discover this than Washington, D.C. – home of the Newseum.

There are over thirty thousand newspapers here, covering over five hundred years of news. This is the *Boston News-Letter*, thought to be the first continuously published newspaper in North America. This edition, from 1718, reports on the sensational killing of Edward Teach – better known as Blackbeard – believed to be one of the most dangerous pirates at the time.

Reporting in the early days of journalism must have been very difficult. Journalists would ride their horses to the nearest town

that had a printing press. Their reports were then published in a newspaper, which was often just a single sheet of paper, and distributed on horseback.

The roads were bad, so it was very difficult to send news over long distances. By the time most people read these newspapers, the news was often very out-of-date.

This all changed when the first telegraph line was built in 1844. Suddenly, journalists could send stories quickly. The telegraph is said to have revolutionized news reporting. This new style of journalism came just in time for the American Civil War.

For the first time, news could be sent at the same time as battles were being fought. War correspondents, and the stories they sent, became very popular. But there were still problems. These war reports were very biased because journalists represented their own side in the war. There was no objectivity, and reports were usually censored by the army or the government. So, stories were often inaccurate and sometimes completely wrong!

It wasn't until the invention of radio and television that news could be broadcast live. This completely transformed news and created the age of the mass media, where news could be communicated to a huge audience.

Throughout the twentieth century, demand for news stories increased and news technology continued to advance. By the end of the century, there were hundreds of cable TV channels, lots of twenty-four-hour news channels, and the internet had been invented. Suddenly we were in the information age.

This is the HP New Media Gallery. It shows the news as it is today. Visitors to this exhibit are placed right at the centre of the digital news revolution.

They are instantly connected to the day's news by live Twitter feeds showing the day's trending news stories. They can also check out major news stories which were first reported on social media. These pictures of a plane landing on New York's Hudson River were taken on a smartphone and uploaded to Twitter seconds after the incident had occurred.

Speaking of smartphones...

Ah, fantastic! A tweet from The White House. Oh! There's a big announcement in twenty-five minutes. I'd better go! Bye!

b Tell Sts they are going to watch the documentary again, and give them time to read questions 1–7.

Play the video again, pausing occasionally to give Sts time to answer the questions.

Get Sts to compare with a partner, and then play the video again if necessary. Check answers.

EXTRA SUPPORT You could get Sts to compare their answers between the first and second playing of the documentary.

- 1 In Washington, DC; 30,000
- 2 He was believed to be one of the most dangerous pirates at the time; 1718
- 3 On horseback; the roads were bad, so it was very difficult to send news over long distances.
- 4 By telegraph line
- 5 They were very biased because journalists represented their own side in the war and reports were usually censored by the army or the government.
- 6 The inventions of radio and television
- 7 The plane landing on New York's Hudson River

EXTRA SUPPORT You could get Sts to watch the video again with subtitles, so they can see what they understood / didn't understand. Translate / Explain any new words or phrases.

c Do this as a whole-class activity. If you don't come from the same country as your Sts, tell them about any newspapers or magazines that have existed there for a long time. You could also tell them about their reputation nowadays and whether or not you read them.

Review and Check

For instructions on how to use these pages, see p.41.

More materials

For teachers

Teacher Resource Center

Video Can you understand these people? 7&8 Quick Test 8

File 8 Test

For students

Online Practice Check your progress

GRAMMAR

- 1 must have left 2 should have told 3 might have gotten
- 4 can't / couldn't have been 5 as if 6 tastes like
- 7 smells awful 8 was being repaired 9 never be found 10 to be 11 is said 12 the shower fixed 13 to talk
- 14 killing her husband 15 apologized for being

VOCABULARY

- 1 remind 2 matter 3 stole 4 raise 5 argue 6 refuses b
- 1 calf (the others relate to hands)
- 2 hip (the others are organs)
- 3 wink (the others are things you do with your hand)
- 4 vandal (the others are all kinds of thieves)
- 5 smuggler (the others are crimes)
- 6 evidence (the others are people)
- 1 chew 2 scratch 3 stare 4 frown 5 hack 6 blackmail
- 7 bribe 8 quit
- 1 critic 2 biased 3 censored 4 newscaster 5 accurate

PRONUNCIATION

1 elbow /ou/ 2 honest (the h is silent) 3 journalist /ər/ 4 shoulder/ou/ 5 jury/ur/ b 1 realize 2 blackmail 3 vandalism 4 commentator 5 objective

CAN YOU understand this text?

1 B 2 F 3 D 4 E 5 A 6 C

A web sleuth is a citizen-detective who investigates crimes by going online.

CAN YOU understand these people?

1 a 2 c 3 b 4 a

3 8.19

I = interviewer, M = Melanie

- Is there anyone you often have arguments with?
- I suppose I often have arguments with my sister, and that is mostly about, you know, who's going to clean the dishes, whose turn is it to bring out the trash, who's going to get the toilet paper next, things like that.
- Who usually wins the argument? Why?
- Depends on who's more awake at the time, they usually win the arguments.

I = interviewer, E = Erica

- Have you ever acted in a play or a movie?
- I have acted in both plays and films actually. I, that's my profession, I'm an actor.
- What was your most recent play?
- Hmm, OK, so my most recent play was called A Woman's Worth, where I played Jayda who is a wedding planner, whose fiancé just refuses to make the commitment and actually get married to her.
- Did you enjoy the experience?
- I did enjoy the experience. I got a chance to perform in front of my friends and my family and my boyfriend, so that was really cool.

3

I = interviewer, V = Victoria

- Have you ever witnessed a crime?
- Um, I have witnessed a crime when I was in Barcelona about ten years ago. We were sitting out at a table, um eating, and I had my video camera on the table...um...and a woman came up and distracted us and grabbed my camera and ran away with it. Um and the waiter actually chased her and grabbed the camera back, so it was...it was a crime that was stopped, but it was a crime.

I = interviewer, D = Diarmuid

- Where do you get your news from?
- Uh, I read most of my news online or on my phone. Um, and I do use newspaper apps, um, but I'm ashamed to say that a lot of my news does also come through social media.
- What kind of news are you most interested in?
- Uh, I'm interested in politics, uh, sports, um, and really most news. I studied journalism, so I have an interest in it.
- Do you mostly believe what you hear or read in the news?
- Uh, no, I don't believe anything I read in the news. And I, I think, um, you have to filter everything you read through the organization that it comes from, because every, uh, media outlet has some kind of bias.

9A

Good business?

G clauses of contrast and purpose

V advertising, business

P changing stress on nouns and verbs

Lesson plan

The topic and lexical area of this lesson is business and advertising. In the first half, the focus is on honesty (or dishonesty) in advertising. Sts look at words and phrases related to advertising and then discuss famous misleading advertisements. This is followed by a speaking activity in which Sts discuss various aspects of advertising in general, and cover language such as viral ads, logos, and pop-ups. Sts then listen to a radio show about how companies try to trick us through the use of misleading advertisements. This leads to the grammar, which is on clauses of contrast after expressions like Even though..., In spite of..., etc., and clauses of purpose after expressions like so that..., in order to..., etc. The advertising and business topic is continued in the second half of the lesson, where Sts read a chapter from a book about the razor-and-blades business model, which was developed after King Camp Gillette invented the disposable razor blade. In Vocabulary, Sts look at words and phrases related to business, after which there is a pronunciation focus on how stress changes in words that can be used both as nouns and verbs, like export, increase, etc. Sts end by talking about aspects of business in their country / region.

More materials

For teachers

Photocopiables

Grammar clauses of contrast and purpose p.178 Communicative Tell me about... p.209 (instructions p.188)

Vocabulary Business *p.228* (instructions *p.216*)

For students

Workbook 9A

Online Practice 9A

OPTIONAL LEAD-IN – THE QUOTE

Write the quote at the top of *p.86* on the board and the name of the person who said it, or get Sts to open their books and read it.

You could tell Sts that Mark Twain (1835–1910) is best known for writing the classic American novels *The Adventures of Tom Sawyer* and *Adventures of Huckleberry Finn*. He was also a riverboat pilot, journalist, lecturer, entrepreneur, and inventor.

Ask Sts what they think the quote means and if they agree with it

1 VOCABULARY & SPEAKING

- **a** Focus on the ad and ask Sts if they have ever tried the drink or know what kind of drink it is (a non-alcoholic, high-caffeine energy drink).
 - Then do the questions as a whole-class activity.
- **b** Now tell Sts to read the article, check their answers to **a**, and to answer why Benjamin Careathers did what he did. Check answers. You could ask Sts if they think this is an example of deliberately misleading advertising, or whether the company just miscalculated. Ask them also if they think the reaction would have been the same in their culture.

EXTRA SUPPORT Before Sts read the article the first time, check whether you need to pre-teach any vocabulary, but not the highlighted words and phrases.

Because Red Bull doesn't actually give you real wings. Possibly for the money, or the publicity, or he was really naive.

- c Focus on the highlighted words and phrases, and give Sts time, in pairs, to try and figure out what they mean. Remind them to read the whole sentence or paragraph. Then point out that the first one (advertisements) has been done for them and get Sts to match the highlighted words and phrases to definitions 2–9. Check answers and elicit or model pronunciation. You could highlight the difference between consumer (a marketing / business term), customer (a more general word for someone who buys something from a store or a business), and client (someone who uses the services or advice of a professional person or organization).
- 2 claims 3 brands 4 was sued 5 misleading
- 6 consumers 7 advertising campaigns 8 publicity
- 9 slogan

Help with any other new vocabulary. Elicit or model the pronunciation of any difficult words.

- d Put Sts in small groups of three, A, B, and C. Get them to look at the three ads and discuss the question.
 Elicit some ideas for each brand, but don't tell Sts if they are correct
- e In their groups, tell Sts to go to **Communication**Misleading ads, A on p.110, B on p.112, and C on p.114.
 Sts A read about the Volkswagen ad, Sts B read about Dannon, and Sts C about Olay. Go through the instructions, making sure Sts understand they must find the key information for 1–3 in their ad, to help them tell their partners about the ad.

EXTRA SUPPORT You could put Sts **A**, Sts **B**, and Sts **C** together to do **a** first. Then get them to check they have the key elements before putting them in their small groups.

When Sts are ready, focus on the instructions in **b** and give Sts time to tell each other about their ads.

You could do **c** as a whole-class activity.

Finally, help with any new vocabulary, and elicit or model the pronunciation.

Tell Sts to go back to the main lesson **9A**.

f Focus on questions 1–6 and quickly go through them to make sure Sts understand them. If they ask you what a viral ad is (in number 2), you can give the example of a video clip advertising a product that is produced by a company, but is then spread like a virus from person to person via the internet and other social networks. Elicit or model the pronunciation of viral /'vairəl/.

Put Sts in small groups of three and give them time to discuss the questions.

Monitor and help if necessary.

Help with any general vocabulary problems that come up. Get some feedback from various groups. You could find out if Sts disagreed while discussing any questions, and then open the discussion to the class.

2 LISTENING understanding explanations

a **10 9.1** Focus on the task and give Sts time to read messages 1-6.

Play the audio once the whole way through for Sts to listen and fill in the blanks. You could pause the audio after each marketing technique has been discussed, to give Sts time to write.

Get Sts to compare with a partner, and then check

EXTRA SUPPORT Read through the script and decide if you need to pre-teach any new vocabulary before Sts listen.

- 1 free Bluetooth speaker 2 only a few 3 Everybody's using
- 4 You too 5 independent study 6 Trust me

3 9.1

(script in the Student Book on p.129)

The first point to bear in mind is that nothing, nothing, is ever free. How often have you seen ads saying things like "Get a free Bluetooth speaker when you subscribe to our magazine for six months"? There's something about the word "free" that immediately attracts us - I want it! It makes us feel clever, as if we are going to get something for nothing. But, of course, that Bluetooth speaker (which, incidentally, will probably break the second time you use it) wasn't free at all. In spite of what the ad said, its price was really included in the magazine subscription. So don't trust any ad that offers something for free.

A second trick that advertisers use is when they tell us "There are only a few left! Buy now while supplies last!" What happens to us when we read or hear these words? Even though we don't really need the products, and maybe don't even like them, we immediately want to be among the lucky few who have them. But - let's be clear about this - companies just don't run out of products. Do you really think the manufacturers couldn't produce a few more, if they thought they could sell them? Of course they could.

When it comes to new products, we, the consumers, are like sheep and we follow each other. So, another way advertisers have of getting us to use something is to tell us "Everybody's using it." And of course, we think everybody can't be wrong, so the product must be fantastic. So as to make us believe it, they use expressions like "It's a must-have" or "It's the in thing," and they combine this with a photograph of a large group of people, so that we can't fail to get

the message. But don't be fooled. Even if everybody is using it (and they may not be), everybody can be wrong.

Another favorite message is "You too can look like this," accompanied by a photo of a fabulous-looking man or woman. But the problem is: you can't look like this because actually the woman or man in the photo is a model and also because he or she doesn't really look like that, either. The photo has been airbrushed in order to make the model look even slimmer, with perfect skin, and even more attractive than they are in real life.

Ads also often mention a particular organization that recommends their product, for example, things like "Our dog treats are recommended by the International Association of Dog Nutritionists" - well, that's probably an organization that the company set up themselves. Or "A recent independent study found that our toothpaste cleans your teeth better than any other brand." What study was it? Who commissioned the study? It was probably produced for the company itself, and paid for by them, too. Finally, what annoys me the most is, "Trust me, I'm a doctor" or "Trust me, I'm a celebrity." The idea is that if a celebrity is using the product, it must be fantastic, or if a doctor recommends it, it must really work. But be careful. Although the actress is holding the product in the photo, do you really think she colors her hair with it at home? And the doctor in the ad, is he really a doctor or just an actor wearing a white coat?

b Focus on the task and the two questions.

In pairs, Sts see if they can remember any of the

Now play the audio again, pausing after each marketing technique is mentioned to give Sts time to take notes. Get Sts to compare with their partner, and then play again if necessary.

Check answers.

- 1 The word free makes us want it. Its price is really included in the magazine subscription.
- 2 We want to be among the lucky few who have the products. It's not really true that there are only a few remaining; companies can always produce more.
- 3 We think everybody can't be wrong. Not everybody is using it, and even if they are, everybody can
- 4 We want to look fabulous. We can't look like the person in the photo, because he / she is a model and the photo has been airbrushed.
- 5 It sounds like an official recommendation. The company probably paid for the study.
- 6 It must be fantastic / really work if a doctor or celebrity recommends it.

It's probably not true. The "doctor" may be an actor.

EXTRA SUPPORT If there's time, you could get Sts to listen again with the script on p.129, so they can see exactly what they understood / didn't understand. Translate / Explain any new words or phrases.

EXTRA CHALLENGE You could get Sts to listen again with the script, and notice how the speaker gives extra stress to certain words in order to make her point, e.g., The first point to bear in mind is that nothing, nothing, is ever free.

c Focus on the task and check Sts understand *keep falling* for (= continue to be tricked into believing something that isn't true).

Do the questions as a whole-class activity, or put Sts in pairs and then get some feedback.

3 GRAMMAR clauses of contrast and purpose

a Focus on the task and on phrases A–G, which Sts have to match to the extracts. Although this grammar is being focused on for the first time, Sts should have seen most of the highlighted expressions before, and the context will help them to fill in the blanks even if they are unsure of the exact meaning of some of the highlighted phrases. Get Sts to compare their answers with a partner.

EXTRA SUPPORT You could do the first one with the class as an example (1*F*).

b ① 9.2 Play the audio for Sts to listen and check. Check answers. Sts might find it helpful if you write the completed phrases on the board, in order to be able to focus easily on the examples of contrast and purpose. Alternatively, you could refer them to the complete sentences in the script.

1 F 2 E 3 D 4 C 5 G 6 A 7 B

① 9.2

- 1 In spite of what the ad said, its price was really included in the magazine subscription.
- 2 Even though we don't really need the products, and maybe don't even like them, we immediately want to be among the lucky few who have them.
- 3 So as to make us believe it, they use expressions like "It's a musthave"...
- 4 ...and they combine this with a photograph of a large group of people, so that we can't fail to get the message.
- 5 The photo has been airbrushed in order to make the model look even slimmer, with perfect skin, and even more attractive than they are in real life.
- 6 It was probably produced for the company itself, and paid for by them, too.
- 7 Although the actress is holding the product in the photo, do you really think she colors her hair with it at home?

Now focus Sts' attention on the seven highlighted phrases and ask them, in pairs, to decide which express a purpose (= the aim or function of something).

Check answers, and elicit that all the others express a contrast.

3 So as to 4 so that 5 in order to 6 for

c Tell Sts to go to **Grammar Bank 9A** on p.148.

Grammar notes

Clauses of contrast

- **Rule 1:** Sts should be familiar with the meaning and use of *although*. Here they are introduced to *even though* and *though*, and the differences between the three in terms of level of formality and sentence position.
- **Rule 2:** Sts will have seen *in spite of* or *despite*, e.g., in reading texts, but in this lesson, they learn how to use them.

Clauses of purpose

Sts have previously learned to use *to* + base form to express purpose. Here they learn other ways of expressing the same idea.

• Rule 1: In order to and so as to are more formal than to.

Make sure Sts don't use for + infinitive here. NOT I went to the bank for to talk to my bank manager.

- Rule 2: Stress that for + gerund is used to describe the purpose of a thing (often in answer to the question What's it for?). For can also be used to express the purpose of an action if that purpose is expressed with a noun, e.g., We went to Venezuela for a vacation, but not when it is expressed with a verb phrase, e.g., NOT I come to this school for learning English.
- **Rule 3:** Point out that when there is a new subject in a clause of purpose, we <u>must</u> use *so that* (and not *to, in order to,* or *so as to*), e.g., *We bought a big car so that the children would have more space*. NOT ... in order to the children have more space.
- Rule 4: The main point to stress here is that the most common way of expressing purpose in spoken English (to + base form) can't be used to express negative purpose; you have to use so as not to... or in order not to...

Focus on the example sentences for **clauses of contrast** and play audio **39.3** for Sts to listen and repeat. Encourage them to copy the rhythm. Then go through the rules with the class.

Repeat for clauses of purpose **39.4**.

Focus on the exercises and get Sts to do them individually or in pairs.

If they do them individually, get them to compare with a partner. Check answers, getting Sts to read the full sentences.

1 despite 2 even 3 to 4 as 5 order 6 spite 7 that 8 although / though 9 for 10 though b

1 ...we wouldn't / didn't have to arrive late.

- 2 ...she earns a fortune, she drives a very old car.
- 3 ...the sad ending. / the ending being sad. / the fact that the ending was sad.
- 4 ...the weather conditions were terrible.
- 5 ...not to offend her.
- 6 ...to allow the president's car through safely.

Tell Sts to go back to the main lesson 9A.

EXTRA SUPPORT If you think Sts need more practice, you may want to give them the **Grammar** photocopiable activity at this point.

d Sentence race: Put Sts in pairs. Focus on the task and make sure Sts know what they have to do. They are competing against other pairs to try to be the first to complete the eight sentence stems in a way that makes sense and is grammatically correct. Set the time limit. Monitor while pairs are writing and point out any incorrect sentences you see, but don't correct them. When the time limit is up, elicit several possible answers for each sentence and write them on the board.

Some possible answers

- 1 ...small children don't see them.
- 2 ...the new product didn't sell very well.
- 3 ...young people still buy them.
- 4 ...experience life in a big city.
- 5 ...not being very good at his job.
- 6 ...it wasn't true.
- 7 ...get a refund.
- 8 ...a meeting.

4 READING dealing with an authentic text

- **a** Do this as a whole-class activity, or put Sts in pairs and then elicit some ideas, but <u>don't</u> tell them if they are correct or not.
- **b** Start by explaining to Sts that when they are reading authentic texts, they can use some simple strategies to find the correct meaning quickly for words and phrases they don't understand.
 - Firstly, they should check they know what part of speech a word is. Sometimes the meaning in the article won't be the most common, e.g., in the article they're going to read, *fleece* is more common as a noun (= the wool of a sheep), but here they need to know its meaning as a verb. Secondly, if they need to look up a phrase, they will need to know the key word because this is where they will find it listed in the dictionary or glossary. In a verb phrase, the key word is usually the verb, not the noun, e.g., in the phrase *suck people in*, the key word is *suck*.

Now focus on the instructions. Make sure Sts know that the chapter is not simplified – it is taken directly from a real economics book, so they should find it motivating to be able to understand it. You could tell them that the book is based on a series of radio shows of the same name (available as podcasts), and is aimed at a general audience, not just people who study or work in economics

Set Sts a time limit to read the first part of the article to find the answer to **a**, using the techniques they've just read about to deal with any unknown words and phrases. Check the answer.

Don't pre-teach any vocabulary before Sts read the chapter because the focus of this activity is to figure out the meaning of unknown words from context or to look them up.

They are all things where the main product, e.g., the machine, is quite cheap, but the things you buy to use with them, e.g., games, coffee pods, printer ink, blades, are very expensive.

c Tell Sts to read **Part 1** of the chapter again and then mark sentences 1–6 *T* (true) or *F* (false). Remind them to underline the information in the article that helped them find the answer.

Get Sts to compare with a partner, and then check answers.

- 1 T (The United Company will make all of life's necessities as cost-effectively as possible.)
- **2** F (The book's author had a vision that has ended up shaping the economy. But...it wasn't this particular vision. No, it was another idea, which he had a year later.)
- 3 T (If you've ever bought replacement cartridges for an inkjet printer, you are likely to have been annoyed...that they cost almost as much as you paid for the printer itself...But how can it possibly cost almost as much to supply a bit of ink in tiny plastic pots? The answer, of course, is that it doesn't.)
- **4** T (It's also known as the razor-and-blades model...suck people in with an attractively priced razor, then repeatedly fleece them for extortionately priced replacement blades.)
- **5** F (...initially, he made both parts expensive.)
- **6** F (Consider the PlayStation 4. Whenever Sony sells one, it loses money...But that's okay, because Sony coins it in whenever a PlayStation 4 owner buys a game.)

Help with any other new vocabulary. Elicit or model the pronunciation of any difficult words.

EXTRA CHALLENGE You may want to focus on the example from the article *Whenever Sony sells one, it loses money.* Elicit / Explain the meaning of *whenever* (= every time or at any time; it doesn't matter when). Explain that we can also use *whatever*, *whichever*, *whoever*, *however*, and *wherever* in the same way.

d Focus on the questions and make sure Sts know the meaning of *disposable* (= made to be thrown away after use).

Point out the **Glossary**, but <u>don't</u> go through it as a class because Sts should now refer to it only if necessary while they read.

Tell Sts to read **Part 2** of the chapter and not to worry about the blanks.

Put Sts in pairs and get them to discuss the questions. Check answers.

- 1 They are patent-protecting them or changing the technology so that other company's disposable products don't work with
- 2 Because, especially with digital products, it costs a lot to change to another platform, and takes time to learn how to use it. People also stay because of brand loyalty.
- 3 King Camp Gillette might have thought that the razor-and-blades model is not at all like his original business vision of 1894.
- e Tell Sts to read the second part again and this time to fill in each blank with a word or phrase from 1–7.

 Check answers.

1 c 2 a 3 c 4 b 5 a 6 a 7 c

Help with any other new vocabulary. Elicit or model the pronunciation of any difficult words.

f Focus on the questions and elicit answers from the class, making sure they understand the difference between *generic* (= a product that doesn't show the name of the company that made it) and *branded* (= made by a well-known company and having that company's name on it). You could tell the class if you own any products that use the two-part pricing system, and if so, why you bought them. You could also tell Sts if you generally use generic or branded products, and why.

EXTRAIDEA Ask Sts if they think two-part pricing is an acceptable business practice, or whether they think it should be illegal.

5 VOCABULARY business

a Do this as a whole-class activity, or put Sts in pairs and then check the answer. Tell Sts the difference between *manufacture* (= make things in large quantities, usually in a factory, e.g., cars) and *produce* (= make things either in a factory or by growing something, e.g., vegetables).

manufacture

b Tell Sts to go to **Vocabulary Bank Business** on *p.162*.

Vocabulary notes

Verbs and expressions

Highlight: the difference between *merge* (= when two companies join together to make one bigger one) and *take over* (= when one company takes control of another company, especially by buying shares).

Focus on **1 Verbs and expressions** and get Sts to do **a** individually or in pairs.

3) 9.5 Now do **b**. Play the audio for Sts to listen and check.

Check answers.

1 9.5

Business

1 Verbs and expressions, b

- Apple products are easy to market because people are immediately attracted to the stylish designs.
- 2 In 1989, Pepsi-Cola launched a new product called Pepsi A.M., which was aimed at the "breakfast cola drinker." It was an immediate flop.
- 3 The Spanish airline Iberia merged with British Airways in 2011 and became one of the world's biggest airline groups.
- 4 Although GAP stands for Genuine American Product, most of its clothes are **manufactured** in Asia.
- 5 Prosciutto is a kind of Italian ham. Two of the best-known kinds are San Daniele and Parma, which are produced in the Friuli and Emilia regions of Italy, and are exported all over the world.
- 6 When General Mills took over Blue Buffalo (a gourmet pet food maker), the smaller company became part of the larger organization.
- 7 The supermarket chain Tesco **became** the market leader in 1995 and is still the UK's biggest-selling chain.
- 8 The first Zara store was opened in La Coruña in Spain in 1975, where its head office still is today. The company started to expand into new markets in 1988, and it now has branches in 96 countries
- 9 Many banks are now offering loans to people who want to set up a new small business.
- 10 The cost of living in Iceland is so high because so many food products have to be **imported**.
- 11 During a boom period, the economy **grows** quickly and living standards improve.
- 12 During a recession, many companies close down and living standards drop.

Give further practice of any words your Sts find difficult to pronounce.

Put Sts in pairs and get them to try to figure out the meaning of the **bold** words and phrases.

Check answers.

a new product /ə nu 'pradakt/ = a thing that is grown or produced, usually for sale, for the first time

flop /flap/ = something that is not successful

the market leader /ðə markət 'lidər/ = the company that sells the largest quantity of a particular kind of product

chain $/t \int e \ln / = a$ group of stores, hotels, etc. owned by the same person or company

head office /hɛd 'ɔfəs/ = the main office of a company branches /brænt∫əz/ = offices or stores that are part of a larger organization, e.g., a bank

- a small business /ə smol 'bıznes/ = not doing business on a very large scale
- **a boom** /ə bum/ = a sudden increase in trade and economic activity; a period of wealth and success
- a recession /ə rɪ'sɛʃn/ = a difficult time for the economy of a country, when there is less trade and industrial activity than usual and more people are unemployed

Now focus on ${\bf c}$ and give Sts time to put the words into the correct column.

① 9.6 Now do **d**. Play the audio for Sts to listen and check. Check answers. You might want to tell Sts that you can also say do a deal, but make a deal is more frequent.

1 9.6

d

do business, do a job, do market research, do well, do badly make a deal, make a decision, make an investment, make a loss, make money

Give further practice of any words your Sts find difficult to pronounce.

Do **Activation** and get Sts to cover the columns in **c**, look at the words in the list, and remember if they go with *do* or *make*.

Now look at **2 Idioms with** *business*. Focus on the *business* box and go through it with the class.

Get Sts to do **a** individually or in pairs. Make sure they can remember what an *idiom* is.

① 9.7 Now do **b**. Play the audio for Sts to listen and check.

Check answers.

1 9.7

2 Idioms with business

- 1 F I think we've been through everything on today's agenda. Now, is there any other business?
- 2 D Now that so many people book their vacations and travel online, many travel agencies have gone out of business.
- 3 C Let's get down to business right away we'll take a break in an hour or so.
- 4 E She looks very determined like a woman who means business.
- **5 B A** What are you doing?
 - **B** I'm sorry, but it's none of your business.
- **6** H **A** Is he your new boyfriend?
 - B Mind your own business!
- 7 A He arranged to meet his ex-business partner because they had some unfinished business.
- 8 G Why are you taking your tennis racket on a work trip? It's never a good idea to mix business with pleasure.

Give further practice of any words your Sts find difficult to pronounce.

Do **Activation** and get Sts to cover 1–8, look at A–H, and see if they can remember the idioms.

EXTRA SUPPORT Put Sts in pairs, **A** and **B**. Sts **A** (book open) say the highlighted phrases in random order to Sts B. Sts B (book open), looking only at definitions A-H, read the letter and definition. Then they switch roles.

Tell Sts to go back to the main lesson **9A**.

EXTRA SUPPORT If you think Sts need more practice, you may want to give them the **Vocabulary** photocopiable activity at this point.

EXTRA CHALLENGE Put Sts in pairs and get them to explain, in their own words, the difference between the following pairs of phrases:

- 1 export a product and import a product
- 2 launch a product and market a product
- 3 take over a company and merge two companies
- **4** *a boom* and *a recession*
- **5** do business with someone and make a deal with someone
- **6** *a consumer* and *a client*
- 7 a manager and an owner

6 PRONUNCIATION & SPEAKING changing stress on nouns and verbs

Pronunciation notes

Some words change their stress depending on whether they are verbs or nouns. The nouns are usually stressed on the first syllable, e.g., an export, a record, and the verbs on the second syllable, e.g., to export, to record. This section covers: increase, decrease, import, progress, permit, produce, refund, and reject.

Other words that behave in the same way include: conduct, conflict, contract, impact, insult, object, permit, present, project, rebel, repeat, subject, suspect.

a **10 9.8** Play the audio for Sts to listen and underline the stress in the **bold** words. You could pause the audio after each sentence and elicit the correct stress as you go, or check answers after you have played the audio. Check answers.

1 export 2 export 3 increased 4 increase 5 progressing 6 progress 7 produced 8 produce

① 9.8

- 1 We export to customers all over the world.
- 2 Our main export is cheese.
- 3 Sales have increased by 10 percent this month.
- 4 There has been a large increase in profits this year.
- 5 The new building is progressing well.
- 6 We're making good progress with the report.
- Most toys these days are produced in China.
- 8 The demand for organic produce has grown enormously.

EXTRA CHALLENGE Get Sts to underline the stress on the words in **bold** before playing the audio.

Now ask Sts which syllable is stressed when the word is a verb, and then when it is a noun.

- a) verb the second syllable is stressed
- b) noun the first syllable is stressed

EXTRA IDEA Get Sts to practice saying the sentences. They could do this individually or in pairs. You could get them to listen and repeat after the audio.

b Focus on the task and get Sts to practice saying the six words both ways, first as a verb, then as a noun, e.g., verb decrease, noun: decrease.

EXTRA SUPPORT Write the rule from **a** on the board for reference. Then say each word, first as a verb and then as a noun, getting Sts to listen and repeat after you.

Get Sts to practice in pairs.

Finally, get individual Sts to say the words.

EXTRA CHALLENGE Put Sts in pairs, **A** and **B**. Sts **A** say one of the words and Sts **B** have to say whether it is the verb or the noun. Sts then switch roles.

c Focus on the task. Then put Sts in pairs or small groups and get them to discuss each statement, giving as much information as possible.

Monitor and help Sts with any vocabulary they need. Get some feedback for each statement.

EXTRA IDEA You could give Sts more statements to discuss, e.g.:

- There has been a big increase in the price of food during the
- Big companies rarely refund customers quickly for faulty goods or poor service.
- In my state, you have to get a learner's permit before you can get a driver's license.

9 B Super cities

G uncountable and plural nouns

V word building: prefixes and suffixes

P word stress with prefixes and suffixes

Lesson plan

The context of this lesson is cities. In the first half of the lesson, Sts read about author and philosopher Alain de Botton's vision on how to make a modern city attractive to live in. Sts then listen to five people who talk about the most beautiful city they have ever been to. Sts talk about which of the places mentioned they would like to visit, and their favorite and least favorite cities. This is followed by the grammar focus, where Sts extend their knowledge of uncountable nouns (e.g., luggage, furniture, etc.) and plural nouns (e.g., news, politics). They finish the first half with a speaking game to practice the grammar.

In the second half, Sts read an article about a city in South Korea, which was designed as a showpiece of modern urban design. This is followed by a speaking activity on modern cities and the changes population growth might have on a city. There is then a vocabulary focus on word building with prefixes and suffixes, followed by a pronunciation focus on word stress. Sts then practice the vocabulary by discussing different aspects of cities and regions they know. The lesson ends with Sts writing a report on the features of a city they know well.

More materials

For teachers

Photocopiables

Grammar uncountable and plural nouns *p.179* Communicative Give your opinion *p.210* (instructions *p.188*)

Vocabulary Word building *p.229* (instructions *p.216*)

For students

Workbook 9B

Online Practice 9B

OPTIONAL LEAD-IN - THE QUOTE

Write the quote at the top of p.90 on the board and the name of the person who said it, or get Sts to open their books and read it.

You could tell Sts that Desmond Morris is an English zoologist and author on human sociobiology.

Ask Sts what they think the quote means and if they agree with it.

1 READING

a Focus on the questions. Elicit the difference between a *city* and a *town* (a city is larger than a town).

Then put Sts in pairs and get them to answer the question and give their city a score.

Get some feedback. If all your Sts live in the same city (or near the same city), then do the questions as a whole-class activity.

EXTRA SUPPORT You could demonstrate the activity by talking about the city you come from if it isn't the same as your Sts.

b Focus on the task and make sure Sts know the meaning of *criteria* /kraɪ¹tɪriə/ (= standard or principle by which something is judged). Point out that the "criteria" being referred to are the six headings in the article. You could tell Sts that Alain de Botton is a Swiss-born British philosopher and author who has written on travel, architecture, love, and literature. His books have been bestsellers in 30 countries

Put Sts in pairs and give them time to read the article. When they have finished, they should explain the six criteria in their own words and then discuss the questions with their partner.

Check answers and elicit opinions on the two questions from various pairs.

EXTRA SUPPORT Before Sts read the article the first time, check whether you need to pre-teach any vocabulary.

- 1 Order and variety = well-organized, but not all the same
- 2 *Visible life* = seeing people in the streets
- 3 Compactness = limited size
- 4 Orientation and mystery = easy to find your way around, but with areas where you can wander and get a little lost
- 5 Scale = relative size of buildings should be five floors
- **6** Local color = having its own personality and using local materials

Help with any other new vocabulary. Elicit or model the pronunciation of any difficult words.

c Focus on the task and example.

Give Sts time individually to think of some ideas. If Sts have problems thinking of more ideas, you could write some prompts on the board, e.g., WATER, GREEN SPACES, TREES, etc. Monitor and help with vocabulary if necessary. Now put Sts in small groups of four or five. Get them to assign a note-taker to make the group list.

When all the groups have finished, elicit their ideas onto the board and have a class discussion.

2 LISTENING & SPEAKING understanding place names

a 9.9 Focus on the task and elicit some cities for each country in 1–5. <u>Don't</u> tell Sts if they are correct or not.
 Play the audio once for Sts to find out what the cities are.
 Check answers by writing the names on the board.

Don't ask Sts if they have been to any of these cities because they will be doing this later in the lesson.

EXTRA SUPPORT You could write the jumbled city names on the board to help Sts.

1 Venice 2 Curitiba 3 Banff 4 Edinburgh 5 Kyoto

① 9.9

- 1 I think I'd have to say Venice in Italy.
- 2 The most beautiful city I've been to recently is probably Curitiba, which is in southern Brazil.
- The most beautiful city I've ever been to is Banff in Alberta, Canada.
- I know lots of beautiful cities and...uh...I wouldn't choose one above all the others, but one I always love going back to is Edinburgh in Scotland.
- 5 The most beautiful city I've been to is Kyoto in Japan.
- **b 1 9.10** Focus on the task and make sure Sts understand what they have to do. Tell Sts that they are going to hear a list of places and they are going to complete the names they are not going to hear sentences or the speakers talking about these places. Tell Sts to write what they hear and not to worry too much about the correct spelling. Play the audio, pausing after each place to give Sts time to

Get Sts to compare with a partner, and then play the audio again if necessary.

Check answers by eliciting the places onto the board, and correct any spelling as necessary. Elicit / Explain the meaning of wire (= thin metal cable) and that Alemão = German in Portuguese.

3 9.10

the Rialto Bridge the **Grand** Canal

the Wire Opera House

the Bosque Alemão

the Whyte Museum

the Scotsman Steps the River Leith

the Kinkaku-ji Temple

c **10 9.11** Tell Sts they are now going to listen to each speaker talking about the city they mentioned in a. They must identify the place the speaker mentions in each photo (in fact, they all show one of the places named in **b**). Sts then decide if it is something to see or do. They should also make a note of any other information they hear about it.

Play the audio, pausing after each speaker to give Sts time to take notes.

Get Sts to compare with a partner, and then play the audio again.

Check answers.

EXTRA SUPPORT Read through the script and decide if you need to pre-teach any new vocabulary before Sts listen.

- 1 A vaporetto on the Grand Canal in Venice. It's something to do. It's cheaper than going on a gondola.
- 2 The Wire Opera House. It's something to see. It's in the middle of an artificial lake in a park. It's made from steel tubes.
- 3 Taking the gondola up Sulphur Mountain. It's something to do. Sit at the top, enjoy something to eat and drink, and enjoy the view.

- 4 The Scotsman Steps in Edinburgh. It's something to see. It's an artwork called 1059. It's a marble staircase, and each step is a different color.
- 5 A ryokan in Kyoto. It's something to do. It's a traditional Japanese guesthouse. You sleep on tatami matting and have rice, eggs, fish, and seaweed for breakfast.

3 9.11

(script in the Student Book on pp.129-130)

I think I'd have to say Venice in Italy. In spite of all the tourists, all the clichés, I still think it's the most beautiful city I know. I always remember the first time I went. I arrived by train, and we stepped out of the station, and suddenly it was all there, the canals, the wonderful old buildings. What makes it beautiful for me is the light, the combination of the reflections of the churches and palaces in the water, the wonderful winding streets alongside canals, which are all different but also all similar – oh, it's an incredibly easy city to get lost in. And of course, the fact that there are no cars, no traffic. I fell totally in love with it that first time, and I've been back since then and loved it just as much. It's difficult to think of just one thing to see. I mean, Piazza San Marco is beautiful, the Rialto Bridge, but I wouldn't say they were the things I remember most. I would actually say just wander, without a map or a goal, and get lost. Everything is beautiful. The one thing I'd say to do is go on a vaporetto – a water bus – down the Grand Canal. I don't think gondolas are worth it, they're- they're ridiculously expensive - and you can enjoy everything just as much on a vaporetto.

The most beautiful city I've been to recently is probably Curitiba, which is in southern Brazil. I think one of the things I liked about it most was it's described as the greenest city on Earth, and they've really focused on creating a quality public transportation system. There's a huge number of parks in Curitiba – in fact, there's so much grass that the local authority uses sheep to cut the grass, not lawnmowers. And I just think that what I like about it is their commitment to trying to make the city an environmentallyfriendly place to live. One place you need to see there is the Wire Opera House, which, it's built in the middle of an artificial lake, in the middle of a park, and it's built out of steel tubes, it's really extraordinary, and beautiful, I think. And if I had to recommend one thing to do, I'd say go for a walk in the Bosque Alemão, it's one of the wonderful parks in Curitiba, and visit the free environmental university that is built up in the trees just nearby. Its mission is to educate people about the environment, and I just think that's a wonderful goal to have.

The most beautiful city I've ever been to is Banff in Alberta, Canada—well it's not really a city—it's really more like a town, but anyway it's one of my all-time favorite places to visit. What makes it beautiful for me is that it looks like it came out of an old, western movie, it's, uh, there are old, rugged buildings that aren't too tall, and it has a rustic feel, kind of like you might see a cowboy riding a horse along the main street at any given moment, and the whole place is like that. There aren't any modern skyscrapers in Banff, but what does catch your eye is that the town is surrounded by gorgeous, snow-topped mountains. There are lots of things to do—there's a great museum, The Whyte Museum, and there's good shopping, but I think that the town is just amazing to look at and also there are very few cars, so you can just walk around. I'd suggest walking along the Bow River, or if you're more adventurous, you can rent a canoe and paddle in the river. Something everyone who visits Banff needs to do is take the gondola up Sulphur Mountain, find a comfortable chair on the deck of the visitor's center at the top, order something to eat and drink, and take in the view of the town below nestled in the mountains. It's amazing.

I know lots of beautiful cities, and, uh, I wouldn't choose one above all the others, but one I always love going back to is Edinburgh in Scotland and something I really love about Edinburgh is that

because it's kind of compact, more or less wherever you are in the city, you can see outside the city, so you can see the ocean, you can see the hills around, so you always have a sense of the city and the landscape, and I really like that. And one place, one thing I would recommend people to see in Edinburgh is something called the Scotsman Steps, which is a staircase that goes from the wall that joins the old town to the new town. And it's actually an artwork, it's called work number 1059, by an artist named Martin Creed, and it's basically a staircase made of marble steps, each one is a different color marble, so you really have a feel of going somewhere, you're going from one color to the next, and I love that place. And something I would do in Edinburgh would be to walk along the river Leith either way, either from the port of Leith up into the city, or the other way, because it's like a secret part of Edinburgh, and you see Edinburgh from a different perspective.

5

The most beautiful city I've been to is Kyoto in Japan. It's a really wonderful place because it's a mix of well, like, many Japanese cities, very, very modern buildings, and a lot of traditional, uh, temple areas as well, and you can walk down any Japanese shopping street and find a big supermarket or a modern office building next to a little temple where you step back in time many centuries. The one place that I would recommend that you see is the Kinkaku-ji temple, that is a very, very famous tourist site. It has a golden pavilion in the middle, and it's the most wonderful place. It gets very, very busy, but I was lucky enough to visit it when I lived in Japan, and I was able to stay with a friend and go there very early in the morning to avoid the crowds. One thing you need to do if you go to Kyoto is to try to stay not in a modern hotel, but in a ryokan, which is a traditional Japanese guest house where you can sleep on tatami matting and have, um, Japanese breakfast, which is rice, eggs, fish, and seaweed.

d Play the audio again for Sts to listen and write any other recommendations the speakers make. You could pause the audio after each speaker and elicit the recommendations.

Check answers.

- 1 Piazza San Marco, the Rialto Bridge, just wander without a map
- 2 Go for a walk in the Bosque Alemão, visit the environmental
- 3 A museum, walk along the Bow River, or rent a canoe, shop
- 4 Walk along the River Leith, from the port to the city, or the other direction
- 5 Visit the Kinkaku-ji temple, with its golden pavilion

Now give Sts time, in pairs or individually, to look back at Alain de Botton's criteria in **1b** and decide if any of the speakers mentioned them.

Check answers.

Speaker 1 Orientation and mystery

Speaker 2 Scale

Speaker 3 Compactness

EXTRA SUPPORT If there's time, you could get Sts to listen again with the script on *pp.129–130*, so they can see exactly what they understood / didn't understand. Translate / Explain any new words or phrases.

e Finally, give Sts time, in pairs or individually, to look back at their own group list in **1c** and decide if any of the speakers mentioned their criteria.

Elicit any criteria from the group lists that were mentioned.

f Put Sts in small groups of three or four and get them to discuss the questions.

Monitor and help while Sts do the task.

Get feedback from various groups. You could do the first question as a whole-class activity. You could also tell the class your answers for questions 2 and 3.

3 GRAMMAR uncountable and plural nouns

a Focus on the task. Encourage Sts to use their instinct if they are not sure.

Get Sts to compare with a partner, and then check answers. Elicit why the other form is wrong and that these nouns (i.e., *advice*, *weather*, etc.) are uncountable, and so can't be used with *a* or in the plural in English, although this may be different in Sts'L1.

1 advice 2 some bad weather 3 hard work4 too much luggage 5 the outskirts are 6 some interesting news

b Tell Sts to go to **Grammar Bank 9B** on p.149.

Grammar notes Uncountable nouns

- Rules 1 and 2: Sts will be familiar with the concept of countable (C) and uncountable (U) nouns, especially in the context of food, e.g., an orange (C), some water (U), etc. However, there are many non-food nouns that are uncountable in English, though they may be countable in Sts' L1, e.g., information, advice, furniture. Other uncountable nouns can be confusing because they end in s and so would seem to be plural, e.g., politics, news, but are uncountable. Here Sts are introduced to the most common nouns of these types and shown how to use some of them with a piece of to talk about individual items, e.g., Do you want a piece of toast? I've just heard a very interesting piece of news. Some can also be used with these words to mean an unspecified amount, e.g., Do you want some toast? I've heard some news from my parents about their new house. Because the list of nouns here is not very long, encourage Sts to learn them by heart.
- Rule 3: Sts probably already know the different uses of these words passively. Words like this include many materials, and also abstract nouns like *light* and *space*, which are uncountable but have a different meaning when they are countable. Check that Sts know the difference in meaning between the two forms, e.g.: business (= general word to describe commercial activity), a business (= a company)

iron (= a metal), *an iron* (= a household tool used to make clothes smooth)

light (= the energy from the sun), a light (= a lamp)
paper (= the material), a paper (= a newspaper)
space (= where the planets are), a space (= an area that is empty)

time (= what is measured in minutes, hours, etc.), a time (= an occasion).

Plural and collective nouns

- Rule 1: Make sure Sts know the meaning of these words, e.g., belongings = things that are yours. Remind Sts that words that can be used with a pair of can also be used with some. Other words in this group are jeans, pajamas, pants, tights, (sun)glasses.
- Rule 2: These nouns (the crew, the family, etc.), are always used with a singular verb because they refer to a group of people. (This is a difference from British English, which sometimes uses plural verbs with these nouns.) However, *police* is an exception and is always used with a plural verb. Other similar words are army, choir, class, firm, government, orchestra, (political) party, public, and school.

Focus on the example sentences for **uncountable nouns** and play audio **① 9.12** for Sts to listen and repeat. Encourage them to copy the rhythm. Then go through the rules with the class.

Repeat for plural and collective nouns **①** 9.13.

Focus on the exercises and get Sts to do them individually or in pairs.

If they do them individually, get them to compare with a partner. Check answers, getting Sts to read the full sentences

```
1 is 2 / 3 look 4 works 5 /
6 a piece of paper 7 some 8 some 9 progress 10 an
1 X We had beautiful weather
2 X some comfortable furniture
3 /
4 X a pair of scissors
5 🗸
6 X some new pants / a new pair of pants
8 X The homework was
10 X The police are sure
```

Tell Sts to go back to the main lesson 9B.

EXTRA SUPPORT If you think Sts need more practice, you may want to give them the **Grammar** photocopiable activity at this point.

c This is an oral grammar practice activity. You could tell Sts that Just a minute is a very popular radio show on BBC Radio 4 in the UK and has been running since 1967. Focus on the task and go through the rules with the class. Stress that Sts have to try and keep going for one minute and not "dry up." If a student hesitates for too long, then he or she is "out," the time is paused, and the next student must continue speaking on the same topic until the minute is up. However, he / she can't just repeat things that the previous person said. Tell Sts to appoint one person in each group to be the timekeeper. Give Sts a minute to look at all the topics. Now put Sts in small groups of three or four and get them

to decide which order they will go in.

Tell Sts to start, and the timekeeper to start the clock. After a minute is up, the next student in the group takes the next topic. Stop the activity either when Sts have been through all the topics, or each student has spoken at least twice. Monitor and help with the scoring. Find out who got the most points.

4 READING & SPEAKING identifying advantages and disadvantages

a Focus on the task and then give Sts time to look at the photo.

Put Sts in pairs and get them to discuss the advantages and disadvantages of living in Songdo. Elicit ideas from the class.

b Tell Sts that they are now going to read an article about Songdo. Before they start, tell them that Songdo is a new, smart city 40 miles (65 kilometers) south west of Seoul. It now has approximately 100,000 inhabitants. Conceived in 2001, it was planned to be finished in 2015, but the city is still a work in progress. It is connected to Incheon International Airport by a 7.7-mile (12.3-kilometer) road

Put Sts in pairs and tell them to answer the questions with their partner when they have finished reading. Check answers. You could also elicit the noun used meaning the same as city (megacity), and then tell Sts the definition of each word:

- city = a large and important town; in the US, it is also a town that has a mayor
- *megacity* = a very large city, usually one with a population of over ten million people

EXTRA SUPPORT Before Sts read the article the first time, check whether you need to pre-teach any vocabulary, but not the highlighted words or phrases.

- 1 Hi-tech services, e.g., the recycling of trash; many parks; ecofriendly, e.g., state of the art water recycling
- 2 It isn't a vibrant community. It isn't yet car-free.
- 3 Too wide roads, spread out across a wide area, not enough public transportation, not enough residents to bring the city
- **c** Tell Sts to read the article again. As they read, they should stop and focus on the highlighted words and phrases 1–8 and use the context to help them choose the best meaning, a or b.

Get Sts to compare with a partner, and then check answers

1 a 2 b 3 b 4 a 5 a 6 b 7 b 8 b

Help with any other new vocabulary. Elicit or model the pronunciation of any difficult words.

d Focus on the task and put Sts in pairs to discuss the questions.

Get some feedback for each question from various pairs. For guestion 3, you could have a class vote with a show of hands. You could also tell Sts which you would choose and why. If all your Sts are from the same city, you could do question 4 as a whole-class activity.

- **5 VOCABULARY** word building: prefixes and suffixes
- **a** Focus on the **Prefixes and suffixes** box and go through it with the class. Note that in the example *pre-war*, the form changes as well as the meaning (i.e., from noun *war* to adjective *pre-war*).

EXTRA CHALLENGE Before reading the **Prefixes and suffixes** box, ask the class what prefixes and suffixes are and elicit some examples.

Give Sts time to answer the questions individually or in pairs.

Check answers, making sure Sts know the meaning of all the words. Elicit or model pronunciation.

- 1 a) mega b) eco
- 2 abundance coldness connection convenience development expectation modernism neighborhood pollution silence
- **b** Tell Sts to go to **Vocabulary Bank Word building** on *p.163*.

Vocabulary notes

Learning prefixes and suffixes that add meaning, and suffixes that change the form of a word, is one of the best ways to help Sts to expand their vocabulary.

You could remind Sts that a prefix is something that you add to the beginning of a word, usually to change its meaning, e.g., *pre* = before (e.g., *pre-war*). Note that, in the example given, the form changes as well from a noun (*before the war*) to an adjective.

Prefixes and suffixes that add meaning

Sts should already be familiar with some of these, e.g., over- and under-, and -less and -ful, but the others will probably be new to them, although some may exist in Sts' L1.

Nouns formed with suffixes

Sts will have seen several of these before, but here they are brought together and Sts are given clear rules for which type of words take which suffixes.

Focus on 1 Prefixes and suffixes that add meaning and get Sts to do a individually or in pairs.

9.14 Now do **b**. Play the audio for Sts to listen and check.

Check answers.

① 9.14

Word building

- 1 Prefixes and suffixes that add meaning, b
- 1 G Mumbai is a very overcrowded city.
- 2 C Tokyo was one of the first megacities.
- 3 D This part of the city is very poor and underdeveloped.
- 4 B London is a very multicultural city, with many different races and religions.
- 5 J The quickest way to get around New York is on the subway.
- 6 H Many people in Montreal, Canada, are bilingual they speak English and French.
- 7 E If you want to avoid the traffic jams in Bangkok, take the monorail.
- 8 F The autopilot was turned on after the plane had taken off.
- 9 A Vandalism, especially breaking public property, is very antisocial behavior.

- 10 K I misunderstood the directions that man gave me, and now I'm completely lost.
- 11 I He's doing a postgraduate degree in aeronautical engineering.

Give further practice of any words your Sts find difficult to pronounce.

Get Sts to do **c** individually or in pairs.

3) 9.15 Now do **d**. Play the audio for Sts to listen and check.

Check answers.

① 9.15

d

- 1 D There are a lot of homeless people in this city. The situation is hopeless.
- 2 A Be careful how you drive! The instructions were very useful.
- 3 C The police usually wear bullet proof vests. My watch is waterproof.
- 4 B Their new laptops are completely unbreakable. I don't think the tap water here is drinkable.

Give further practice of any words your Sts find difficult to pronounce.

Now do **Activation** and get Sts to cover sentences 1–11 in **a**, look at meanings A–K, and say the prefixes.

EXTRA CHALLENGE Get Sts to cover meanings A–D in **c**, look at sentences 1–4, and remember the **bold** suffixes.

Now focus on **2 Nouns formed with suffixes** and go through the **Common noun suffixes** box with the class. Get Sts to do **a** individually or in pairs.

39.16 Now do **b**. Play the audio for Sts to listen and

Elicit the answers onto the board, getting Sts to spell the words.

3 9.16

2 Nouns formed with suffixes

intention, reduction

employment, entertainment, excitement, government, improvement

friendliness, loneliness, ugliness, weakness

absence, distance, ignorance, violence

racism, vandalism

brotherhood, childhood

Now either use the audio to drill the pronunciation of the words, or model and drill them yourself. Give further practice of any words your Sts find difficult to pronounce.

Focus on **Activation** and get Sts to cover the chart, look at the nouns in the list, and say them with the correct suffix

Now focus on **3 Nouns that are different words** and go through the **Noun formation with spelling or word change** box with the class.

Get Sts to do a individually or in pairs.

9.17 Now do **b**. Play the audio for Sts to listen and check.

Check answers.

3 9.17

- 3 Nouns that are different words
- 1 lose, loss
- 2 die, death
- 3 succeed, success
- 4 think, thought
- 5 believe, belief
- 6 hot, heat
- 7 strong, strength
- 8 hungry, hunger
- 9 high, height
- 10 wide, width

Now either use the audio to drill the pronunciation of the words, or model and drill them yourself. Give further practice of any words your Sts find difficult to pronounce. Finally, focus on **Activation** and get Sts to cover the column on the right, look at the verbs and adjectives on the left, and say the nouns.

Tell Sts to go back to the main lesson 9B.

EXTRA SUPPORT If you think Sts need more practice, you may want to give them the **Vocabulary** photocopiable activity at this point.

6 PRONUNCIATION & SPEAKING word stress with prefixes and suffixes

a Focus on the **Word stress on words with prefixes and suffixes** box and go through it with the class.

Now give Sts time to underline the main stressed syllable in the multi-syllable nouns and adjectives in the list. Encourage them to say the words out loud. Get Sts to compare with a partner.

EXTRA SUPPORT Get Sts to do **a** in pairs.

b 9.18 Play the audio for Sts to listen and check. Check answers.

① 9.18

accommo<u>da</u>tion anti<u>so</u>cial bi<u>ling</u>ual enter<u>tain</u>ment <u>go</u>vernment

<u>home</u>less

loneliness

multi<u>cul</u>tural

neighborhood

overcrowded

<u>po</u>verty

underde<u>ve</u>loped

unemployment

<u>van</u>dalism

Now give Sts time to practice saying the words.

EXTRA SUPPORT You could play the audio again, pausing after each word for Sts to listen and repeat.

c Put Sts in small groups of three or four and get them to discuss the questions, giving as much information as possible.

Monitor and help if necessary. Get some feedback.

EXTRA SUPPORT Do some as whole-class questions.

7 WRITING a report

Tell Sts to go to **Writing A report** on *p.121*.

a Focus on the main paragraphs in the report and the task. Put Sts in pairs to think of headings to paragraphs 1, 3, and 4.

Elicit possible headings, and discuss as a whole class if they are appropriate.

Possible headings

- 1 When you want to eat out cheaply / If you are on a small hudget
- 3 When you are celebrating something / For a special occasion
- 4 General advice / Things to remember about eating out in New York
- **b** Focus on the instructions and then give Sts time, in pairs, to plan the content of their report of dining or entertainment options in their city. You could tell Sts that they don't have to write about the same ideas as their partner they are brainstorming ideas together at the moment.
- **c** Focus on the **Useful language: talking in general** box and go through it with the class.
 - Now go through the instructions. Then either get Sts to write the report in class (set a time limit of, e.g., 20 minutes), or get them to write at home for homework.
- **d** Sts should check their report for mistakes before handing it in.

Colloquial English Advertising

Lesson plan

In The Interview, the person interviewed is George Tannenbaum, an ad executive, who owns an ad agency and is the director of an international one.

In The Conversation, Sts watch three people discussing whether people are influenced by advertising campaigns. Sts then discuss this question as well as a couple of other questions related to the topic, focusing on correcting something someone has said and phrases to make something clearer.

More materials

For teachers

Teacher Resource Center

Video Colloquial English 8&9 Ouick Test 9 File 9 Test

For students

Workbook Colloquial English 8&9 Can you remember? 8&9

Online Practice Colloquial English 8&9 Check your progress

OPTIONAL LEAD-IN (BOOKS CLOSED)

Tell Sts that they are going to watch an interview with a man who makes ads. Write the word JINGLE on the board and elicit / explain that it is a short song or tune that is used in advertising and is easy to remember.

Elicit from the class any jingles that are being used in their country now.

Don't ask Sts if they remember any jingles from the past because they will be doing this later in the lesson.

1 THE INTERVIEW Part 1

- a Books open. Focus on the photo and the biographical information about George Tannenbaum. Either read it out loud or give Sts time to read it.
 - Focus on the question and do it as a whole-class activity.
- **b** Focus on the **Glossary** and go through it with the class. Now focus on the task and give Sts time to read questions 1-6.

Play the video (Part 1) once the whole way through for Sts to watch and answer the questions. Then play it again, pausing as necessary to give Sts time to write. Get Sts to compare with a partner, and then check answers

EXTRA SUPPORT Before playing the video, go through the listening scripts and decide if you need to pre-teach / check any vocabulary to help Sts when they listen.

- 1 His father's brother / His uncle and his father
- 2 In 1984
- 3 Talk when the commercials were on
- 4 Because they get into your head and you can't get them out, and you sometimes hear them several times a day.
- 5 Animated cartoons advertising cereal for children
- **6** Willie trips over a rock every day, so one day Wilhelmina tells him to move it. When he says he can't because it is too big, she says she will do it. Willie says she isn't strong enough, but he is wrong – Wilhelmina eats H.O. Farina, so she is strong.

I = interviewer, G = George Tannenbaum

- What first drew you to advertising as a career choice?
- What drew me to advertising was, actually, in a weird way, I had no choice - I'm a third-generation advertising guy. My father's brother - my uncle - who was fifteen years older than he, was in advertising, believe it or not, in the 1940s in Philadelphia. My father kind of took the baton from him, was in advertising, and I grew up with it, so I've been making a living in the business since 1984. It's a long time. It's thirty years.
- Do you still remember any commercials from your childhood?
- **G** So I remember a lot of commercials. You know, growing up in an advertising household as we did, TV was more of a social event in those days – there wasn't a TV in every room, like, the family would gather to watch television. And, we were told not to talk, you know, during the commercials. We could talk during the shows, so I grew up kind of watching commercials. I remember a lot of commercials. I bet you most people of my...uh... generation would remember a lot of...I feel kind of guilty saying this, because they are usually decried as not very creative, but you remember a lot of jingles.
- What do you think makes jingles memorable?
- **G** Among purists in the field, jingles are, you know, laughed at scoffed at – but God, you remember them. You know they what do they call them, ear worms? They get into your head and you can't get them out sometimes, and you add that to, you know, almost everyday exposure six times a day – it's going to get in there. I can do...There was a, you know, there was a... there was a...I could sing one for you; there was a kids' hot cereal, a hot cereal for children called H.O. Farina, and it was an animated cartoon. It was very rudimentary. If you saw it today, you wouldn't believe it was a national-broadcast cartoon. And it was a little story of Willie and Wilhelmina, and Willie trips on a rock and he goes, "Every day I trip over that rock, Wilhelmina." And she says, "Move it, Willie." And he says, "Can't, too big." And I bet you I'm getting this word for word if you could find it. And she says, "I will." And he says, "Huh, you're a girl." And she picks it up and then the jingle comes up and it goes "Strong Wilhelmina eats her Farina." Like I said, I probably heard that five hundred times, maybe more, when I was growing up, because it was...it was every weekend for about eight years.
- **c** Do the questions as a whole-class activity.

Part 2

a Focus on the **Glossary** and go through it with the class. Give Sts time to read notes 1-4 and make sure they know what an acronym is (= a word formed from the first letters of the words that make up the name of something, for example, NATO is an acronym for North Atlantic Treaty Organization). Remind them to only write one or two words in each blank.

Now play the video (Part 2) once the whole way through. Then play it again, pausing as necessary to give Sts time to complete the task.

Get Sts to compare with a partner, and then check answers

EXTRA SUPPORT When you play the video the second time, pause after each question has been answered and get Sts to compare what they have understood.

- 1 1 impact 2 communication 3 persuasion
- 2 Attention, Interest, Desire, Action
- getting impact, (giant) fan
- 4 incredibly important

Part 2

- What elements of a commercial are the most important?
- To me, a commercial basically is built in three parts. If you think of it as a pyramid, the top part of the pyramid I would say is impact. I have to intrude upon your life because you are probably working on your computer while you're watching TV or you're doing something, and when I'm talking about a TV commercial, it's the same for a web ad or an app. So, you have to get impact, you have to intrude, you have to kind of knock on the door. The second thing is communication - what do you want the person to know? And...and that needs to be clear and precise. And the third thing is the hardest: it's persuasion, because ultimately, you're running a commercial to get people to do something, so it's that amalgamation. Another way of talking about it – and this is old school – but there's an acronym, that probably comes from Mad Men era, that is called AIDA – you know, like the opera: Attention, Interest, Desire, Action.
- How do you feel about using celebrities to sell things?
- Sometimes it's a short...using a celebrity is a shortcut to...uh... intrusion, because people pay attention to celebrities. Hopefully, it's a celebrity that has some bearing on the brand. I don't think if I was working on a depilatory, I'd want to use Tommy Lee Jones, but, um, that would just be gross. But, you know, if you find the right person, they can have special, um, special meaning, I think, and we do live in a celebrity culture, and people, you know, their ears perk up when they see a celebrity. So, if you go back to that pyramid I drew, it's a way of getting impact. I'm not a giant fan of it, but sometimes you do things you're not a giant fan of.
- On your website you say I can make people laugh. How important is humor in advertising?
- G I tend not to be funny in TV commercials I'm just...partly because I am a kind of cerebral guy, and I wind up having to use that more than humor, but I think humor is incredibly important in the business, and a lot of the commercials that really resonate with people, I think are funny - a lot of the movies, a lot of everything, you know.
- **b** Do the questions as a whole-class activity.

Part 3

a Focus on the task and give Sts time to read the Glossary and sentences 1–5, making sure they understand all the vocabulary.

Now play the video (Part 3) once the whole way through for Sts to watch and complete the task.

Give Sts time to discuss what they understood with a partner. Then play the video again if necessary.

Check answers.

EXTRA SUPPORT When you play the video the second time, pause after each question has been answered and get Sts to compare what they have understood.

- 1 remain important
- 2 only well-made ads
- 3 because they make people feel good about themselves
- 4 innovative
- 5 honest and clear

Part 3

- With all the technology, viral advertising, etc., do you think billboards and TV commercials have had their day?
- Have billboards and TV commercials had their day? You know what, I don't think so. I mean, I can tell you empirically and I can tell you rationally that 75 percent of all media dollars is spent on broadcast, and I know it's, like, current to say, "I don't have a TV" or "I never watch TV," but people do. The fact is, TV viewership is at an all-time high. So I don't think TV is dead and I don't think billboards will be - you know, something as kind of passé as a billboard will be dead as long as, like, the highways are crowded, because you've got a captive audience. And until we can kind of pixelize ourselves and beam ourselves to work, I think there will be billboards. I mean, they can be effective.
- As a consumer, and obviously as an advertiser, does advertising influence the decisions you make?
- Yeah, you know, I'm very...I'm very susceptible to advertising. I think 'cause I tend to notice it. You know, I think I am very sensitive...uh...to, um, I think I'm very sensitive to, um, stuff that isn't true. But when I see something that's well-crafted and appeals, I think, to both my head and my heart, you know, I think...I think I register those things.
- Is there an existing advertising campaign you wish you'd come up with, and why do you think it is so effective?
- Um. Is there an existing advertising campaign? Yeah, that I wish I did? There's a few. Um, I think the stuff that is being done for Nike, just in general for thirty years, has been exemplary, you know. They tapped into a mindset, and they made everyone feel like they were athletic, and they became kind of the gold standard, and they rarely hit a false note. Same thing with Apple, though people are just stressed in the industry about the latest direction Apple has been taking, which seems less sincere.
- Why do you think the Apple campaign is so effective?
- You know, Apple took...I think Apple is effective because they looked at an industry and they said, "Here's what's wrong with the industry, and everything that that industry does, we're going to do differently." So that industry, for years and years and years, was talking about speeds and feeds, and they were talking about 690 megahertz and four megabytes of RAM or gigabytes of RAM, whatever it is, and Apple just said, "It works." And they...what they did was say is that, "You want to be creative? This machine makes you creative." And they simplified...they simplified, and they were compelling, um, and they never lied,
- **b** Do the guestions as a whole-class activity. You could tell the class what you think, too.

2 D LOOKING AT LANGUAGE

a This exercise focuses on a feature of spoken English that the interviewer illustrates – in this case using idiomatic language. Focus on the **Metaphors and idiomatic** expressions box and go through it with the class.

Now focus on the task and give Sts time to read extracts 1–7.

Play the video, pausing after each extract to give Sts time to write.

Check answers.

EXTRA CHALLENGE Ask Sts if they can remember any of the missing words before they listen to the extracts.

1 ear 2 head 3 word 4 perk 5 day 6 audience 7 false

- 1 You know they, what do they call them, earworms?
- 2 They get into your head and you can't get them out sometimes...
- 3 And I bet you I'm getting this word for word if you could find it.
- 4 ...we do live in a celebrity culture, and people, you know, their ears perk up when they see a celebrity.
- 5 Have billboards and TV commercials had their day?
- 6 ...because you've got a captive audience.
- 7 ...they became kind of the gold standard, and they rarely hit a false note.
- b Put Sts in pairs and give them time to discuss the meaning of each **bold** expression.
 Elicit the meaning of each expression.

earworms = songs or tunes that stay in your head for a long time after you have heard them

get into your head = (about something you hear) make an impression

word for word = in exactly the same words their ears perk up = they listen more carefully

have had their day = become irrelevant, unfashionable, etc.
captive audience = people listening because they have no
 choice

hit a false note = do/say, etc. something that is not suitable for the occasion

Help with any vocabulary problems that come up, and get feedback from Sts on what parts they found hard to understand and why, e.g., speed of speech, etc.

EXTRA SUPPORT If there's time, you could get Sts to watch again with subtitles, so they can see exactly what they understood / didn't understand. Translate / Explain any new words or phrases.

3 THE CONVERSATION

a Focus on the photo and tell Sts they are going to watch the three people answer a question, which they will see on the screen. Focus on the task and make sure Sts understand what they have to do.

Play the video and pause after the question. Remind Sts of the meaning of *advertising campaigns*.

Then play the video once the whole way through for Sts to watch and answer the question.

Check the answer.

EXTRA SUPPORT Before playing the video, go through the listening script and decide if you need to pre-teach / check any vocabulary to help Sts when they listen.

They conclude that everybody is influenced by advertising campaigns whether they want to be or not.

I = interviewer, Sy = Syinat, J = Joanne, S = Simon

- I Do you think everybody is influenced by advertising campaigns?
- Sy I think it is impossible to not be influenced by advertising these days because it's everywhere it's on the buses, it's on the taxis, it's just on buildings...
- S Yep.
- Sy ...so just by going outside you are seeing these advertisements and you're being influenced, so, for example, we, we, we all know certain brands just because they're everywhere around us. It doesn't mean that we're going to buy from them...
- S No
- Sy ...but you know them and you can recognize them, which is kind of the point of advertisements.
- J It is.
- S Indeed, yeah.
- J I mean it's, it's, you know, exposure, over and over again, and gradually that sinks in. You know, we barely, we really don't really watch TV and we have a TV, we just don't watch it very much, I thought, "Well actually that's some advertising out of the way of my children," but inevitably the radio's on, you hear jingles...
- 5 Mhmm. Yep.
- J ...and that sound gets into your brain and they recognize things. And like you say, they see films on buses and they know "That's the film I want to go see" because it's everywhere.
- S And sometimes I find that you, you go to a supermarket and you buy a product and you think, "I haven't bought that before, where, why am I suddenly buying this product?"...
- J Yeah.
- 5 ...and it's because you've either seen it somewhere, someone's talked about it, it's been in a magazine and it's just in your head, and that's super subtle advertising. I mean, um, I never thought I was being influenced, but I think I am. I'm, I'm normally quite specific about what I buy but suddenly, suddenly buying, I don't know, a different brand of blueberries or something for no reason, well, it's like, well, why did I do that? You know, so, there's definitely, you're definitely being influenced.
- J It is, it's that recognition, isn't it? And subliminally, I think, if we recognize something, particularly if you're in a rush, you think, "Oh yeah, I know that one," and you might buy that one.
- S Yeah.
- J I actually try to because I have young children I try to actually teach them a little bit so that they become more aware of what the advertisers are trying to do, um, because...
- Sy Wow.
- J Which is hard actually, you know, but you see pictures in magazines and they're starting to be my eleven-year-old, is starting to become a little bit more cynical about what he sees, so he'll look at things and say, "Mummy, that's not very good, they're just trying to get me to spend my money, and I don't like the way they're doing that"...
- S And I know...
- J ...and I think, "Yes, well done!"
- 5 ...apparently in Sweden they're not allowed to advertise to children under 11 at Christmas, so they're not allowed to target children after a certain time of day, which is a great idea because remember in the UK they just target you all the time with the latest toy and so forth, so that sort of advertising is blatant.
- Sy Yeah, especially for children, I mean I, I have, I have younger siblings and it's kind of like "Ooh, all of my friends have this toy, so I must have it as well," ...
- l Yes.
- Sy ...and actually I think if, if we were to remove that in England, that would be very good to kind of to teach them that self-worth comes from something else rather than from material possessions.

- J That's right, it's part of this whole consumerist society that, that we live in, really.
- 5 Yeah. So, I think, um, I think definitely I think that the answer to the question is yes, we are all influenced in different ways by advertising, I suppose. Yeah. What do you think?
- I agree. Whether we want to be or not.
- S Yeah, sure.
- J Sadly.
- **b** Focus on the task and give Sts time to read sentences 1–6.

EXTRA CHALLENGE Put Sts in pairs to see if they can remember any of the information in 1–6.

Play the video again for Sts to mark the sentences T (true) or F (false).

Get Sts to compare with a partner, and then play again if necessary.

Check answers.

1 T 2 F 3 T 4 F 5 T 6 F

EXTRA SUPPORT If there's time, you could get Sts to watch again with subtitles, so they can see exactly what they understood / didn't understand. Translate / Explain any new words or phrases.

- **c** Either do the questions as a whole-class activity, or put Sts in pairs and then get some feedback.
- **d** Highlight that the focus here is on understanding and helping them unpick the kind of language they are likely to hear in unplanned conversations, rather than teaching them useful phrases.

Focus on the task and give Sts time to read 1–5. Play the video for Sts to watch and focus on the highlighted phrases. Pause after each one to give them

Get Sts to compare with a partner, and then play again if necessary.

Check answers.

- 1 we all know 2 really don't really 3 starting to become
- 4 I have, I have 5 I think
- a) give themselves time to think 4,5

time to complete the phrase.

- b) make something clearer 1, 2, 3
- ...and you're being influenced, so, for example, we, we all know certain brands just because they're everywhere around us.
- 2 You know, we barely, we really don't really watch TV and we have a TV, we just don't watch very much...
- 3 ...but you see pictures in magazines and they're starting to be my eleven-year-old, is starting to become a little bit more cynical about what he sees...
- 4 Yeah, especially for children, I mean I, I, I have, I have younger siblings and it's kind of like "Ooh, all of my friends have this toy, so I must have it as well."
- 5 So, I think, um, I think definitely I think that the answer to the question is yes...

Highlight that in 1–3 the speaker stops and then starts again in a slightly different way because she wants to be clearer or more exact. In 4 and 5 the speaker simply repeats something while he / she is organizing his / her ideas.

- **e** Put Sts in small groups of three if possible. Focus on the questions, and check Sts understand what they mean. Then set a time limit for Sts to discuss them.
 - Monitor and help, and remind them to simply start a phrase again if they think they could express themselves better, or to repeat a word or phrase if they need to give themselves time to think.

Get feedback from various groups. You could also tell the class what you think.

10A

Science fact, science fiction

G quantifiers: *all, every, both,* etc.

V science

P stress in word families

Lesson plan

The topic of this lesson is science. In the first half, Sts begin by reviewing science-related vocabulary through taking a quiz of questions often asked by children that parents struggle to answer, and then listening to an expert answering each question. The vocabulary focus is on more words related to science, and Pronunciation deals with changing stress in word families (e.g., science, scientist, scientific). The first half ends with Sts interviewing each other about science-related issues.

In the second half of the lesson, Sts read about the plausibility of some of the ideas in science fiction, and whether they might actually become reality. Then the grammar – review and extension of the use of a variety of quantifiers – is presented through sentences from the article, and finally practiced in another science quiz.

More materials

For teachers

Photocopiables

Grammar quantifiers: all, every, both, etc. p.180 Communicative Science quiz p.211 (instructions p.188)

For students

Workbook 10A

Online Practice 10A

OPTIONAL LEAD-IN - THE QUOTE

Write the quote at the top of *p.96* on the board and the name of the person who said it, or get Sts to open their books and read it.

You could elicit from Sts any other information they know about Marie Curie (1867–1934), e.g., she was both a physicist and a chemist. In 1903, Pierre Curie (Marie's husband), Marie Curie, and Henri Becquerel were awarded the Nobel Prize in physics. Marie Curie was the first woman to win a Nobel Prize, and the only woman to have won two Nobel Prizes—in 1911, she won the Nobel Prize in chemistry.

Ask Sts what they think the quote means and if they agree with it.

1 SPEAKING & LISTENING understanding scientific explanations

a Focus on the cartoon and give Sts time to read it. If they are having trouble with the handwriting font, you could read it to them: Well, rain is liquid water in the form of droplets that have condensed from atmospheric water vapor and then become heavy enough to fall under gravity. The major cause of rain production is moisture moving along three-dimensional zones of temperature...

Now elicit opinions from the class.

Elicit that the answer is probably too detailed and boring for the child to understand. Ask Sts if they know parents or children like this, or have had a similar experience.

b Put Sts in pairs and get them to read the article. Then with their partner, they should try to explain the meaning of the highlighted words, which are all related to science. Remind them to use the context to help them guess. Tell them <u>not</u> to answer the questions yet.

Check answers. Elicit or model pronunciation.

 $reflect/r_1'flekt/ = throw back light (or heat, sound, etc.) from a surface$

scatter /'skætər/ = throw or drop things in different directions so that they cover an area of ground

dissolve /dr'zalv/ = mix with a liquid and become part of it **rotate** /rou'teɪt/ = move or turn around a central fixed point **moist** /mɔɪst/ = slightly wet

gas /gæs/ = any substance like air that is neither a solid nor a liquid, for example hydrogen and oxygen

particle /'partikl/ = a very small piece of something
water vapor /'woter 'veiper/ = a mass of very small drops of
water in the air

gravity /'grævəti/ = the force that attracts objects in space towards each other, and that on the Earth pulls them towards the center of the planet, so that things fall to the ground when they are dropped

c Now give Sts time, individually or in pairs, to answer questions 1–8.

Help with any other new vocabulary. Elicit or model the pronunciation of any difficult words.

d 10.1 Tell Sts they are now going to listen to a scientist answer each question.

Play the audio, pausing after each fact has been mentioned, and elicit the answer.

Finally, find out with a show of hands if any Sts got all the answers correct. Ask how many questions Sts already knew the answer to, and which information was new to them.

EXTRA SUPPORT Read through the script and decide if you need to pre-teach any new vocabulary before Sts listen.

1 B 2 B 3 A 4 B 5 A 6 A 7 B 8 A

10.1

(script in the Student Book on p.130)

C = child, S = scientist

- **C** Why is the sky blue?
- S To understand why the sky is blue, we first need to understand a little about light. Although light from the Sun looks white, it's really made up of many different colors, as we see when they are spread out in a rainbow. Light is like a wave of energy, and each color has a different wavelength. Red is the longest, and blue and violet are the shortest. When the Sun's light reaches the Earth's atmosphere, it's scattered by tiny molecules of gas in the air. Shorter wavelengths (violet and blue) are scattered the most widely, and our eyes are much more sensitive to blue than violet, so we see more of the blue light than the other colors. So that's why we see the sky as blue.

C Why is the sea salty?

5 Most of our planet's surface is covered in salt water. But where does the salt come from? Well, some of it comes from rocks on the bottom of the ocean, but most of it actually comes from the land around us. Every time it rains, tiny amounts of mineral salts dissolve into rivers, and these eventually get to the ocean. Rivers aren't very salty, because they flow continually, but the Sun's heat causes the ocean water to evaporate, so the salt in the ocean becomes more concentrated.

C Why can we sometimes see the moon during the day?

We all know that the Sun produces a lot of strong light. So, when it's in the sky, we can't see the stars or the other planets. The moon doesn't produce light – it reflects the light of the Sun. The moon is visible for about 12 out of every 24 hours because of the way it rotates around the Earth. This means it's visible for some time during daylight nearly every day.

Why do we have a leap year?

S A year is the amount of time it takes the Earth to go around the Sun, and we've divided our calendar year into 365 days. However, it actually takes the Earth 365 days, 5 hours, 48 minutes, and 45 seconds to go around the Sun. To deal with this difference, we add one day (24 hours) to our calendar every four years. This adjustment is not exactly correct, because it effectively adds 6 hours per year rather than the exact amount of the difference.

Why do we blink?

S A "blink of an eye" lasts only a tenth of a second. Every time you blink, your eyelids spread fluid across the surface of your eyes, to keep them moist, and also to stop them getting dirty. Blinking also keeps eyes safe from things that might damage them, such as bright light and, sometimes, bigger objects coming into our eyes, like a small insect. Blinking stops the activity in your brain that detects changes, so you never notice that you actually stop seeing for a very short time when you blink.

C Why does cutting onions make us cry?

For a vegetable, onions have very complicated chemistry.
When you cut them, a chemical reaction changes molecules
in the onion into a gas. When this gas reaches the cornea – the
transparent layer that covers and protects the outer part of your
eye – the cornea senses it as an irritant. It acts to protect your eyes
by making you cry, and the tears clean your eyes.

C What is a cloud?

We all enjoy looking at clouds and seeing their different shapes, but what's the science behind them? Well, the sky is full of drops of water. But most of the time, you can't see them because they are too small; the drops have turned into water vapor. As the water vapor goes higher in the sky, the air gets cooler. The cooler air causes the drops to start to stick to things, like bits of dust, ice, or sea salt, which make them visible. So that's what we see when we see clouds.

C What is a black hole?

- 5 This is another physics question. A black hole is caused by gravity. There are places in space where gravity pulls so hard that even light cannot get out. The reason that gravity is so strong in a black hole is that a lot of matter that's physical "stuff" has been compressed into a tiny space. A lot of matter has a high mass, and this creates a strong gravitational pull. Inside a black hole, space is falling faster than light, which is why light can't escape.
- **e** Focus on the task and then get Sts, in pairs, to discuss what extra information they can remember about each statement.

Then play the audio again, pausing after each statement to give Sts time to write.

Get Sts to compare with their partner, and then play again if necessary.

Check answers.

- 1 Our eyes are more sensitive to blue than to violet.
- 2 It causes it to evaporate.

3 12

- **4** The adjustment adds six hours rather than the exact difference.
- 5 It stops the activity that detects changes.
- 6 It protects the outer part of your eye.
- 7 It makes the drops of water start to stick to things like dust.
- 8 It creates a strong gravitational pull.

EXTRA SUPPORT If there's time, you could get Sts to listen again with the script on *p.130*, so they can see exactly what they understood / didn't understand. Translate / Explain any new words or phrases.

f Do this as a whole-class activity. You could elicit a simple explanation for each question in **b** from different Sts.

2 VOCABULARY & PRONUNCIATION

science; stress in word families

Pronunciation notes

In some "word families," i.e., groups of words from the same root, the stress is always on the same syllable, e.g., in all the words related to *physics* (*physical*, *physicist*), the stress is on the first syllable. In others, however, the stress shifts, e.g., <u>scientist</u>, <u>scientific</u>, and these groups are often problematic.

- **a** Focus on the task and the first column of the chart. Explain that the answers to questions 1–8 are the names of the subjects Sts need to complete in the chart. Point out that the first one (*science*) has been done for them. Give Sts time to do the task individually or in pairs. Make sure they <u>only</u> complete the first column.
- **b 10.2** Play the audio for Sts to listen and check. Check answers.



- 1 science
- 2 physics
- 3 chemistry
- 4 biology
- 5 astronomy
- 6 genetics
- 7 botany
- 8 zoology

Now focus on the other two columns in the chart and the examples. Give Sts time, individually or in pairs, to complete the rest of the chart.

- c 10.3 Play the audio for Sts to listen and check. Check answers.
- **!** Some Sts may come up with the word *physician*. If they do, explain that this is also related to physics, but does not mean a scientist who studies physics. It is another word for a doctor.

See words in script 10.3

Now focus on the **Stress in word families** box and go through it with the class.

Play the audio again, pausing after each word or group of words for Sts to underline the stressed syllables.

Check answers by writing the words on the board and underlining the stressed syllables.

physics, physicist, physical chemistry, chemist, chemical biology, biologist, biological astronomy, astronomer, astronomical genetics, geneticist, genetic botany, botanist, botanical zoology, zoologist, zoological

10.3

- 1 science, scientist, scientific
- 2 physics, physicist, physical
- 3 chemistry, chemist, chemical
- 4 biology, biologist, biological
- 5 astronomy, astronomer, astronomical
- 6 genetics, geneticist, genetic
- 7 botany, botanist, botanical
- 8 zoology, zoologist, zoological

Now elicit in which groups the stress changes on the adjective.

The adjectives from *science*, *biology*, *astronomy*, *botany*, and *zoology* have the stress on a different syllable from the base word.

EXTRA CHALLENGE Get Sts to underline the stressed syllables in the words before they listen to the audio for the second time. Get feedback, and then play the audio for Sts to listen and check.

d Give Sts time to practice saying the word groups. They could do this individually or in pairs.

EXTRA SUPPORT Drill the pronunciation with the whole class first, and then get them to practice in pairs. You could use the audio to do this.

EXTRA CHALLENGE Ask Sts if they can think of any more scientific word families, e.g., *oceanography*, *geology*, *anthropology*, *psychology*, *sociology*, etc.

e **10.4** Focus on the task and make sure Sts understand that they are only going to hear phrases, not sentences. Play the audio, pausing after each phrase to give Sts time to write.

Check answers. Explain / Elicit the meaning of each phrase.

genetically modified = having had its genetic structure changed artificially, so that it will produce more fruit or not be affected by disease

botanical gardens = a park where plants, trees, and flowers are grown for scientific study

chemical reaction = a chemical change produced by two or more substances acting on each other

human biology = the scientific study of man

physical energy = the ability to put effort and enthusiasm into an activity, work, etc.

astronomically expensive = extremely expensive

10.4

- 1 genetically modified
- 2 botanical gardens
- 3 chemical reaction
- 4 human biology
- 5 physical energy
- astronomically expensive
- **f** Focus on the task and go through the words in the list. Elicit / Explain *guinea pigs* /'gɪni pɪgz/, *laboratory* /'læbrətəri/, and *theory* /'θɪri/.

Give Sts time to complete the sentences. Point out that the first one (*experiments*) has been done for them.

Get them to compare with a partner.

g 10.5 Play the audio for Sts to listen and check. Check answers. As Sts have previously seen the word *trial* in relation to crime, you might want to explain / elicit the meaning of the phrase *clinical trial* in 6 (= the process of testing the ability, quality or performance of someone / something, especially before you make a final decision about them).

1 laboratory 2 discovery 3 theory 4 drugs, tests

5 research, side effects **6** guinea pigs **7** clone

10.5

- 1 Scientists carry out experiments in a laboratory.
- 2 Archimedes made an important discovery in his bathtub.
- 3 Isaac Newton's experiments proved his theory that gravity existed.
- 4 Before a pharmaceutical company can sell new drugs, they have to do tests to make sure they are safe.
- 5 Scientists have to do a lot of research into the possible side effects of new drugs.
- 6 People can volunteer to be guinea pigs in clinical trials.
- 7 In 1996, scientists were able for the first time to clone a sheep, which they named Dolly.

Now get Sts to underline the stress on the **bold** multi-syllable words in 1-6.

Play the audio again, pausing after each sentence. Check answers.

1 <u>carry</u> 4 pharma<u>ceu</u>tical <u>com</u>pany 6 volun<u>teer</u>, <u>cli</u>nical <u>tri</u>als

Give Sts time to practice saying the sentences.

3 SPEAKING

The vocabulary from 2 is now put into practice in this speaking activity.

Focus on the instructions and make sure Sts understand what they have to do.

Put Sts in pairs, **A** and **B**, and give them time to read the questions. Check Sts understand the word cosmetics (= a substance that you put on your face or body to make it more attractive).

Then get Sts **A** to ask Sts **B** the questions in the green circles. Encourage Sts B to answer each question in as much detail as possible and Sts A to ask follow-up questions to extend the conversation. Sts B then ask Sts A the questions in the blue circles. Alternatively, you could do this activity as a small-group discussion.

Monitor and help, correcting any mispronunciation of the new vocabulary.

Get feedback from the whole class on some of the auestions.

EXTRA CHALLENGE Sts could return the questions they answer by saying What about you?, or if they finish quickly, ask each other the questions that they previously answered.

EXTRAIDEA Get Sts to choose two or three questions to ask you after they have done the activity.

- **4 READING** understanding the language of speculation
- **a** Focus on the task. Go through the questions, making sure Sts understand all the vocabulary, e.g., teleport, invisible, etc. Try to exploit the information that Sts already know. Put Sts in pairs and give them time to discuss the questions.

Get some feedback.

b Focus on the instructions and make sure Sts understand what they have to do. Make sure Sts know who Harry Potter is (a boy wizard who has an invisibility cloak, in the books by J.K. Rowling). Sts don't need to know exactly what quantum information is; if they ask, then you could tell them that it's a tiny amount of electromagnetic energy. Quantum theory is a complex concept in physics, but it essentially refers to information about the physical world at an atomic and subatomic level, where the traditional laws of physics no longer apply.

Give Sts time to read the article individually and score each concept in **a** from 1 (= very unlikely) to 5 (= very likely).

Get Sts to compare with a partner, and then elicit opinions.

EXTRA SUPPORT Before Sts read the article the first time, check whether you need to pre-teach any vocabulary, but not the highlighted words and phrases.

c Focus on the task and make sure Sts understand what they have to do. Put Sts in pairs, and tell them to look at the context and check what the highlighted words and phrases refer to in the text. You could do the first one (plausible) with the class, and then get Sts to continue in pairs.

Check answers.

a) likely	b) not very likely, but possible	c) extremely unlikely
plausible	could in theory	a long way from
a real possibility	might be possible	faces extreme obstacles
	quite a way off	only speculative
	might be achievable	far-fetched
	not totally implausible	

Help with any other new vocabulary. Elicit or model the pronunciation of any difficult words.

EXTRA SUPPORT You could do up to half of the phrases as a whole-class activity, and then get Sts to complete the rest in

d Focus on the task and go through the **Talking about** future possibilities box with the class.

Put Sts in small groups or pairs to discuss which ideas in the article they think might happen in the next 50 years, which they would like to happen, and which will never happen. Encourage them to give reasons for their answers.

Get some feedback from various groups or pairs.

e Focus on the phrases in the list and make sure Sts know what they mean.

Now put Sts in small groups of three or four and get them to discuss how likely each one is to happen and whether it would be a good thing or not.

Get some feedback from various groups for each item. Find out if there were any disagreements in any groups.

- **5 GRAMMAR** quantifiers: *all, every, both,* etc.
- **a** Focus on the instructions. Point out to Sts that they are going to be looking at quantifiers – all of which they probably will have seen before. However, the rules of use will probably be new, although they may instinctively know what sounds correct.

Give Sts time to circle the correct form, and then check answers. If Sts ask why, say that they are now going to the Grammar Bank to find out.

1 all 2 All the 3 everything 4 No 5 Both 6 Neither

b Tell Sts to go to **Grammar Bank 10A** on *p.150*.

Grammar notes

Sts will have frequently seen and heard all the quantifiers they learn here and should know what they mean.

The rules here have been simplified (i.e., there are some other uses or positions that we haven't referred to). If Sts find the rules a little overwhelming, focus particularly on the examples and encourage them to use their instinct when they do the exercises and are not sure which form to choose. For example, a phrase like every animals should sound wrong, even if they can't remember why.

all, every, most

You might want to point out that all can sometimes be used without a noun when it is followed by a relative clause, e.g., I've forgotten all (that) I learned at school / everything (that) I learned at school.

• Rule 4: You could also point out that the verb agrees with the object pronoun, e.g., all of them are, most of it is, etc.

no, none, any

Sts should know the difference between *no* and *none*, but the use of *none of* + pronoun / noun, and *any* meaning it doesn't matter what / who, etc., may be new. They may still be making mistakes with double negatives (NOT we haven't got no time), or using any on its own to mean none. In **rule 1**, remind Sts that *any* can also be used without a noun, e.g., Would you like some tea? No thanks, I don't feel like any right now.

both, neither, either

You may also want to point out that you can use not + either instead of neither...nor, e.g., Neither Tim nor Andrew can come. Tim can't come and Andrew can't (come), either. This is also more informal than *neither...nor*, which can sound very formal in spoken English.

Focus on the example sentences for *all*, *every*, *most* and play audio **10.6** for Sts to listen and repeat. Encourage them to copy the rhythm. Then go through the rules with the class.

Go through the *every* and *all* + time expressions box with the class.

Repeat for no, none, any 10.7 and both, neither, either **10.8**.

Focus on the exercises and get Sts to do them individually or in pairs.

If they do them individually, get them to compare with a partner. Check answers, getting Sts to read the full sentences.

1 Most of 2 Everything 3 Most 4 every 5 any 6 None 7 Anybody 8 neither 9 no

- 1 X Both the kitchen and the bathroom need cleaning.
- 2 X The food wasn't cheap or tasty. / The food was neither cheap nor tasty.
- 3 /
- 4 X My sister and I were both late for school.
- **5 X** It's either Jane's or Karen's birthday today.
- 7 X Neither of my best friends called to see how I was.
- 8 X We can either walk or take the bus.
- 9 /
- 10 🗸

Tell Sts to go back to the main lesson 10A.

EXTRA SUPPORT If you think Sts need more practice, you may want to give them the **Grammar** photocopiable activity at this point.

- **c** This is an oral grammar practice activity. Focus on the guiz and give Sts time to take it in pairs. You might want to check that Sts know the meaning of some of the words, e.g., a current, intense, and a circuit. Tell Sts to write the number and correct option a, b, or c on a separate piece of paper.
 - Elicit some ideas from Sts, but don't tell them if they are correct or not.
- **d** 10.9 Play the audio for Sts to listen and check. Check answers. Find out which pair got the most correct

1 a 2 c 3 b 4 a 5 b 6 c 7 b 8 c 9 c 10 a



- 1 In "direct current," the electrons move in only one direction.
- 2 Helium gas can be found in both liquid and solid form.
- 3 Adult giraffes remain standing all day.
- 4 Of all the water on our planet, hardly any of it is found underground.
- 5 Snakes eat either other animals or eggs.
- 6 A diamond can be destroyed only by intense heat.
- 7 The human brain can continue to live without oxygen for nearly six minutes.
- 8 In our solar system, Pluto is no longer considered to be a planet.
- 9 When we breathe out, some of that air is oxygen.
- 10 An individual blood cell makes a whole circuit of the body in nearly 60 seconds.

10B Free speech

G articles

V collocation: word pairs

P pausing and sentence stress

Lesson plan

The topic of this final lesson is public speaking. In the first half, Sts begin by listening to a program about the controversy surrounding Neil Armstrong's famous words when he stepped on the moon (Did he make a mistake by omitting an indefinite article?). This leads into the Grammar, where Sts review and extend their knowledge of use and non-use of the definite and indefinite articles. Sts then read a short text about what makes a good speech according to Cicero, before focusing on eight sound bites from famous speeches. Then they read about the circumstances in which four of the speeches were written. Sts discuss which speech they would most like to have heard, great speakers they know of, and past or present politicians who are either good or bad speakers.

In the second half of the lesson, Sts listen to a radio show in which an expert gives tips for giving a good presentation and a young woman talks about an international public speaking competition she took part in. The vocabulary focus is on word pairs joined with and and or, e.g., sick and tired, all or nothing. Then in Pronunciation, Sts learn how pausing in the correct places and stressing sentences correctly will make them much easier to understand if they are giving a presentation in English. They then have the opportunity to give a short presentation to the class. The lesson ends with a documentary on speaking in public.

More materials

For teachers

Photocopiables

Grammar articles p.181

Review Grammar Auction *p.182*Communicative General knowledge quiz *p.212*

(instructions p.189)

Review p.213 (instructions p.189)

Vocabulary Review p.230 (instructions p.217)

Teacher Resource Center

Video Giving presentations: a voice coach

For students

Workbook 10B

Online Practice 10B

OPTIONAL LEAD-IN - THE QUOTE

Write the quote at the top of *p.100* on the board and the name of the person who said it, or get Sts to open their books and read it.

You could tell Sts that Dale Carnegie (1888–1955) was an American writer and lecturer, and the developer of famous courses in self-improvement, salesmanship, corporate training, public speaking, and interpersonal skills. He wrote

How to Win Friends and Influence People in 1936, which is still a bestseller today.

Ask Sts if they agree with him.

1 GRAMMAR articles

a Do this as a whole-class activity.

Neil Armstrong was the first man to walk on the moon in 1969 (on July 20).

b 10.10 Tell Sts that they are going to hear the original recording of Neil Armstrong speaking from the moon. Warn them that, understandably, the recording is quite crackly. Play the audio for Sts just to listen.

Now play it again and get Sts to fill in the blanks. Get Sts to compare with a partner, and then check answers.

small, man, mankind

10.10

(Neil Armstrong original recording)
That's one small step for man, one giant leap for mankind.

Put Sts in pairs and get them to answer questions 1 and 2. Check answers.

- 1 a step = the act of lifting your foot and putting it down in order to walk or move somewhere a leap = a long or high jump; a sudden large change or increase in something
- 2 mankind = all humans, thought about as one large group; the human race
- **c 10.11** Tell Sts they are going to listen to an interview about the moon landing. Focus on the three questions they need to answer and make sure they know the meaning of *controversy*.

Play the audio once the whole way through for Sts to listen and answer the questions.

Get Sts to compare with a partner, and then if necessary, play the audio again.

Check answers.

The controversy is whether he said "one small step for <u>man</u>" or "one small step for <u>a man</u>." The version without *a* doesn't really make sense.

"One small step for a man" means one small step for an individual human being.

"One small step for man" means one small step for all men, i.e., the human race (which is the same as *mankind*).

New technology proved him right.

10.11

(script in the Student Book on p.130)

H = host, J = James

H When Neil Armstrong became the first man to walk on the moon on July 20th, 1969, a global audience of 500 million people were watching and listening. As he climbed down the steps from the spacecraft and stepped onto the moon, they heard him say,

- "That's one small step for man, one giant leap for mankind." It seemed like the perfect quote for such a momentous occasion. But from the moment he said it, people have argued about whether Armstrong got his lines wrong and made a mistake. James, tell us about it.
- J Well, Armstrong always said that he wrote those words himself, which became some of the most famous and memorable words in history, during the time between landing on the moon and actually stepping out of the capsule onto the moon. That was almost seven hours.
- H And so what is the controversy about what Armstrong said when he stepped down the ladder onto the moon?
- J The question is: did he say, "one small step for man" or "one small step for a man"? That's to say: did he use the indefinite article or not? It's just a little word, but there's a big difference in meaning. Armstrong always insisted that he wrote one small step for a man, one giant leap for mankind. Of course, this would have been a meaningful sentence. If you say a man, then it clearly means that this was one small step for an individual man, i.e., himself, but one giant leap for mankind, that's to say men and women in general. But what everybody actually heard was, "one small step for man, one giant leap for mankind," with no indefinite article, and that sentence means, "one small step for people in general, one giant leap for people in general." And that doesn't really make sense.
- H So, did he just get the line wrong when he said it?
- J Well, Armstrong himself was never sure if he actually said what he wrote. In his biography *First Man* he told the author James Hansen, "I must admit that it doesn't sound like the word *a* is there. On the other hand, certainly the *a* was intended, because that's the only way it makes sense." He always regretted that there had been so much confusion about it.

 But almost four decades later, Armstrong was proved to be right. Peter Shann Ford, an Australian computer expert, used very hi-tech sound techniques to analyze his sentence, and he discovered that the *a* was said by Armstrong. It's just that he said

it so quickly that you couldn't hear it on the recording that was

H Was Armstrong relieved to hear this?

broadcast to the world on July 20th, 1969.

- J Yes, he was. I think it meant a lot to him to know that he didn't make a mistake.
- **d** Tell Sts they are going to listen to the interview again and this time they need to answer questions 1–6. Give Sts time to read the questions.

Play the audio again once the whole way through for Sts to listen and answer the questions.

Get Sts to compare with a partner, and then, if necessary, play the audio again.

Check answers.

- 1 During the time (almost seven hours) between landing on the moon and actually stepping out of the capsule onto the moon
- 2 He says he wrote That's one small step for a man...
- **3** Because that sentence means "one small step for people in general, one giant leap for people in general."
- 4 He thought he said, "one small step for a man..."
- 5 He is an Australian computer expert who used very hi-tech sound techniques to analyze Armstrong's sentence. He discovered that, in fact, Armstrong did say a man, but he said it so quickly that you can only hear it with special sound equipment.
- 6 He felt relieved.
- **e** Focus on the facts about Neil Armstrong and make it clear to Sts that the mistakes all have to do with using or not using the indefinite article *a / an* or the definite article *the*. Give Sts time to do the task.

Get Sts to compare with a partner, and then check answers.

- 1 the US ✓
- 2 a shy boy ✓, the books and the music
- 3 in the college
- 4 the first man ✓, on the moon
- 5 by people all over the world ✓
- 6 an astronaut, the US Navy ✓
- 7 the autographs
- 8 the Armstrong's hair
- **f** Tell Sts to go to **Grammar Bank 10B** on *p.151*.

Grammar notes

Sts should be familiar with the basic rules for using articles, but this is an area that can be very difficult for some nationalities who don't have articles in their L1. The basic rules are reviewed here, as well as introducing Sts to new areas, such as the use of articles with institutions, e.g., hospital, and with geographical and other place names, e.g., streets, hotels, etc.

Basic rules: a / an / the, no article

• **Rule 2:** (non-use of the definite article when generalizing) is an area where Sts often make mistakes, e.g., *Dogs are friendly*. NOT *The dogs are friendly*.

Institutions

The use and non-use of *the* with *church*, *hospital*, and *school* is a difficult small point, but with a clear rule. It will help to give Sts other examples, e.g.:

I'm studying at college. (= I am a student there) NOT ...at the college.

The college is in the center of town. (= we are talking about the buildings of a particular college).

Other words that are used like this are *prison* and *mosque / synagogue* (and other places of worship).

More rules: geographical names

The number of rules here, most of which are new for Sts, may seem overwhelming. Emphasize, however, that Sts should already have a good instinct for whether they need to use *the* or not, and also that the easiest way to internalize the rules is by learning and remembering a clear example, e.g., *Fifth Avenue*, *the River Nile*, *the Mediterranean Sea*, (Mount) Everest, *the Andes*, etc. If their L1 has articles, Sts should also focus especially on any rules that are different.

Focus on the example sentences for **basic rules:** *a / an / the*, **no article** and play audio **10.12** for Sts to listen and repeat. Encourage them to copy the rhythm. Then go through the rules with the class.

Repeat for **institutions 10.13** and **more rules: geographical names 10.14**.

Focus on the exercises and get Sts to do them individually or in pairs.

If they do them individually, get them to compare with a partner. Check answers, getting Sts to read the full sentences. a 1 (-) 2 The 3 (-) 4 (-) 5 The 6 (-) 7 the 8 (-) 9 a 10 the

b

- 1 (-) Sicily is the largest island in **the** Mediterranean.
- 2 Cairo is on the Nile River.
- 3 We didn't have time to visit **the** National Gallery when we were in Washington, D.C.
- **4 The** American southwest is famous for its beautiful deserts and canyons.
- 5 (-) Mount Everest is in the Himalayas.
- 6 The largest inland lake is the Caspian Sea.
- 7 We stayed at **the** Peninsula Hotel while we were in Hong Kong.
- **8** Romeo and Juliet is playing at **the** Globe Theatre.
- 9 Manila is the capital of the Philippines.
- 10 I've always wanted to visit (-) Argentina.

Tell Sts to go back to the main lesson 10B.

EXTRA SUPPORT If you think Sts need more practice, you may want to give them the **Grammar** photocopiable activity at this point.

g Put Sts in pairs, **A** and **B**, preferably face-to-face. Tell them to go to **Communication True or false**, **A** on *p.110*, **B** on *p.114*.

Go through the instructions and make sure Sts know what they have to do.

When Sts have completed their sentences in **a**, check answers using the key below. <u>Don't</u> read out the sentences: just elicit where articles are necessary, and which ones.

Sts A	Sts B
1 The, the, the	1 The, the, –
2 –, the	2 The, the, the
3 The, the, –	3 The, the, the
4 -, the	4 The, the, –
5 The, the, –	5 The, –
6 -,-	6 The, the, –, –
7 -,-	7 –, the, the
8 -, -, -	8 -,-

Now give Sts time to take turns reading their sentences to each other and guessing whether they are true or false. When the activity has finished, you could ask who got the most correct answers in each pair.

Tell Sts to go back to the main lesson 10B.

2 READING understanding context

- a Tell Sts they are going to read about some famous speeches through the ages. Focus on the task and give Sts time to read the introduction and try to figure out the meaning of the highlighted words and phrases. Get Sts to compare with a partner, and then check answers
 - 1 **sound bite** = a short phrase or sentence taken from a longer speech, especially a speech made by a politician, that is considered to be particularly effective or appropriate
- 2 the gift of the gab = the ability to speak easily and to persuade other people with your words

- 3 orator = a person who makes formal speeches in public or is good at public speaking
- 4 wit = the ability to say or write things that are both clever and amusing

EXTRA CHALLENGE Ask Sts what they think are the elements of a good speech.

Help with any vocabulary problems that come up.

b Tell Sts to focus on the eight images, and find out if they know any information about the people. Don't worry if they don't.

Now give Sts time to match the sound bites to the images of the people. They could do this individually or in pairs. Tell them to guess if they don't know.

If Sts worked individually, get them to compare with a partner.

The speeches can be found online, in original and acted versions

c 10.15 You might want to tell Sts that the recording they are going to listen to is a mix of actors and authentic clips. Play the audio for Sts to listen and check.

Check answers.

A Elizabeth I B Abraham Lincoln C Emmeline Pankhurst
D Winston Churchill E John F. Kennedy F Martin Luther
King, Jr. G Nelson Mandela H Barack Obama

10.15

(script in the Student Book on pp.130–131)

(actor) - Elizabeth I A

I know I have the body of a weak and feeble woman, but I have the heart and stomach of a king, and a king of England, too.

(actor) – Abraham Lincoln B

It is rather for us to be here dedicated to the great task remaining before us – that from these honored dead we take increased devotion to that cause for which they gave the last full measure of devotion – that we here highly resolve that these dead shall not have died in vain – that this nation, under God, shall have a new birth of freedom – and that government of the people, by the people, for the people, shall not perish from the Earth. (actor) – Emmeline Pankhurst C

The title of my speech today is *The laws that men have made*. Men politicians are in the habit of talking to women as if there were no laws that affect women. "The fact is," they say, "the home is the place for women. Their interests are the rearing and training of children. These are the things that interest women. Politics have nothing to do with these things, and therefore politics do not concern women."

(original recording) – Winston Churchill D

We shall fight on the beaches, we shall fight on the landing grounds, we shall fight in the fields and in the streets, we shall fight in the hills; we shall never surrender.

(original recording) – John F Kennedy E

And so, my fellow Americans, ask not what your country can do for you; ask what you can do for your country. My fellow citizens of the world, ask not what America will do for you, but what together we can do for the freedom of man.

(original recording) – Martin Luther King F

I have a dream that my four little children will one day live in a nation where they will not be judged by the color of their skin but by the content of their character. I have a dream today!

(original recording) - Nelson Mandela G

I have cherished the ideal of a democratic and free society in which all persons live together in harmony, and, with equal opportunities. It is an ideal which I hope to live for and to achieve. But, if needs be, it is an ideal for which I am prepared to die.

(original recording) - Barack Obama H

For when we have faced down impossible odds, when we've been told we're not ready, or that we shouldn't try, or that we can't, generations of Americans have responded with a simple creed that sums up the spirit of a people. Yes, we can! Yes, we can! Yes, we can!

d Tell Sts they are now going to read a little more information about four of the speeches in **b**. They must complete each one with the name of the person who made it, and the correct sound bite from **b**. Check answers.

EXTRA SUPPORT Before Sts read the four speeches the first time, check whether you need to pre-teach any vocabulary.

- 1 Elizabeth I, A
- 3 Emmeline Pankhurst, C
- 2 Abraham Lincoln, B
- 4 Nelson Mandela, G

Help with any other new vocabulary. Elicit or model the pronunciation of any difficult words.

Now ask Sts if they know in what context the other four people made their speeches.

- H Barack Obama during his presidential campaign in 2008
- **D** Winston Churchill after the D-Day landings in 1941
- **E** John F. Kennedy at his inaugural address in 1961
- F Martin Luther King, Jr. at the end of a march against racial discrimination in 1963
- **e** Focus on the task and questions 1–8, making sure Sts understand all the vocabulary, e.g., *convey*, *applauded*, etc. Give Sts time to answer each question with the speaker's initials. Get Sts to compare with a partner, and then check answers.

1 AL 2 NM 3 QE 4 AL 5 QE 6 EP 7 NM 8 EP

f Put Sts in pairs and get them to discuss the three questions.

Get some feedback from various pairs. If your Sts come from the same country, you could do question 3 as a whole-class activity.

3 LISTENING & SPEAKING identifying dos and don'ts

- **a** Either get Sts to answer the questions in pairs and get feedback, or do them as a whole-class activity and elicit Sts' experiences. If you have a story of your own, tell it to the class.
- **b** Do this as a whole-class activity.

You shouldn't use too many slides when doing a PowerPoint presentation.

c 10.16 Focus on the task. Tell Sts that Lynne Parker is the founder of an organization that helps women perform, write, and do business. In particular, she provides coaching for women who want to improve their public speaking skills.

Give Sts time to read tips 1–6. Play the audio once the whole way through for Sts to listen and fill in the blanks. Get Sts to compare with a partner, and then check answers.

EXTRA SUPPORT Read through the script and decide if you need to pre-teach any new vocabulary before Sts listen.

1 yourself 2 type out your talk 3 eye contact 4 Rehearse, rehearse, rehearse 5 sound bites 6 other speakers

10.16

(script in the Student Book on p.131)

H = host, L = Lynne Parker, A = Anya Edwards

- H Welcome to today's program. Our topic today is public speaking. Public speaking is right up there at the top of what most people say they're most afraid of. There is even a name for it glossophobia. But hopefully after this program, you will feel a lot more confident if you do have to make a speech or give a presentation.
 - First, we have Lynne Parker, an expert in the art of public speaking, who's going to tell us some of her dos and don'ts. Then after that, we're going to talk to Anya Edwards from Chile. Anya was a finalist in last year's English Speaking Union International public speaking competition. Lynne, I believe you have six key tips for us, is that right?
- L Yes, that's right. My first tip, and maybe the most important one, is be yourself. This applies both to how you speak, and to what you actually do on the stage, whether that's standing up, sitting down, or moving about. Do what you feel comfortable with. The only don't regarding how you are onstage, I'd say, is try not to continually walk up and down, because this tends to distract people from what you're saying.
- H Yes, I find that distracting, actually.
- L Second, if you're using PowerPoint, don't just type out your talk. You want people to listen to what you're saying, not to read ahead. Slides are best for illustrating your talk or for drawing attention to a point. Pictures are often better than words, but if you use words, do keep it short. And do remember the 10-20-30 rule. Do you know what that is?
- H Uh...no, do tell us.
- L The 10-20-30 rule is that the ideal presentation should have 10 slides, last 20 minutes, and never have a font size on the slides that's less than 30 points.
- H Ah, great, that's an easy one to remember. And tip number 3?
- Maintain eye contact with your audience, whether it's to 500 people in a room, or 20 people in a classroom or around a table. Don't spend the whole talk looking at your notes or slides.
- H How can you maintain eye contact with 500 people?
- L Well, you can't with all of them, of course, but a good technique is to scan the audience occasionally from side to side and front to back, to give the impression you're talking to everyone.
- H Number 4?
- L Rehearse, rehearse, rehearse. In front of a mirror, or even better, video yourself. It will make you aware of how you use your hands and body, and even what clothes look right.
- H Number 5?
- L Include a couple of good sound bites. Whenever you hear something good, write it down because you might be able to use it later.
- **H** So, sound bites, rather than stories or examples?
- L Well, no, not instead of a good story or example can also help to illustrate a situation, or help people to remember the point you were making. Just don't make it too long, and if you're telling a little story, remember good stories have a beginning, a middle, and an end.
- H And your last point?
- L Listen to other speakers. There are lots of good resources online, such as TED talks and The Moth, which is a great storytelling website. Also, listen to people talking when you're out and about, for example traveling on public transportation or in line at the supermarket. You never know what witty remarks or good stories you might pick up along the way.
- H Thank you very much, Lynne.
- **d** Focus on the chart and tell Sts that they are going to listen to Lynne again and this time, for each tip, they must write any more information that she mentions. Point out to Sts that tips 2, 4, and 6 don't have any more information for *Don'ts*.

Play the audio, pausing after each tip to give Sts time to

Get Sts to compare with a partner, and then check answers.

	Dos	Don'ts
Tip 1	Do what you feel comfortable with.	Don't continually walk up and down.
Tip 2	Do keep it short. Do remember the 10–20–30 rule.	-
Tip 3	Do occasionally scan from side to side and front to back.	Don't spend the whole time looking at your slides or notes.
Tip 4	Do use a mirror or video yourself.	-
Tip 5	Do write down anything you hear. Do make sure a story has a beginning, middle, and end.	Don't make it too long.
Tip 6	Do use online resources. Do listen to people when you're out and about.	-

EXTRA SUPPORT If there's time, you could get Sts to listen again with the script on p.131, so they can see exactly what they understood / didn't understand. Translate / Explain any new words or phrases.

e 10.17 Tell Sts that they are now going to listen to Part 2 of the interview. Remind Sts that the host introduced Anya at the beginning of Part 1.

Play the audio once the whole way through for Sts to listen and answer the question.

Check the answer.

EXTRA SUPPORT Read through the script and decide if you need to pre-teach any new vocabulary before Sts listen.

She agrees with Lynne's Tip 1, "Be yourself."

10.17

(script in the Student Book on p.131)

- **H** And now we have Anya on the line, from Chile.
- H Anya, you took part in the competition last year, is that right?
- A Yes.
- H Can you tell us a little about it?
- A Well, it's open to people from any country between the ages of 16 and 18. First, you compete at home, so for me, in Chile, and then the international finals take place in London.
- H What exactly did you have to do there?
- A So you have to give two speeches. The first one is a prepared speech that is a maximum of five minutes on a subject that they give you - that year for me it was on the role of education. And then after your speech, you have to answer questions for three to four minutes. And then the second speech, and this was definitely the scariest, was the impromptu speech. You are given three subjects to choose from which you've never seen before, and then 15 minutes to choose one and prepare a speech of 3 minutes.
- H What did you choose?
- A I chose the title "To be grown up is a state of mind."
- H Were you nervous?

- A I was nervous, very nervous. But then I've never not been nervous before speaking in front of an audience. I've done a lot of drama, of acting, and that's taught me that nerves are good because you can learn to channel them into a better performance.
- **H** How is public speaking different from acting?
- A Well, in many ways they're similar, because you need many of the same qualities: to be able to stand in front of an audience confidently and speak clearly, to be convincing. But I'd say that public speaking is harder because you can't rely on anyone else. If you miss a line, there won't be someone next to you to give you your cue, and you're the main focus of attention 100% of the time.
- H And what did you learn from the experience?
- A I think it was one of the most useful skills I've ever learned, and that any person can have because if you've learned to do it well, and practiced, it means that you'll never ever have to worry about standing up and speaking in front of other people.
- **H** What tips would you give to someone about writing a speech?
- A Well, for writing a speech, I'd say to start by talking about the topic out loud and record whatever comes into your head on your phone. Then listen back to it and start by ordering your ideas on paper. And if you think the subject you have to talk about is a bit dry, try to come up with some anecdotes to illustrate it. Also, use plain, simple language. Vocabulary that's too complicated puts people off.
- H And to deliver it?
- A lagree entirely with Lynne about being authentic, about being yourself. If you want your speech to be effective, people need to believe what you say, and in order to convince them, you need to be convinced yourself.
- **f** Tell Sts they are going to listen to the audio again and this time they need to answer multiple-choice questions 1–6. Give Sts time to read the questions and options. Play the audio again, pausing after Anya has answered a question, to give Sts time to choose the best option. Check answers.

1 b 2 a 3 b 4 c 5 b 6 a

EXTRA SUPPORT If there's time, you could get Sts to listen again with the script on p.131, so they can see exactly what they understood / didn't understand. Translate / Explain any new words or phrases.

g Do this as a whole-class activity, or put Sts in pairs and then get some feedback.

4 VOCABULARY collocation: word pairs

- a Focus on the Word pairs box and go through it with the class.
 - Focus on the questions and elicit the equivalent expressions in the Sts'L1, and ask them which order the words come in.
- **b** Focus on the instructions. Do one with the class. Ask Sts which word (from box B) often goes with backwards (in box A), and elicit forwards. Then ask Sts if we say backwards and forwards or forwards and backwards, and elicit that it is the former. Elicit / Explain that in these word pairs and is usually pronounced /ən/. Sts then continue matching the pairs. Don't check
 - answers yet.

EXTRA SUPPORT Get Sts to do **b** and then **c** in pairs.

c Focus on the task and get Sts to do it individually or in pairs. Sts should know most of these or be able to guess them.

d 10.18 Play the audio for Sts to listen and check their answers to **b** and **c**. Check answers.

10.18

b

backwards and forwards, cause and effect, forgive and forget, health and safety, live and learn, thunder and lightning, pros and cons, peace and quiet, supply and demand, short and sweet

right or wrong, now or never, more or less, sooner or later, all or nothing, once or twice, dead or alive, rain or shine

EXTRA SUPPORT Get Sts to practice saying the phrases. You could use the audio to do this.

EXTRAIDEA Put Sts in pairs and get them to test each other by saying the first word from each pair for their partner to complete the expression, e.g.:

- A (book open) Backwards...
- **B** (book closed) ...and forwards.

Make sure they switch roles.

 Tell Sts that they are now going to look at some more word pairs that are idioms. Focus on the task and give Sts time to match the idioms to their meanings.
 Check answers and make sure Sts are clear about the meaning of these idioms.

1 C 2 G 3 E 4 H 5 A 6 B 7 D 8 F

f This exercise recycles some of the expressions Sts have just learned. Focus on the sentences and give Sts time to complete them.

Check answers. You might want to point out that *now and* then and on and off are close synonyms for now and again (item 2).

- 1 odds and ends 2 now and again 3 wait and see
- 4 safe and sound 5 by and large 6 law and order
- 7 sick and tired 8 touch and go

EXTRAIDEA This activity could be done in pairs or small groups as a timed race.

EXTRA CHALLENGE Tell Sts to cover sentences 1–8 in **e**, and call out in random order the phrases in A–H, to prompt the highlighted idiom. Alternatively, Sts could do this in pairs.

5 PRONUNCIATION & SPEAKING pausing and sentence stress

a **10.19** Focus on the instructions and elicit / explain that a *chunk* is a reasonable amount of something, e.g., *a chunk of cheese*. In this case, it refers to a section / a few sentences of a speech. Highlight that there will always be a pause after periods and commas, but that there are sometimes more pauses, which help the listener to follow what is being said. Point out the first pause, which has already been marked.

Play the audio once the whole way through for Sts just to listen. Then play it again and get Sts to mark the pauses. Get Sts to compare with a partner, and then play the audio again. Check answers.

Good afternoon everyone / and thank you for coming. / I'm going to talk to you today about one of my hobbies, / baking. / I've loved baking since I was a child. / My grandmother taught me to make simple cookies and cakes / and later, / when I was a teenager, / I watched a lot of TV shows and online videos / to learn how to make more complicated ones. / What I like about baking / is that it's very creative / and it makes other people happy.

10.19

See text in the Student Book on p.103

b Get Sts in pairs to practice reading the speech in **a**, making the correct pauses and trying to get a good rhythm. You might want to explain that the content of this example talk is relatively easy, and on a familiar topic, because the focus of this activity is less about what you say and more about improving the way you deliver a talk.

EXTRA SUPPORT Play the audio again and get Sts to listen and repeat at the same time. Then put them in pairs to practice again.

EXTRA CHALLENGE After doing the activity, elicit what else this speaker might go on to say in her speech.

- c Focus on the instructions. You could elicit / suggest some other topics, e.g., a famous person you admire, the good or bad side of your job / major, a sport you play, etc. Set a time limit for Sts to prepare their presentation, and monitor and help with vocabulary. Encourage Sts to make a plan and write notes, rather than writing the presentation out in full. Remind them to think about some of the tips they listened to earlier in the lesson.
- If you know that some of your Sts will be nervous about giving a presentation, tell them now that they won't be doing it in front of the whole class, but in small groups.

EXTRA SUPPORT Less confident / proficient Sts might want to write up their presentation at home and practice it before doing the presentation in the following class.

EXTRA CHALLENGE Get Sts to look back through Files 1–9 and choose a topic for their presentation that relates to one of the topics they have covered in the course.

d Now put Sts in small groups of three or four to give the presentations to each other. Remind them of the question-and-answer session after each presentation; while they are listening, they should write down at least one question to ask the speaker after the presentation is over.

Try to listen to as many Sts as possible and to give positive feedback to the whole class because this may be one of the most challenging speaking activities that they have done.

EXTRAIDEA If you have a video camera, you could film some or all of the presentations to show later, provided Sts feel comfortable with this.

6 VIDEO LISTENING

a Tell Sts they are going to watch a short video about powerful speeches, in particular Barack Obama's skills as a speechmaker. Give Sts time to read the two questions. Play the video once the whole way through for Sts to listen. Check answers. **EXTRA SUPPORT** Read through the script and decide if you need to pre-teach any new vocabulary before Sts watch the

Sarah's first impression of Barack Obama was surprise that this little-known politician was such a great public speaker ("Who is this guy?")

In Sarah's opinion, Barack Obama is an effective public speaker because he makes you feel like he's talking to you personally.

Powerful speeches

- N = Narrator, S = Sarah, O = Obama
- N In 2004, a little known senator from Chicago gave a speech at the Democratic National Convention.
- 0 My parents shared not only an improbable love, they shared an abiding faith in the possibilities of this nation...I stand here knowing that my story is part of the larger American story...and in no other country on earth is my story even possible.
- N His name was Barack Obama. Four years later he was president. (Congratulations, Mr President.)
- His story seems almost unbelievable, so how did he do it? Sarah Finch, an actor, director and speech coach, weighs in.
- 5 The first time I saw Obama was during his 2004 keynote speech at the Democratic National Convention. My first impression was: "Who is this guy?"
- N American leaders have a long history of giving great speeches. Sometimes the speeches become as famous as the presidents that made them.
 - [Roosevelt] So first all, let me assert my firm belief that the only thing we have to fear is fear itself.
 - [Kennedy] And so, my fellow Americans, ask not what your country can do for you; ask what you can do for your country! [Reagan] The future doesn't belong to the fainthearted, it belongs to the brave.
- N But in the age of the internet and social media, many thought the art of public speaking was dead. Obama proved them wrong.
- 0 Yes, we can!
- N So what is it about Obama's speeches that worked so well? He was a "new hope," but his public speaking techniques were very old...going back all the way to the times of the Ancient Greeks and Romans! Let's take a look at just a few of them. First off, Obama was a great storyteller.
- 5 Obama is great at making you feel he's talking to you personally.
- O Tonight is a particular honor for me because, let's face it, my presence on this stage is pretty unlikely. My father was a foreign student, born and raised in a small village in Kenya. He grew up herding goats, went to school in a tin-roof shack. His father, my grandfather, was a cook, a domestic servant to the British...
- In his 2004 keynote speech he told the story of his family, but he made it the story of the nation, about succeeding against the odds, about the impossible becoming possible.
- N Secondly, Obama uses his hands a lot when he's speaking.
- Obama "talks with his hands." He uses his hands to reinforce what he's saying.
- It is that fundamental belief I am my brother's keeper, I am my sisters' keeper – that makes this country work.
- Number three: the rule of three, or "tricolon." Cicero, the Roman statesman, used this technique a lot, and so did President Obama. It means giving three examples, or making points or statements in three simple clauses. Why three? It's the simplest pattern we can recognize, and the human mind loves patterns. The rule of three makes an argument sound more complete, more convincing, and more memorable.
- 5 In public speaking, three is the magic number. He used this a lot in his farewell address.
- We remain the wealthiest, the most powerful, and the most respected nation on earth.
- N And when three is not enough, even more repetition can be powerful too. The Greeks called this "anaphora."

- Over the course of these eight years, I've seen the hopeful faces of young graduates and our newest military officers. I've seen our scientists help a paralyzed man regain his sense of touch. I've seen Wounded Warriors, who at points were given up for dead, walk again. I've seen our doctors and volunteers rebuild after earthquakes and stop pandemics in their tracks.
- N Great words inspire great things, bring people together, and help people and communities through hard times. Peggy Noonan, President Reagan's speech writer, once wrote: "When big, serious, thoughtful things must be said, then big, serious, thoughtful speeches must be given."
- Thank you. God bless you.
- N Obama knew that, and so too will the great leaders of the future.
- **b** Focus on the task and give Sts time to read sentences 1-10.

Play the video again for Sts to watch and fill in the blanks. Get Sts to compare with a partner, and then play the video again if necessary.

Check answers.

EXTRA SUPPORT You could get Sts to compare their answers with a partner before the second playing of the video.

- 1 senator, Chicago 2 long history 3 fear, fear itself
- 4 internet, social media 5 ancient Greeks, Romans
- 6 tell, story 7 talk, hands 8 three examples 9 I've seen
- 10 people together

EXTRA SUPPORT You could get Sts to watch the video again with subtitles, so they can see exactly what they understood / didn't understand. Translate / Explain any new words or phrases.

c Do this as a whole-class activity.

EXTRA IDEA After doing the **Review and Check** lesson, you could give Sts one or all of the final three photocopiable activities (Grammar, Communicative, and Vocabulary), which include questions to review all the grammar points and vocabulary they studied in this level.

9&10 Review and Check

For instructions on how to use these pages, see p.41.

More materials

For teachers

Teacher Resource Center

Video Can you understand these people? 9&10 Quick Test 10

File 10 Test

Progress Test Files 6-10

End-of-course Test

For students

Online Practice Check your progress

GRAMMAR

1 b 2 c 3 a 4 c 5 b 6 a 7 c 8 a 9 c 10 c 11 b 12 a 13 a 14 b 15 a

VOCABULARY

- a 1 genetics2 scientific3 neighborhood4 Ioneliness5 death
- **b** 1 overpopulated 2 mispronounced 3 multinational
- 4 autobiography 5 underpaid
- c 1 loss 2 set up 3 leader 4 launch 5 branches
- 6 business 7 rise 8 side 9 carry 10 quinea
- d 1 quiet 2 sound 3 later 4 order 5 never

PRONUNCIATION

- a
 1 populate /eɪ/ 2 government /ʌ/ 3 research /ər/
- 4 decision /3/ 5 though /ð/
- h
- 1 biological 2 physicist 3 multicultural 4 increase
- 5 manu<u>fac</u>ture

CAN YOU understand this text?

- **a** Because he considered it the best he'd ever heard and because it became iconic and recognizably his own.
- **b 1** a **2** c **3** b **4** c

CAN YOU understand these people?

1 c 2 b 3 b 4 b

10.20

1

I = interviewer, T = Thomas

- I Are there any brands that you think have a really good logo or slogan?
- I think, you know, one, the one that sticks out to me the most is the Nike swoosh. Uh, you know the, I've sort of been fascinated by that and the whole progression of the company over the years. I, I find them to be one of the strongest brands. I think, uh, American icons like Coca-Cola – that's a great brand name. Disney, that's a great brand.

- I Does it make you want to buy the products?
- You know, I will say I am loyal to those products. I think each one brings a little different thing to it. When I think of, you know, Disney, I think about customer service. When I think about Coca-Cola, I think about the quality of their product. Nike, Nike, I think about their, sort of, um, cutting edge marketing campaigns, and they've got a product that is, sort of, backs it up, too.
- I Are there any advertisements that make you not want to buy the product?
- T I tend to dislike, uh, car ads that are on the radio. I don't mind them on television, but on ads, I, uh, I tend to want to turn them off. I don't think I'm not going to buy a car, but I don't like listening to the ads, that's for sure.

2 I = interviewer, D = Devika

- I What's your favorite city?
- My favorite city would have to be Rome. I love Italy and I've spent a lot of time there. And Rome doesn't bore me, even if I go there several times.
- Why do you like it?
- I love the food in Rome, I love the sights. The people are so friendly and no matter what time of year, in winter or summer, there's lots going on.
- Do you think cities will be different in the future?
- D Ooh, that's a difficult question. I think some cities which are already quite wealthy and have a lot of modern aspects to them, such as New York or London, might become more efficient. I hope they do. But I can imagine lots of cities around the world that aren't so wealthy, or have, um, more kind of commercial centers to not be too different. Even in maybe twenty years' time.

I = interviewer, S = Sean

3

- I Do you think it's more important to study science than arts?
- I think it's much more important to study science. Um, art is very important, but right now with climate change and just everything that's going wrong in the world I feel like we should put some of the um arts aside until we get everything figured out and then worry about the arts afterwards when we have time.
- I Which scientific subjects do you think have taught you something useful?
- 5 Uh, environmental science, uh ecology, and uh sustainability. Definitely all three of those combined just because they're putting together everything that... just the environment and how we interact with it and what we're doing to it.
- What would you most like scientists to discover in the future?
- 5 Um, I would most like scientists to discover a way to reverse uh climate change and the... just... how to combat ah the rising levels of CO2 and just uh greenhouse gases.

I = interviewer, S = Sophie

- I Have you ever given a presentation?
- S Yes.
- I Where and when?
- S It was at my university. It was part of an exam, we had to give a PowerPoint presentation to a group of people and some examiners.
- How did you feel?
- S Not great. It was not enjoyable.
- I Was it a success?
- I passed. Success in some way, yeah.

Photocopiable activities

Overview







- There is a Grammar activity for each main (A and B) lesson of the Student Book. There is also an introductory worksheet.
- There is a **Communicative activity** for each main (A and B) lesson of the Student Book.
- There is a **Vocabulary activity** for each section of the Vocabulary Bank in the Student Book.

The photocopiable material is also available on the **Teacher Resource Center** (TRC) and the **Classroom Presentation Tool** (CPT), allowing you to display the worksheets on an interactive whiteboard or projector. This will make it easier to set up and demonstrate the activities, and show answers.

Using extra activities in mixed ability classes

Some teachers have classes with a very wide range of levels, and where some Sts finish Student Book activities much more quickly than others. You could give these fast finishers a photocopiable activity (**Grammar, Vocabulary,** or **Communicative**) while you help the slower Sts. Alternatively, some teachers might want to give faster Sts extra oral practice with a communicative activity while slower Sts consolidate their knowledge with an extra grammar activity.

Tips for using Grammar activities

- Use the **Grammar Introduction** worksheet as a diagnostic test for your class.
- The grammar activities are designed to give Sts extra practice in the main grammar points from each lesson. How you use these activities depends on the needs of your Sts and the time available. They can be used in the lesson if you think all of your class would benefit from the extra practice or you could assign them as homework for some or all of your Sts.
- Before using the worksheets in class, check for any vocabulary that may be either new or difficult for your Sts.
- All of the activities start with a writing stage. If you use the activities in class, get Sts to work individually or in pairs. Allow Sts to compare before checking answers.
- If Sts are having trouble with any of the activities, make sure they refer to the relevant **Grammar Bank** in the Student Book.
- All of the activities have an **Activation** section. Some of them have a task that gets Sts to cover the sentences and test their memory. If you are using the activities in class, Sts can work in pairs and test their partner. If you assign them for homework, encourage Sts to use this stage to test themselves. Alternatively, you could assign the

- main activity for homework and then get Sts to do the **Activation** at the beginning of the next class.
- Make sure that Sts keep their worksheets and that they review any difficult areas regularly. Encourage them to go back to activities and cover and test themselves.

Tips for using Communicative activities

- Before using the worksheets in class, check for any vocabulary that may be either new or difficult for your Sts.
- We have suggested the ideal number of copies for each activity. However, you can often manage with fewer, e.g., one worksheet per pair instead of one per student.
- When Sts are working in pairs, if possible, get them to sit face-to-face. This will encourage them to really talk to each other and also means they can't see each other's worksheet.
- If your class doesn't divide into pairs or groups, take part yourself, get two Sts to share one role, or get one student to monitor, help, and correct.
- If some Sts finish early, they can switch roles and do the activity again, or you could get them to write some of the sentences from the activity.

Tips for using Vocabulary activities

- These worksheets are intended to recycle and consolidate Sts' understanding of the vocabulary in the Student Book Vocabulary Banks. As such, we suggest not using them directly after doing these exercises. Instead, get Sts to do them in a subsequent lesson.
- If Sts are having trouble with any of the activities, make sure they refer to the relevant **Vocabulary Bank** page.
- You could ask Sts to check their answers by referring to the relevant Student Book Vocabulary Bank.
- All the activities are suitable for use in class. However, you may wish to assign some of the tasks for homework.
- Most of the vocabulary worksheets have an **Activation** task and this can be treated in a similar way to the grammar ones.
- Make sure that Sts keep their worksheets and that they review any difficult areas regularly. Encourage them to go back to activities and cover and test themselves.

Customizable worksheets

There are customizable versions of some of the **Grammar**, **Communicative**, and **Vocabulary** activities on the **Teacher Resource Center**. These allow you to adapt the material to make it more applicable and/or relevant to your Sts. For instance, you could:

- change some of the names to the names of Sts in your class.
- change place names to ones that are more relevant and/or familiar to your Sts.
- change items of grammar or vocabulary to focus on the needs and interests of your Sts and/or adapt the level of challenge.
- reduce the number of items if you are short on time.



Grammar activity answers

Introduction What do you remember?

- 2 decided to move 3 is five / five years old 4 who are
- 5 the oldest / eldest child 6 He used to be 7 in charge of
- 8 to meet / in order to meet 9 I've been learning 10 went to
- 11 as a waitress 12 very hard work / a very hard job
- 13 had improved 14 to be able to speak 15 good at reading
- 16 is good enough 17 have very little 18 I'd learn

1A question formation

- a 1 paid for 2 who that woman is 3 are they going, long are they (going) for 4 did, did she leave 5 Have you seen, who made, What happened
- b 2 it's going to rain this afternoon 3 if / whether Thomas has arrived yet 4 how much it'll cost to repair the roof
 5 if / whether I have to pay to park here 6 why you left your
 - last job **7** what time the library closes **8** if / whether Susan's flight took off on time

1B auxiliary verbs

- a 2 do 3 isn't 4 Have 5 aren't 6 do 7 ls 8 will
- b 2 am 3 are 4 do/did 5 Did 6 did 7 Couldn't 8 do 9 can't

2A present perfect simple and continuous

- a 2 've been 3 haven't I seen 4 've come
 - 5 Have you forgotten 6 've been drinking
 - 7 haven't been talking 8 has your throat been hurting
 - 9 's been 10 haven't been able 11 've had
- 12 've been taking 13 haven't made 14 've just bought
- **b 2** Have you ever been injured **3** have you been coming
- 4 have you missed 5 have you been living / have you lived
 - 6 Have you ever studied

2B using adjectives as nouns, adjective order

- a 2 The French 3 homeless people 4 Japanese girl 5 🗸
 - 6 The Spanish 7 the poor 8 ✓ 9 The Chinese 10 The young
- **b 2** blue denim **3** awful loud **4** big dark **5** long black silk
 - 6 beautiful old wooden 7 small black leather
 - 8 delicious Thai 9 short curly brown 10 new striped

3A narrative tenses: simple past, past continuous, past perfect, past perfect continuous

- a 2 hadn't noticed, had stopped
 2 had been (carefully) saving, had been concentrating, had been watching, had (only) been looking
 3 was leaving, was happening, were looking
- **b 2** asked **3** mentioned **4** had been looking
 - 5 had accused / accused 6 had searched / searched 7 made
 - 8 had said 9 jumped up 10 made 11 had never seen
 - 12 drove 13 parked 14 had taken place 15 came
 - 16 started 17 had never stolen 18 made 19 found
 - 20 had stopped 21 were watching

3B the position of adverbs and adverbial phrases

- a 2 do you really mean that; were absolutely awful
 - 3 England played well
 - 4 Unfortunately, the Clippers never play well
 - 5 were incredibly lucky
 - 6 do you ever have
 - 7 To be honest, they were very lucky

- 8 were extremely lucky
- **9 Personally**, I thought both teams played **badly**; the Clippers were **a little bit** better, **especially** in the second half
- 10 in Boston next, so let's see how they do there
- **b 2** slowly **3** quickly **4** earlier that day **5** obviously
 - $\textbf{6} \ \text{actually} \quad \textbf{7} \ \text{angrily} \quad \textbf{8} \ \text{a little} \quad \textbf{9} \ \text{badly} \quad \textbf{10} \ \text{incredibly}$
 - 11 here 12 always 13 well 14 naturally
 - 15 in half an hour

4A future perfect and future continuous

- a 1 won't be thinking
 - 2 'll (still) be working; 'll have been promoted
 - 3 will have left
 - 4 won't be using
 - 5 won't have gone; 'll (still) be watching
 - 6 'll have graduated; 'll be looking for
 - 7 won't have had
 - 8 Will (you) be coming
 - 9 Will (you) be picking me up
- 10 will (they) have visited
- 11 'll have finished; 'll be celebrating
- 12 won't have saved

4B zero and first conditionals, future time

2 a and b 3 a 4 b 5 b and c 6 c 7 a and c 8 a and b 9 a 10 c 11 b 12 a and c 13 b and c 14 a and b 15 c

5A unreal conditionals

- a 2 'd put; would have tasted / would taste
 - 3 found: be
 - 4 wouldn't have gotten; 'd taken
 - 5 were; wouldn't swim
 - 6 wouldn't have left; hadn't fallen
 - 7 hadn't used; wouldn't have found
 - 8 'd buy; could
- 9 would have gone; hadn't been
- 10 didn't spend; could
- 11 would have bought; 'd known
- 12 wouldn't be; practiced

5B wish for present / future, wish for past regrets

- a 2 was / were 3 could 4 didn't have to 5 wouldn't sing
- 6 would stop 7 wouldn't make 8 would call
- **b 2** They wish they'd put on **3** He wishes he hadn't broken up
 - 4 We wish we'd bought 5 I wish I hadn't eaten
- 6 She wishes she hadn't dyed 7 We wish we hadn't thrown away
- 8 | wish | hadn't had

6A used to, be used to, get used to

- a 2 get used to 3 usually 4 was used to being able
 - 5 used to be 6 usually go
- **b 2** 'm used to **3** get used to **4** used to **5** usually
 - 6 get used to 7 'm used to 8 get used to 9 get used to 10 used to
- c 2 being 3 seeing 4 get up 5 eating

6B gerunds and infinitives

- 2 watch 3 go out 4 to take 5 not stay 6 working
 7 to wear 8 live 9 laughing 10 to finish 11 going
 12 not to tell 13 work 14 to study 15 to help 16 waiting
- 17 to park 18 speaking 19 getting up / to get up
- 20 not come 21 spending 22 to give 24 not to be
- 25 changing 26 meeting 27 arriving 28 to review
- 29 to tell 30 turning

7A past modals

- a 2 might have broken 3 must have left 4 must have put
 5 can't / couldn't have drunk 6 might not have seen 7 must have worked 8 can't / couldn't have finished 9 might not have been able to get / might not have got 10 must have turned off
- b 2 shouldn't have used 3 shouldn't have broken up
 4 should have come 5 should have waited 6 should have kept 7 should have told 8 shouldn't have bought

7B verbs of the senses

a 2 smells 3 smells as if (like) 4 smells like 5 feels
6 feels like 7 feels as if (like) 8 feels 9 tastes
10 tastes like 11 tastes as if (like) 12 tastes 13 look as if (like)
14 look 15 look as if (like) 16 look 17 look like 18 look
19 sounds 20 sounds 21 sounds as if (like) 22 sound like

8A the passive (all forms); have something done; it is said that..., he is thought to..., etc.

- a 2 is thought that 3 is said to 4 are understood to5 is expected that 6 are thought to
- b 2 to have my wallet stolen 3 'm having /'m going to have a tooth filled 4 had your heart broken 5 have your eyes tested 6 do you have your car serviced 7 are having a swimming pool built 8 haven't had my hair cut 9 having my photo taken 10 had our house burglarized 11 has his shopping delivered 12 've had our car broken into

8B reporting verbs

- a 1 to give 2 to come 3 having / having had
 - 4 not going / not having gone 5 to tell; breaking
 - 6 going 7 not to leave 8 making
- b 2 promised to clean 3 apologized (for) forgetting 4 advised (me) to keep 5 suggested trying 6 admitted eating
 7 invited (me) to come 8 blamed (me for) losing

9A clauses of contrast and purpose

- a 2 j 3 h 4 i 5 f 6 e 7 a 8 c 9 d 10 b
- **b 2** A lot of companies have reduced staff numbers in order to save money.
 - 3 Despite the long flight / Despite the fact the flight was long, she felt great when she arrived in New York.
 - 4 Nick didn't tell Louisa the truth so as not to hurt her feelings.
 - **5** I bought the shoes even though they were ridiculously expensive.
 - **6** The company has a big market share in spite of doing very little advertising / in spite of the fact that they do very little advertising.
 - 7 They had to leave the hotel early so that they wouldn't miss their train.
 - 8 She didn't get the job, though she was a strong candidate. / She didn't get the job. She was a strong candidate, though.

9B uncountable and plural nouns

- 2 look 3 is 4 shorts 5 a piece of 6 is
- 7 some belongings 8 isn't 9 behavior 10 staff
- 11 some 12 advice 13 some 14 some 15 the
- 16 those 17 homework 18 trash

10A quantifiers: all, every, both, etc.

- a 1 every
 - 2 all of the research; all of it
 - 3 everything
 - 4 all day; any
 - 5 They all passed.
 - 6 Most of
 - 7 either of them; both
 - 8 nor; Both; neither of them
- **b 2** Neither **3** Every **4** All **5** Most of **6** no **7** anyone
 - 8 Most 9 all 10 both 11 every 12 None of

10B articles

```
2 the 3 - 4 an 5 the 6 The 7 the 8 - 9 The

10 - 11 - 12 an 13 The 14 the 15 the 16 a 17 The

18 - 19 - 20 - 21 - 22 the 23 the 24 - 25 the

26 the 27 - 28 a 29 - 30 the 31 the 32 the 33 -

34 the 35 - 36 the 37 the
```

Review Grammar auction

Instructions

Sts review the main grammar points of the book by playing a game where, in pairs, they have to bid to try to "buy" correct sentences. Copy one sheet per pair.

- Put Sts in pairs. Give each pair the list of 20 sentences. Elicit what an auction is = a public sale where things are sold to the person who offers the most money. Explain that Sts have 1,000 dollars (or euros, depending on which currency they are most familiar with). They have a list of sentences, some of which are correct and some incorrect. They bid to "buy" as many correct sentences as they can. Bids start at 50, the next bid is 100, then 150, etc. Sts must record on their sheet how much they have spent on a sentence, in order to calculate how much money they have left. The pair that buys the most correct sentences is the winner.
- Start with the first sentence and invite bids. Make the activity more fun by using typical language of an auctioneer, e.g., How much would you bid for this fantastic sentence: 50 dollars, 100? Do I hear 150? Going, going, gone to Marc and Andrea for 150 dollars.
- When you have "sold" all the sentences, go through each one eliciting whether it is correct or not, and what the mistake is. Then find out who bought the most correct sentences.
- 1 🗸
- 2 X Her name's Hannah, isn't it?
- 3 🗸
- 4 X She has **beautiful** long dark hair.
- 5 🗸
- **6** X I like classical music **very much**.
- 7 🗸
- 8 🗸
- 9 $\,$ X I would have enjoyed the movie more if it hadn't had subtitles.
- 10 X I wish I had more free time! / I wish I could have more free time!
- 11 🗸
- 12 🗸
- 13 X He can't have seen you or he would have said hello.
- 14 X It looks like / as if it's going to rain.
- **15 X** The missing man is thought **to be** from Philadelphia.
- 16 🗸
- 17 X Lily is going to the hospital this afternoon to visit her husband.
- **18** $\boldsymbol{\mathsf{X}}$ I need to buy some new **furniture** for my living room.
- 19 🗸
- **20** X The man was sent **to prison** for ten years.

INTRODUCTION GRAMMAR What do you remember?

Read about Beata. Then correct the **bold** phrases 1–18.

y name's Beata and I'm from Buenos Aires in Argentina. I was born there and ¹I have lived there until I was 14. Then my family ²decided move to Córdoba, and that's where I live now.

I'm divorced and I have a son named Filip, who ³ is five years. He spends weekdays with me and weekends with his father. I have two brothers, ⁴which are both studying at university. I am ⁵the older child in the family. My mother works in a bank and my father is retired. ⁶He use to be a business consultant.

I work for a big clothing company. I am ⁷ on charge of foreign suppliers, which means that I have to use English when I talk to them on the phone, and sometimes I travel to other countries such as Morocco and Turkey ⁸ for to meet suppliers.



⁹I am learning English for about nine years. I studied it at school, and then after I left school, I spent eight weeks in Canada. During the day, I ¹⁰was going to English classes, and in the evening, I worked ¹¹like a waitress in a restaurant. It was ¹²a very hard work. When I came home, my English ¹³has improved a lot, but that was a few years ago and I've forgotten a lot since then. My main goal this year is ¹⁴to be able speak more fluently and to improve my writing. I think I'm pretty ¹⁵good at read in English. As soon as my level of English ¹⁶will be good enough, I'll take the IELTS exam.

I ¹⁷**have very few** free time, but when I can, I go horse riding. If I had more time, ¹⁸**I'll learn** another language, maybe French or German.

1 I lived there	10
2	11
3	12
4	13
5	14
6	15
7	16
8	17
9	18

ACTIVATION

Write a similar text about yourself, in five paragraphs. Include the following information:

- where you live
- your family
- what you do
- how long you've been learning English and why
- what you do in your free time

1A GRAMMAR question formation

a Complete the questions.



1	A	I don't like her dress.	4	A	Who Tony come with?
	В	What <u>don't you like</u> about it?		В	Nobody. He came on his own. His girlfriend
	A	The style. I think it's awful.			left him last month.
	В	It must have cost a fortune though.		A	Why him?
	A	Yes. Who it?		В	I think she met someone else.
	В	Her grandparents paid for it. It was a wedding present.	5	A	the wedding cake yet?
2	A	Do you know		В	Yes, I have. It looks fantastic! Do you know it?
	В	That woman there? I think she's Claire's cousin.		A	Matt's aunt. Apparently, that's the second cake she made.
	A	Her hairstyle is very old-fashioned!		В	Oh, really? to the first
3		Where on their honeymoon? On an African safari, I think.			one? She dropped it! Oh, no! What a shame!
	A	How going?			
	В	Three weeks!			

b Change the direct questions to indirect questions.

1	"What's the wi-fi password?"	"Do you remember what the wi-fi password is?"	
2	"Is it going to rain this afternoon?"	"Do you think	?"
3	"Has Thomas arrived yet?"	"Do you know	?"
4	"How much will it cost to repair the roof?"	"Can you tell me	?"
5	"Do I have to pay to park here?"	"Could you tell me	?"
6	"Why did you leave your last job?"	"Would you mind telling me	?"
7	"What time does the library close?"	"Do you know	?"
8	"Did Susan's flight take off on time?"	"Do you have any idea	?"

ACTIVATION

Work with a partner. Write two direct and two indirect questions to find out something you don't know about your partner. Ask for more information.

1B GRAMMAR auxiliary verbs

a Circle the correct answer.

Andreas Hello.

Beatriz Good morning. Are you here for an interview, too?

Andreas Yes. They say it's a good company to work for, 1 don't / doesn't / do they?

Beatriz Yes, they 2 **do** / **are** / **don't** say that.

Andreas By the way, I'm Andreas Kourkoulos.

Beatriz That's a Greek name, ³is / does / isn't it?

Andreas Yes. I'm from Athens, but I've been living in New York for the past two years.

Beatriz ⁴Do / Are / Have you? I've got a friend who lives there. Anyway, I'm Beatriz Flores, from Buenos

Aires, in Argentina.

Andreas Nice to meet you.

Beatriz You're a bit nervous, ⁵are / don't / aren't you?

Andreas A little. Don't you get nervous before

interviews?

Beatriz Not really. I ⁶am / will / do get nervous before

exams, but not before interviews. What's the

time now?

Andreas 2:15. My interview's at 3:00.

Beatriz ⁷Is / Has / Does it? Mine's at 2:30. We won't

have to wait much longer, 8 have / will / do we?

b Complete the next part of the conversation with auxiliary verbs.

Andreas So, do you live here in Boston?

Beatriz No, I actually live in Dallas. I flew here

yesterday afternoon.

Andreas ¹*Did* you? I arrived yesterday, too.

Beatriz Oh, right. Where are you staying?

Andreas At the Hotel Europe.

Beatriz Ah, so ²______ I. The rooms aren't very nice, ³_____ they?

Andreas No, they aren't. But I ⁴______ like the restaurant. I had a good meal there last night.

Beatriz 5______ you? Are you working right now?

Andreas No, I resigned last week.

Beatriz Why? Didn't you like your job?

Andreas Well, I ⁶______ like the job, but to be honest, I couldn't stand my boss!

 $\textbf{Beatriz} \qquad ^{7} \underline{\hspace{1cm}} \text{you? I get along with my boss, but I think I need a new challenge.}$

Andreas So ⁸______ I. Ah, it's your turn now. Good luck, Beatriz.

Beatriz Thanks. Should we meet at the coffee bar later?

Andreas OK. And we can compare notes, 9_____ we?



Practice the conversations in **a** and **b** with a partner. Try to use the correct rhythm and intonation.



2A GRAMMAR present perfect simple and continuous

a Complete the conversation with the verbs in parentheses in the present perfect simple or continuous.



Doctor	Mrs. Jones! Would you like to come through now, please?
Patient	Oh, thank goodness! I ¹ <u>′ve been waiting</u> (wait) for ages.
Doctor	Yes, sorry about that. We ² (be) extremely busy all morning. Now then, ³ (I / not see) you this week already, Mrs. Jones?
Patient	Yes, doctor. Actually, this is the third time I ⁴
Doctor	Right, and ⁸ (your throat / hurt) less since then?
Patient	Oh, yes. It feels much better now.
Doctor	Ah, that's great news. So,
Patient	Well, yes, it is, but now I've got a more serious problem with my foot. It 9(be) swollen since yesterday and I 10 (not be able) to walk on it properly.
Doctor	OK. If you could just lie down here on the
Patient	I think maybe I ¹¹ (have) an allergic reaction to something. I ¹² (take) antihistamine tablets every four hours, but they (not make) any difference.
Doctor	Right, Mrs. Jones. If you would please lie down here on the couch, I'll take a lookhmm. Well, there really is absolutely nothing to worry about. It's just a blister.
Patient	Really? Hmm. Well, I 14 (just / buy) these new shoes, so maybe they caused the problem.
Doctor	Yes, I'd say that's very likely. Now, I'll put a bandage on it and I'm sure it'll be fine in a few days.
Patient	Alright then. Thank you, doctor.
Comple	ete the questions with the verbs in parentheses in the present perfect simple or continuous.
1 How	long <u>have</u> you <u>had</u> your phone? (have)
2	you ever in an accident? (be injured)
3 How	long you to this school? (come)
4 How	many classes you this year? (miss)
5 How	long you in your current home? (live)
4	you ever abroad? (study)

ACTIVATION

Work with a partner. Ask and answer the questions in **b**. Ask your partner for more information.

2B GRAMMAR using adjectives as nouns, adjective order

- a Circle the correct form. Check (✓) if both forms are correct.
 - 1 The unemployed / Unemployed people can apply to do these training courses free of charge. ✓
 - 2 The French / Frenchs are very proud of their language and culture.
 - 3 There are a lot of homeless people / homeless sleeping on the streets at night.
 - 4 I met a very nice Japanese girl / Japanese in Washington. She was really friendly.
 - **5** Rich people / The rich always live in the best part of a city.
 - 6 The Spanish / Spanish love being outside on warm, summer evenings.
 - 7 Mr. President, a lot of people say that your government just doesn't care about poor / the poor.
 - 8 Don't talk like that you should show more respect for elderly people / the elderly.
 - 9 The Chinese / The Chineses invented paper.
 - **10** The young / Young are finding it very difficult to buy their first apartment or house.
- **b** Complete the sentences with the adjectives in parentheses in the correct order. Use your instinct if you are not sure.

1	Α	Can	l he	ln v	70U?
	$\overline{}$	Carr	1110		you.

- **B** Yes, I'm looking for some *fashionable*, *high-heeled* sandals. (high-heeled / fashionable)
- **2** A Did you see either of the robbers?
 - **B** It all happened so fast. I saw a young man wearing a ______ jacket running out of the restaurant. (**denim** / **blue**)
- **3 A** Your granddaughter's boyfriend is a rock musician, isn't he, Mrs. Smith?
 - **B** Yes, he is, but I can't stand the _____ music he plays! (loud / awful)
- 4 A Your son looks really like you he has your ______ eyes. (dark / big)
 - **B** Do you think so? I think he looks more like my husband.
- **5** A Are you looking for something?
 - **B** Yes. I've lost a ______ scarf. Have you seen it? (silk / long / black)
- 6 A We used to live in a ______ house near the river. (wooden / beautiful / old)
 - **B** How lovely. It must have been really peaceful.
- **7 A** I've just arrived on the flight from Athens, but my suitcase hasn't arrived.
 - **B** Can you describe it?
 - A It's a _____ case. (black / leather / small)
- **8 A** Ever since Simon came back from Bangkok, he's been cooking me _____ curries. (**delicious / Thai**)

B Lucky you! I love curries.

- **8** A What does Adam's wife look like?
 - **B** She's very thin and she has ______ hair. (brown / curly / short)
- 10 A I'm going to wear my ______ shirt to the party. (new / striped)
 - **B** Good idea. It really suits you.

ACTIVATION

Describe three items that you own, e.g., clothes, a car, a guitar, etc., using two or three adjectives in the correct order. Use the chart to help you.

item	adjectives	description
bag	leather, brown, lovely	I have a lovely, brown leather bag that I bought in Italy last summer.

3A GRAMMAR narrative tenses: simple past, past continuous, past perfect, past perfect continuous

a Read Part 1 of Richard's story and find examples of each tense below.

1	the past perfect	had finished	 	
2	the past perfect continuous		 	
3	the past continuous		 	

The most embarrassing moment of my life (Richard)

Part 1

When I was about nine years old, I used to go to the movies every Saturday morning – in those days it was very popular. After the movie had finished, I would go to a toy shop and look at model planes and trains, and sometimes I bought them with the pocket money that I had been carefully saving. One day after the movie, I went to a big department store to look at the model planes they had. I didn't buy anything, but as I was leaving, a very large man grabbed my arm quite violently and accused me of shoplifting. The man

said that he was a security guard.
Because I had been concentrating on the toys, I hadn't noticed that he had been watching me. He made me empty my pockets and he went through my coat, searching for stolen goods, even though I told him very clearly that I had only been looking. Of course, he didn't find anything, but by this time several people had stopped to see what was happening. I felt very embarrassed and humiliated that so many people were looking at me, and I was very glad to leave the store when it was all over.



b Complete Part 2 of the story with the correct form of the verbs in parentheses: simple past, past continuous, past perfect, or past perfect continuous.

Part 2

An hour or so later, when I ¹ was having (have) lunch			
with my family at home, my father ²			
(ask) me about the	e movie. I then ³		
(mention) that I 4.	(look) at toys in a		
	when a security guard		
5	(accuse) me of shoplifting and		
6	(search) me in the middle of the		
store. My father ⁷ _	(make) me repeat		
what I 8	(say), and then immediately		
9	(jump up) from the table.		
Without either of u	us having finished our lunch, he		
	_ (make) me get into the car.		
I 11	(never see) my father look so angry		
He ¹²	(drive) quickly to the store,		
13	_(park) outside, and took me to where		
the incident ¹⁴	(take place). He then		



ACTIVATION

Work with a partner.

Student A: Cover the text. Try to remember what happened to Richard in Part 1.

Student B: Cover the text. Try to remember what happened to Richard in Part 2.

3B GRAMMAR the position of adverbs and adverbial phrases

a l	Put the adverbs in	parentheses i	n the best	place in th	ne conversation.
-----	--------------------	---------------	------------	-------------	------------------

Gary So, what did you think of the game? brilliantly tonight

Craig ¹Even though they lost, I think the Bulls played again (brilliantly / tonight)

John ²Craig, do you mean that? (**really**) I thought they were awful. (absolutely)

Craig ³I suppose you think the Clippers played. (well)

John ⁴No, I don't. The Clippers play these days. (unfortunately / never / well) But they deserved to win.

Craig ⁵But you must admit that they were lucky. (**incredibly**)

Gary ⁶Craig, do you have anything good to say about the Clippers? (ever)

John ⁷They were lucky in the second quarter. (**to be honest** / **very**)

Craig ⁸Come on, John, the Clippers were lucky in both the first and second quarters! (extremely)

Gary ⁹I thought both teams played (**personally** / **badly**), but at the end of the day, Craig, I'd say the Clippers were better in the second half. (a **little bit** / **especially**)

John ¹⁰Well, they are playing the Celtics in Boston, so let's see how they do. (**next** / **there**)

b Complete the conversation with the correct adverbs from the list.

absolutely actually always angrily a little badly earlier that day here in half an hour incredibly naturally obviously quickly slowly well

Director Jason, that was ¹ <u>absolutely</u> marvellous, but you've got to get to the center of the stage.

Jason But I have to wait for Tanya to finish her line and she's doing it

too ²_____.

Tanya Well, I could try saying it more ³______ if you want me to.

Director Yes, could you? Now, Jason, remember, when Tanya tells you she's going to marry Henry, you know about it, because you heard them talking in the garden ⁴______, so you aren't at all surprised.

Jason Well, ⁵_____ I know about it, but I thought maybe I should pretend at first that I didn't know.

Director No, we want to see your emotion! You reacted very calmly, but ⁶_______ you're not a calm person at all. I want you to react ⁷_______, OK? Now the next scene. Sally, you were great. But, when you've finished reading Tanya's letter, when you're on the last couple of lines, pause ⁸______ and look up at the audience. Let them feel how ⁹_____

you've been treated by her.

Sally Do you want me to cry? I am ¹⁰______ good at crying.

Director Not ¹¹_____, not in this scene. Look out at the audience.

Tanya Can I just ask why you ¹²______ ask me to play horrible characters?

Director Because you do it so ¹³______, darling. It just comes ¹⁴______ to you.

Right everyone, take a break and come back ¹⁵______.

ACTIVATION

Write five sentences using the adverbs. Then compare your ideas with a partner.

brilliantly fortunately gradually incredibly sadly



4A GRAMMAR future perfect and future continuous

Con	nplete the conversations with the verbs in par	entheses in the future perfect or future continuous.
1 A	I'm really looking forward to our trip to Paris or	n Friday.
В	Me, too! This time tomorrow we' <u>Il be getting o</u> (not think) about work!	<u>n</u> (get on) the plane, and we
2 A	Do you think you still	(work) here in ten years?
В	Probably. But I hope I	(be promoted) to director of sales by then.
3 A	. Why are you walking so fast?	
	If we don't hurry, by the time we get to the sta	tion, the train(leave).
4 4	Oh not My car won't start and I need to nick up	a friend at the airport
	Oh no! My car won't start and I need to pick up You can borrow mine. I	·
		_ (not use) it today.
	Do you think it's too late to call Hilary?	
В	-	(not go) to bed yet. She
	still (wa	tch) IV.
6 A	Is this your son's final year in college?	
В	Yes, by this time next year, he	(graduate), and he
	(look for) for a job.	
7 A	Should I make some soup or something for you	ır parents when they arrive?
В	Good idea! They'll be starving because they	(not have) time for lunch.
8 A	you	(come) with us to see the new Marvel movie tonight?
	Sorry, I won't – I still have lots of work to do.	•
0 4	What time does your plane land?	
	What time does your plane land?	(pick me up) from the airport?
	Of course. I always do!	(pick me up) from the airport:
	Mark and Paul are traveling around Asia. They	
В	·	(visit) by the time they get
	back home?	
	I'm fed up with all these exams.	
В	Yes, but just think – we	(finish) them all by Friday, and we
	(celebrate)!	
12 A	Tim's going to South Africa next month, isn't he	e?
В	No, he's decided to wait. He	(not save) enough money until at least July.

ACTIVATION

Write one thing that you'll...

- 1 be doing at noon tomorrow.
- 2 have done by the end of next week.
- 3 have done a year from now.

Work with a partner. Compare your sentences. Ask for more information.

4B GRAMMAR zero and first conditionals, future time clauses

Circle the correct answer. Sometimes two answers are possible.

 1 I'll have my cell phone with me a in case you need to call me b in case you'll need to call me c in case you've needed to call me 	 Please come in quietly because a the children will be sleeping when you arrive b the children will sleep when you arrive c the children are sleeping when you arrive
 2 Call him as soon as that report. a you finish b you've finished c you'll finish 	 10 Take a jacket in case later. a it'll have got cold b it's getting cold c it gets cold
 3 I'll play soccer with you when a I've had my dinner b I'll have my dinner c I have my dinner 	11 Their flight was delayed, so they back until after midnight.a 'll beb won't be
 4 I'm not going to go to the party unless a you'll go too b you go too c you've gone too 	c 'll have been12 We're going to have a picnic at the beach tomorrow unlessa it rains
5 Could you get me some milk if?a you'll go to the storeb you go to the storec you're going to the store	 b it will be raining c it's raining 13 I book our flights until we've found a hotel.
6 If the weather, we'll go for a walk.a will have improvedb will improve	 a don't b 'm not going to c won't
 c improves 7 I won't tell my boss I'm leaving a until I find a new job b until I'm finding a new job 	 14 If you want to improve your English, a you'll have to practice b you have to practice c you've had to practice
 c until I've found a new job 8 If I don't have breakfast, a I'll be hungry all morning b I'm hungry all morning c I'll be being hungry all morning 	 15 Come and say goodbye tomorrow a before you'll leave b before you've left c before you leave

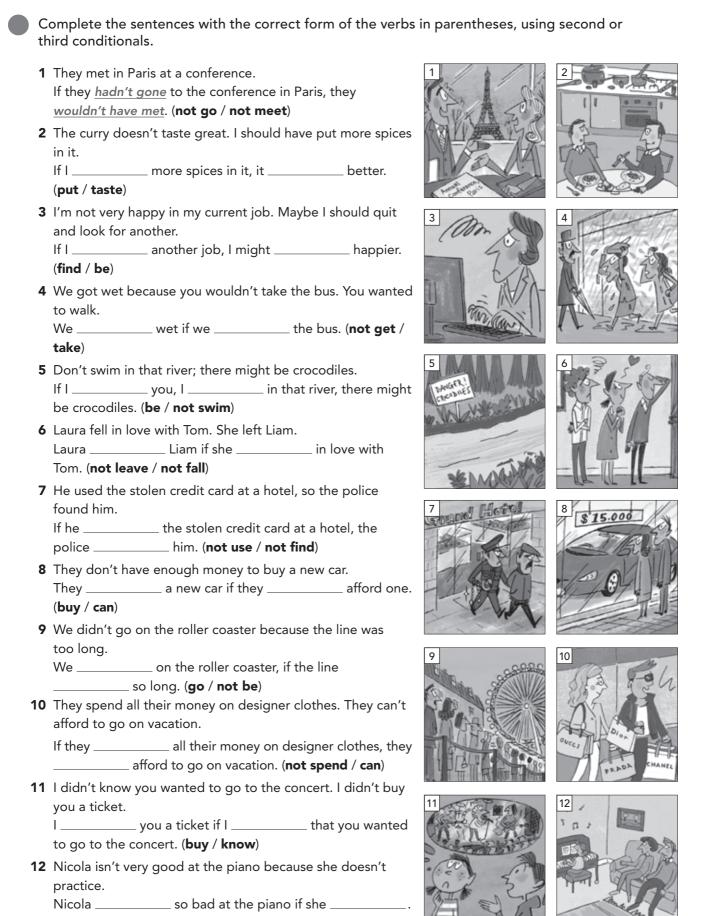
- 11–15 Excellent. You can use conditionals and future time clauses very well.
- **8–10 Good.** But check the rules in the Grammar Bank (Student Book p.139) for any questions that you got wrong.
- **0–7 This is difficult for you.** Read the rules in the Grammar Bank again (Student Book p.139). Then ask your teacher for another photocopy and do the exercise again at home.

ACTIVATION

Complete the sentences with your own ideas. Then compare your ideas with a partner.

1	As soon as I get home, I
2	If I don't have time for breakfast,
3	When I retire,
4	You won't get a good job unless
5	Don't forget to take in case
6	I'm not going to until

5A GRAMMAR unreal conditionals



ACTIVATION

(not be / practice)

Cover the sentences. Look at the pictures and try to remember the sentences.

5B GRAMMAR wish for present / future, wish for past regrets

a Complete the sentences with a verb from the list. For sentences 1–4, use the simple past. For sentences 5–8, use would / wouldn't + infinitive.

be call can live not have to not make not sing stop



- 1 I wish we <u>lived</u> in a bigger house.
- **2** I wish my husband ______ better at cooking.



- **3** I wish we ______ afford to buy a new car.
- 4 I wish I _____ wear a suit to work.



- 5 I wish my mom _____ all the time. Her voice is awful!
- **6** I wish the dog _____ chasing the cat.



- **7** I wish my parents ______ me practice the piano every day.
- **8** I wish my boyfriend _____ me more often.
- **b** Complete the sentences using wish + past perfect
 - 1 I didn't apply for the job and now I regret it.

 <u>I wish I'd applied</u> for the job.
 - 2 They didn't put on sunscreen and now they're burned.

_____ sunscreen.

3 He broke up with his girlfriend and now he misses her.
_____ with his girlfriend.

4 We didn't buy concert tickets yesterday and now they're sold out.

_ concert tickets yesterday.

5 I ate too much chocolate and now I feel sick.

__ so much chocolate.

6 She dyed her hair and now she hates the color.

her hair.

7 We threw away some old books and now they're worth a lot of money.

_ the old books.

8 I had an argument with Sophie and now she isn't talking to me.

_ an argument with Sophie.

ACTIVATION

Write three sentences beginning *I wish*: one with the simple past, one with person + would, and one with the past perfect. Then compare your ideas with a partner.

6A GRAMMAR used to, be used to, get used to

a Circle the correct form.



I come from Germany. I used to live/ would live in the north, in Hamburg, but then I moved to Madrid about five years ago. I love the weather in Spain – there are more sunny days and it's a lot warmer. But I had to be used to / get used to having lunch very late, at about 2:00 p.m., and dinner as late as 9:00 or 10:00 p.m. In Germany, things usually / use to happen exactly on time, but here things are much more relaxed. I like that, too. The only thing I really miss is the bread! I was used to being able / was used to be able to choose from between 20 or 30 different kinds of bread, but here it's more like two or three. And sometimes I have problems with noisy neighbors, especially at night. That never sused to be / was used to being a problem in Hamburg. People there usually go / are used to going to bed earlier.

b Complete the blog with used to, be used to, get used to, or usually.

I ¹ <u>used to</u> live in Sweden, but I married a Mexican woman and now I live in
Mexico City, Mexico. I've been here for six years now, so I ² the
lifestyle. Life is more hectic here than in Sweden. Mexican people socialize more
than Swedish people, and I really enjoy that. I had to ³ eating lots of
rice and beans, which is very common in Mexico. In Sweden I
⁴ eat rice once or twice a month, and now I ⁵ have
it once or twice a week! I also had to ⁶ the different mentality. For
example, people here are very family-oriented. This was new to me and hard to
understand at first. But now I ⁷ having lunch every Sunday with my
in-laws! It was also quite hard for me to ⁸ the dialect they speak in
Mexico City. I still sometimes have to ask people to repeat things. The only thing
I can't ⁹ is spicy food. I know jalapenos are a traditional flavoring
in Mexico, but they're just too strong for me. In Sweden I ¹⁰ eat
peppers a lot, but they weren't as spicy. Still, I do love the food here!



Complete the blog with a verb from the list in the correct form.



be eat get up live see

We used to ¹ <u>live</u> in England, but we've been living in Miami, Florida, since 2010. We're used to ² here now, but at first it was very hard. We live in the suburbs, and when we first moved into the house, I just couldn't get used to ³ snakes in the yard, but now it's not a problem. We just leave them alone. Although we speak the same language, there are still some things here that are strange. People here usually ⁴ really early, at about 5:00 a.m., which we still haven't gotten used to. Christmas doesn't feel right either – I haven't got used to ⁵ roast turkey when the temperature is 80°F!

ACTIVATION

Complete the sentences with information about your life. Compare your answers with a partner.

1	I usually
	I used to
	I'm used to
	I'm not used to
	It's difficult to get used to

- 6 I didn't use to _____
- **7** When I was younger, I would ______.

6B GRAMMAR gerunds and infinitives

Complete the sentences with the verbs in parentheses in the infinitive, the base form, or the gerund (-ing).

1	I learned <u>to speak</u> French when I was at school. (speak)
2	Do you want a movie tonight? (watch)
3	Laura's mother lets her when she wants. (go out)
4	I can't afford a vacation this year. (take)
5	It's getting late. We'd better much longer. (not stay)
6	I'm going to continue until 8:00 p.m. tonight. (work)
7	What are you planning to the party? (wear)
8	Would you rather in the country or in a town? (live)
9	I couldn't help when my brother fell off his bicycle. (laugh)
10	Did you manage the report before the meeting? (finish)
11	The GPS died and we ended up completely the wrong way. (go)
12	If I tell you a secret, do you promise anybody? (not tell)
13	My boss made me late last night. (work)
14	At school, I was made really hard. (study)
15	Would you like me you with the dinner? (help)
16	I don't mind I'm not in a hurry. (wait)
17	Sorry, you aren't allowed here. (park)
18	We need to practice before the oral exam. (speak)
19	I like early in the morning in the summer. (get up)
20	Monica might tomorrow. She's sick. (not come)
21	I love time with my grandparents. (spend)
22	Will you be able me a lift to work tomorrow? (give)

- Complete the sentences with the verbs in parentheses in the gerund or the infinitive.
 - 23 You forgot to buy the milk. (buy)
 24 Could you try ______ late tomorrow? (not be)
 25 The sheets on this bed are dirty. They need ______. (change)
 26 Don't you remember _____ his wife at the holiday party? (meet)
 27 I'll never forget _____ in New York for the first time. (arrive)
 28 I think you need _____ the irregular verbs. (review)
 29 Did you remember _____ James about the meeting tomorrow? (tell)
 30 If the computer doesn't work, try _____ it off and on again. (turn)
 - 25-30 Excellent. You can use gerunds and infinitives very well.
 - **16–24 Very good.** But check the rules in the Grammar Bank (Student Book p.143) for any questions that you got wrong.
 - **0–15 This is difficult for you.** Read the rules in the Grammar Bank again (Student Book p.143). Then ask your teacher for another photocopy and do the exercise again at home.

ACTIVATION

Write sentences that are true for you, using the prompts. Compare your ideas with a partner. Ask him / her for more details.

- something you learned to do when you were a child
- something your parents didn't let you do when you were younger
- a place you remember visiting
- a person you enjoy spending time with
- something you often forget to do
- something that you try not to do

7A GRAMMAR past modals

	ne conversations and the sentences in parentheses. Then complete the conversations with not) have, must have, or can't have + past participle.
B I d	hy is there so much traffic today? on't know. There <u>might have been</u> an accident. (maybe ere was)
2 A Ca	in you move your leg?
B No	o, it hurts too much. I think I it. (maybe I
	ve broken it)
3 A Lo	ok! The gate's open and the dog is gone.
	n, no! We it open when we went out. (I'm
	re we left it open)
	n, no, the cake's burning!
	u the oven on too high. (you definitely put
	e oven on)
5 A l c	an't find the milk. We it all. (I'm sure we
dio	dn't drink it)
B Ye	s, you're right. It must be in there somewhere.
6 A W	here's Jeremy? He should be here.
B He	e the email about the meeting. (maybe he
die	dn't see)
7 A EII	en passed all her exams with flying colors!
B Wo	ow! She really hard. (I'm sure she worked)
8 A I'v	e done my homework, Mom. I'm going out.
B W	hat? You all of it. Let me see it. (it's
im	possible you've finished)
9 A W	e didn't see Dan and Sarah at the concert.
B Th	ey tickets. I think the concert was sold out.
(m	aybe they weren't able to get)
10 A l c	alled you earlier, but I got your voicemail.
B So	rry. I my phone by mistake. (I'm sure I turned off)
	ete the sentences with should / shouldn't have and the rticiple of a verb from the list.
break up	o buy come keep take tell use wait
1 We're	e lost. I knew we <u>should have taken</u> the second exit at the traffic circle!
	astes too spicy. You so much chili.
	with James. He was perfect for you.
4 The c	concert was amazing. You with us.

ACTIVATION

Write four conversations of two lines using must have, might have, can't / couldn't have, and should(n't) have.

5 Jim's already gone? I don't believe it – he ______ for us.

8 I ______ these jeans. They really don't suit me.

6 I'm afraid we can't exchange the jacket now. You _____ the receipt.7 You _____ us that you were in the hospital. We would have visited you.

7B GRAMMAR verbs of the senses

Complete the conversations with the phrases in each list. Sometimes two forms are possible.

Customer I'm looking for a perfume for my wife that ¹ smells nice and fresh.

Assistant What about this one? It ² very flowery.

Customer No, I don't like it. It ³ it's for an older woman.

Assistant Try this one then – it's called "Paris."

Customer That's very nice. It ⁴ roses.

Assistant It's very good quality and it 5 very smooth.

Touch it and see.

Tourist Hmm, yes. It 6 silk. Is it silk?

Assistant No, it's cotton, but it 7 it's made of silk.

Tourist The material 8 very soft. I like it.

Woman 1 Try a piece of this. It 9 ______ delicious.

Woman 2 Mmm. This one 10 ______ the cakes my grandma used to make.

Woman 1 It's very nice. It 11 ______ there's a little bit of orange in there.

Woman 2 That's right! And it 12 ______ much better than the ones you get in the store.

Woman You shouldn't have said you wanted to come if you didn't.

Man Why do you say that?

Woman You ¹³ ______ you are totally bored.

Man I did want to come. It's just that they all ¹⁴ ______ fine to me.

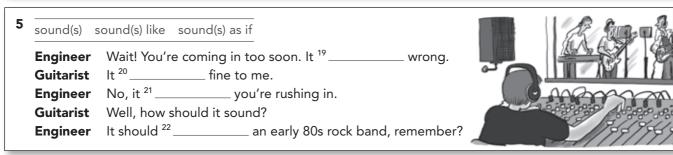
Woman Even the ones that make me ¹⁵ _____ I'm 60 years old?

Man OK, those ones do ¹⁶ ______ a bit old-fashioned.

Woman And these ones that ¹⁷ ______ something a 13-year-old would wear?

Man They ¹⁸ ______ OK to me.

Woman Oh, you're so helpful.



ACTIVATION

Practice the conversations with a partner. Then cover the conversations and try to act one of them out from memory.

8A GRAMMAR the passive (all forms); have something done; it is said that..., he is thought to..., etc.

a Complete the newspaper report with the verbs in parentheses in the passive. Add any other necessary words, e.g., to or that.

Investigation after seaside incident

Police have begun an investigation after a fight broke out between several people in Atlantic City, New Jersey.

The fight ¹ is believed to (believe) have started in the early hours of Friday morning at an address near the corner of Boardwalk Road. It ² (think) the fight started after a car was damaged by one of the men.

the Philadelphia area, and are between 21 and 32 years old, have been arrested. The police are asking anyone who witnessed the incident to contact them urgently.

All information will be treated confidentially.



b	Complete the sentences with the	e correct form of have	the past participle,	and the words in parentheses.
---	---------------------------------	------------------------	----------------------	-------------------------------

•			•	•
4 Cl			1.7	/
1 She had her wedding dress ma	de by a famous des	signer. It cost a to	ortune! (wedding	aress / make)

2	thought this was a safe city. I didn't expect	(my wallet / steal
---	---	--------------------

- **3** I ______ at the dentist tomorrow. I'm terrified! (a tooth / fill)
- 4 Have you ever _____? (your heart / break)
- 5 You should ______ if you can't see the board clearly. (your eyes / test)
- **6** How often ______? (your car / service)
- 7 Our neighbors ______ right now. (a swimming pool / build)
- 8 I really need to go to the hair stylist's. I _______ in a long time. (my hair / cut)
- 9 I don't mind ______, but I hate being videoed. (my photo / take)
- 10 Unfortunately, we ______ last night. (our house / burglarized)
- 11 My grandfather ______ every Friday. (his shopping / deliver)
- 12 It's the second time this year that we _______. (our car / break into)

ACTIVATION

Work with a partner. Ask and answer the questions. If your partner says yes, ask for more information.

Have you ever had your ...?

- portrait painted
- hair cut by a friend
- fortune told
- photo taken by a professional photographer
- house or car broken into

8B GRAMMAR reporting verbs

Complete each sentence with the correct form of the verb in parentheses.
 1 A Remind me to book a taxi to the airport. (book) B We don't need one; Andy's offered us a lift. (give)
 2 A Hi, Tom. I'm surprised to see you here. I didn't think you liked opera. B I don't, but Delia persuaded me tonight. (come)
 3 A Have the police found the men that robbed the supermarket? B Apparently, they've arrested one man, but he denies anything to do with it. (have)
4 A I've always regretted to college. (not go)B Well, it's never too late. Why don't you apply?
 5 A Have the kids been fighting again? Oliver's really upset, but he refuses me why. (tell) B Oh, Harry accused Oliver of one of his toys, and now they aren't speaking to each other (break)
 6 A Where are you going on vacation this year? B We haven't decided yet. Molly suggested camping in the Adirondacks, but I'm not very excited. I'd rather go somewhere warmer. (go)
7 A Someone broke into the car and stole my laptop while I was in the supermarket.B I warned you it in the car. Have you reported it to the police? (not leave)
8 A There's a funny smell in the kitchen.B That's because your dad insisted on curry for dinner and he burned it. (make)
Complete the sentences using the reporting verb in parentheses and a verb from the list.
1 Adam <u>offered to cook</u> dinner for everyone. (offer)
2 Pablo his room on the weekend. (promise)
3 Roger for my birthday. (apologize)
4 Bill me all my money in the bank. (advise)
5 Sofia the new pizza place. (suggest)
6 Ruby all the chocolates. (admit)
7 Mike me to the theater with him. (invite)
8 Jamie me for the tickets, but I think he had them. (blame)

ACTIVATION

Think of a time when you...

- received some good advice.
- apologized to someone for something.
- offered to help someone.
- advised somebody to do (or not to do) something.
- were blamed for something you didn't do.
- regretted something you did / didn't do.

Make sentences using reported speech. Then compare your sentences with your partner.

My sister advised me to take a course to improve my computer skills.

9A GRAMMAR clauses of contrast and purpose

а	Match 1–10 with a–j to make complete sentences.		
	1 They went to Miami for	g	a be late.
	2 She flew to São Paulo to		b the rough ocean.
	3 Although Josh played really well,		c the fact that it was raining.
	4 We downloaded a travel app so that		d avoid the traffic.
	5 Despite losing the first set,		e I still went to work.
	6 Even though I wasn't feeling very well,		f she won the match.
	7 I took a taxi so as not to		g a weekend break.
	8 He went for a walk in spite of		h he lost in the end.
	9 We left early in order to		i we would know the best things to see.
•	0 The men went out fishing in spite of		j visit her brother.
b	Rewrite the sentences using the words in parentheses so that both sentences mean the same. I In spite of the cold weather, the barbecue was a success. (although)		
	Although the weather was cold, the barbecue was a success.		
	A lot of companies have reduced staff numbers so that they can save money. (in order to)		
	Even though the flight was long, she felt great when she arrived in New York. (despite)		
	Nick didn't tell Louisa the truth because he didn't want to hurt her feelings. (so as)		
	I bought the shoes in spite of the fact that they were ridiculously expensive. (even though)		
	The company has a big market share even though they do very little advertising. (in spite of)		
	They had to leave the hotel early. If they hadn't, they would have missed their train. (so that)		
	She didn't get the job in spite of being a strong candidate. (though)		
ACTIVATION			
Complete the sentences with your own ideas. Then compare with a partner.			
	1 Sara is learning English in order to		
	2 My husband isn't making very good progress in English, even though3 Nicola watches movies in English to		
	4 Jan passed his English exam despite		
	5 Our English teacher took us to Washington for the weekend so that		


Write **two** true sentences about yourself and learning English. Use expressions of contrast and purpose. Then compare your ideas with a partner.

9B GRAMMAR uncountable and plural nouns

Circle the correct option.



Hurry up, kids! You don't have ¹a time / (time) to watch videos! Daniel, your pants ²look / looks dirty. Go and put on a clean pair. Kate, don't forget practice ³is / are after school today. Have you remembered your ⁴short / shorts and a T-shirt? OK, good. And have you both had breakfast? No, Kate? Well, you'll have to have ⁵a / a piece of toast because there isn't any cereal. And hurry up!




I'm sorry, but your carry-on luggage ⁶**is** / **are** too heavy, Madam. You'll need to put ⁷**a belonging** / **some belongings** into your suitcase. Oh, right. There ⁸**isn't** / **aren't** any space in your suitcase? Well then, I'm afraid we'll have to charge you extra.



Now then, Brian. I've talked to you before about your behavior / behaviors with customers. I know they can sometimes be rude, but we expect our 10 staff / staffs to be polite at all times. Do you understand? Good. Then I hope to see 11a / some progress from you very soon.



I know what you're going to say, doctor. You're going to give me some ¹²advices / advice about reducing stress, and give me ¹³a / some medicine to help me sleep at night. But I read ¹⁴an / some information on a website that said that sleeping pills aren't good for you.



Be careful you don't scratch ¹⁵**a** / **the** furniture with ¹⁶**that** / **those** scissors, Kate! And have you finished your ¹⁷**homework** / **homeworks**? Good, then come and help me take out the ¹⁸**trash** / **trashes**.

ACTIVATION

Choose **four** nouns from the list and write a sentence using each one. Compare your sentences with a partner.

accommodations equipment manners news police politics research team

10A GRAMMAR quantifiers: all, every, both, etc.

- Circle the correct form.
 - **1** A We don't do(any)/ no experiments in our chemistry class.
 - **B** You don't? We do something practical in **every** / **all** class.
 - 2 A Did you do all research / all of the research yourself?
 - B Yes, I did all / all of it myself.
 - **3** A How often do you use the library?
 - **B** Hardly ever. I can find **everything** / **all** on the internet.
 - **4** A When can I see you to discuss my science project?
 - **B** I'll be in my office **all day / every day** today. Come **any / all** time.
 - **5** A How did your students do in the biology exam?
 - B Not too badly. They passed all. / They all passed.
 - **6** A How did the trip to the science museum go?
 - **B** It was fine. **Most / Most of** the students enjoyed it.
 - **7** A What subject do you like best physics or chemistry?
 - **B** I don't like either of them / both of them. They're either / both boring!
 - **8** A Neither my mother **or** / **nor** father went to college.
 - B Really? Both / Either my parents studied law, but either of them / neither of them work as lawyers.
- Complete the column on the right with quantifiers from the list.

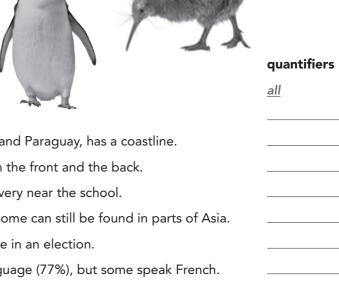
all all anyone both every every most most of neither no none of





1	Not	birds	can	flv

- **2** kiwis nor penguins can fly.
- **3** country in South America, except Bolivia and Paraguay, has a coastline.
- 4 cars these days are fitted with seatbelts in the front and the back.
- 5 the students in my class, about 80%, live very near the school.
- **6** There are wild tigers in Africa. However, some can still be found in parts of Asia.
- 7 In Ireland, who is aged 18 or over can vote in an election.
- 8 Canadians speak English as their first language (77%), but some speak French.
- **9** Nocturnal animals are animals that sleep day and hunt for food at night.
- **10** Alexander Graham Bell and Elisha Gray invented the telephone at the same time.
- 11 Trains in France run day of the year, including New Year's Day.
- 12 the people who survived the sinking of the Titanic are still alive today. The last survivor, Millvina Dean, died in 2009.



ACTIVATION

Cover the quantifiers column in b. Work with a partner and take turns saying the sentences using the correct quantifier.

10B GRAMMAR articles

- Complete the sentences with a, an, the, or (no article).
 - Moscow. **B** James had ⁴_____ accident while he was skiing in Austria and now he's in ⁵____ hospital.

A ¹ The Kremlin is probably ² most famous building in ³

- **C** ⁶ _____ first state in ⁷ ____ US where ⁸ ____ women could vote was Wyoming.
- **D** 9_____ population of ¹⁰_____ South Africa is approximately 52 million.
- **E** I took a year off before I went to ¹¹_____ college. First, I worked as ¹²____ au-pair in Italy for six months.
- **F** ¹³_____ Mississippi River in the US flows into ¹⁴____ Gulf of Mexico.
- **G** We couldn't visit ¹⁵_____ village church yesterday because there was ¹⁶____ wedding taking place.
- **H** ¹⁷_____ quickest way to get from New York to Washington, D.C. by ¹⁸____ car is to take ¹⁹____ route 95 south.
- **I** 20 Lake Superior, in 21 Canada, is 22 biggest lake in 23 world.
- **J** I'm not usually frightened of 24 _____ spiders, but 25 ____ spiders in 26 ____ zoo were enormous!
- **K** The man was sent to 27 _____ prison for eight years for robbing 28 ____ bank in Zürich.
- **L** I love eating at ²⁹_____ Mario's. I think it's the best pizza restaurant in the city.
- **M** Whenever I'm in Boston, I take ³⁰_____ subway to ³¹____ Science Museum and spend the morning looking around.
- **N** We spent our honeymoon in Morocco and camped in ³²______ Sahara desert for two nights.
- My sister doesn't usually like ³³_____ heights, but she managed to get to the top of ³⁴_____ Empire State Building.
- P ³⁵ Mont Blanc is ³⁶ highest mountain in ³⁷ Alps.





- 28-37 Excellent. You can use articles very well.
- **10–27 Good.** But check the rules in the Grammar Bank (Student Book p.151) for any questions that you got wrong.
 - **0–9 This is difficult for you.** Read the rules in the Grammar Bank (Student Book p.151). Then ask your teacher for another photocopy and do the exercise again at home.

ACTIVATION

Write two paragraphs about your country and city or town. Include the following information:

Your country:

- Where is it?
- What are the most important geographical features, e.g., mountains, lakes, rivers, etc.?

Your city or town:

- Where is it?
- What are the most important buildings, tourist sites, stores, etc.?

Review GRAMMAR Auction



Sentences	Price
1 Can you tell me what the time is?	
2 Her name's Hannah, isn't she?	
3 How long have you been taking driving lessons?	
4 She has long beautiful dark hair.	
5 The accident happened because the driver had been texting.	
6 I like very much classical music.	
7 This time tomorrow we'll have finished all our exams.	
8 I can't wait to tell my dad the news when he comes home.	
9 I would have enjoyed the movie more if it wouldn't have had subtitles.	
10 I wish I have more free time!	
11 It's getting late. We'd better go now.	
12 I'm not used to getting up so early.	
13 He mustn't have seen you or he would have said hello.	
14 It looks like if it's going to rain.	
15 The missing man is thought that he is from Philadelphia.	
16 Nick insisted on paying for the meal.	
17 Lily is going to the hospital this afternoon for to visit her husband.	
18 I need to buy some new furnitures for my living room.	
19 You can have either the chocolate or the vanilla ice cream. Not both.	
20 The man was sent to the prison for ten years.	



Communicative activity instructions

Tell me about it

A pairwork activity

Sts write information about themselves in a chart. They then exchange charts with a partner and ask each other to explain the information. **This is a two-page activity.** Copy one page (**A** and **B**) per student.

LANGUAGE

general review of Level 3 grammar and vocabulary

- Put Sts in pairs, **A** and **B**, and give out the worksheets.
- Focus on the instructions for **a** and give Sts five minutes to write their answers in the correct spaces. Point out that they each have different instructions for what to write. When Sts have finished, tell them to fold the worksheet in half (or tear off the instructions).
- Now get Sts to exchange worksheets with their partner. Demonstrate the activity by taking a worksheet from a student, looking at the answers in the chart, and asking him / her *Why did you write...?* Ask follow-up questions to continue the conversation.
- Sts now do the activity in their pairs. Tell them they had different instructions in **a**, and encourage them ask about the information in any order. Monitor and help where necessary. Stop the activity when most Sts have asked about all their partner's information.

1A Ask me a question

A semi-controlled speaking activity

Sts practice question formation. Copy one worksheet per student.

LANGUAGE

question formation

- Give out the worksheets and focus on **a**. Tell Sts they have five minutes, in pairs, to decide what the missing words are for each question. They must not write anything.
- Check answers.

Your home

1 do you 2 have you 3 do you, with 4 do you

5 there, don't

Getting around

1 do you, to 2 does it 3 Do you, What, do you drive / have 4 How, do, use 5 What's, to, around

Free time

1 do you 2 What kind / type, do you, to

3 often do you 4 What, do you 5 How much

1 much, do you, a 2 How many, do you 3 do you, to 4 you, to 5 was, to

Travel

1 the most, 've / have ever 2 are, to go 3 Do you, to, or

4 Do you, in 5 you ever, to

Family

1 How many, are 2 Who, do you, to

3 Who do you, with, or 4 do you, about 5 was the, your

Childhood and school

1 were you 2 did / do you, to 3 was / is your

4 Have you, Did you 5 did you, to

A male or female relative

- 1 What's his / her 2 is he / she 3 What does he / she
- 4 What does he / she, like 5 What's / is he / she
- Now focus on **b** and put Sts in pairs. Tell them to choose a topic and ask and answer the questions.
- When you feel the activity has gone on for long enough, get feedback from a few pairs.
- If a pair finishes early, get them to try another topic.

1B What's in a signature?

An interpretation and free-speaking activity

Sts use information to interpret famous people's signatures and also their own. Copy one worksheet per student.

LANGUAGE

simple present (narrative), *the...the* + comparatives, personality vocabulary

This person uses their full name and the initial of their last name. That means their private life is more important. The more illegible the signature is, the less assertive that person is.

- Give out the worksheets. Focus on **a** and get Sts to write *Yours sincerely* on a piece of paper, and then their signature underneath. Then get them to exchange their pieces of paper with a partner. Tell them to put their partner's piece of paper somewhere safe as they will be using it later on in the lesson.
- Focus on the signatures in **b**. In their pairs, get Sts to match the names to the signatures, and say what they know about the people's personalities.
- Check answers and elicit what Sts know about the people's personalities.
 - 1 Charles Schultz (1922–2000) was an American cartoonist. He created Charlie Brown and Snoopy.
- **2 Paul McCartney** (1942–) is an English musician, singer and songwriter. He was a member of The Beatles.
- **3 Leo Tolstoy** (1828–1910) was a Russian writer. He wrote *War and Peace* and *Anna Karenina*.
- **4 Charles Dickens** (1812–1870) was an English writer. He wrote *Oliver Twist, A Christmas Carol*, and *David Copperfield*.
- **5 Barack Obama** (1961–) was elected the 44th president of the US on November 4, 2008.
- 6 Paris Hilton (1981–) is an American heiress and socialite.
- 7 Sean Connery (1930–) is a Scottish actor. He is best known for his roles as James Bond and Dr. Henry Jones (father of Indiana Jones).
- 8 Elijah Wood (1981) is an American actor. He is most famous for his role as Frodo in *The Lord of the Rings* and *The Hobbit* sagas.

- 9 **Usain Bolt** (1986–) is a Jamaican former sprinter who won several Olympic gold medals.
- **10 Damien Hirst** (1965–) is an English artist, entrepreneur, and art collector.
- Focus on **c** and tell Sts they are going to read some information about how to interpret signatures. Check Sts know the meaning of *legibility* /lɛdʒə'bɪləti/ (and its derivatives *legible* and *illegible*). Model and drill its pronunciation.
- In their pairs, Sts read the information and use it to interpret each of the famous people's signatures. Do their interpretations match what they previously thought about these famous people?
- Get some feedback on each signature.
- Now focus on **d** and get Sts to look at the pieces of paper with their partner's signature. Tell them to interpret their partner's signature according to the information they read.
- Get some quick feedback to find out if Sts agree with the interpretation of their personality.

EXTRA IDEA Before Sts do **d**, you could sign your name on the board and get Sts to tell you what they can find out about you from it, according to what they read.

2A Ask the doctor

Two pairwork role-play activities

Sts role-play different situations, using the grammar and vocabulary of the lesson. Copy one worksheet per pair and cut into **A** and **B**.

LANGUAGE

present perfect, illness and medicine vocabulary How long have you been feeling like this?

• Put Sts in pairs, **A** and **B**, and give out the worksheets. If you have odd numbers, make one pair a three and have two Sts **A** (or take part in the role-play yourself).

EXTRA SUPPORT You could pre-teach / check the meaning and pronunciation of *alternative medicine* = non-traditional medicine; *acupuncture* = a way of treating illness or stopping pain by inserting thin needles into the body; *diagnosis* = what a doctor thinks is wrong with a patient; *homeopathy* = a system of treating diseases or conditions using very small amounts of the substance that causes the disease or condition.

- Tell Sts they are going to role-play two situations. Tell them to read the first situation and prepare the information they will need. Encourage the patients and doctors to be as imaginative and inventive as possible in their questions and answers. Tell the patients they can invent a new persona (age, job, etc.). Give Sts time to do this and encourage them to write notes if they need to.
- Sts then role-play the first situation. Monitor to make sure Sts are doing the activity properly.
- When they have finished the first role-play, tell them to repeat the process for the second situation.
- Finally, get feedback from some pairs on the outcome of the patient / doctor conversation.

2B You're only as old as you feel

A groupwork speaking activity

Sts compare their opinions on age and fashion. Copy one worksheet per student.

LANGUAGE

managing discussions, agreeing and disagreeing, clothes and fashion

- Give out the worksheets and give Sts enough time to read through the statements. Explain that they have to put an X on the line below each statement, showing to what extent they agree or disagree with each one.
- Put Sts in small groups of three or four. Tell them to compare their answers and explain the reasons for their choices. Encourage Sts to use the language for managing discussions and politely disagreeing in the Student Book on p.23. You might want to write the target language on the board for easy reference. Monitor and help where necessary.
- Get feedback from the groups.

3A Talk about it

A groupwork activity

Sts are dealt cards with prompts for anecdotes. They plan what they are going to say. Copy and cut up one set of cards per group of three.

LANGUAGE

narrative tenses: simple past, past continuous, past perfect, and past perfect continuous

 Put Sts in groups of three and give each group a set of cards. Tell them to each choose two that they can talk about. Set a time limit, e.g., two minutes, for Sts to think about what they are going to say. Help with vocabulary if necessary.

EXTRA SUPPORT Sts may want to make notes to help them tell their anecdotes.

- You could suggest that each student starts with *I'm going to tell you about a time when...*. Then Sts take turns to tell their first anecdote. Monitor, help, and make a note of any misuse of narrative tenses to focus on at the end.
- If there's time, let each student tell two anecdotes.
- Get feedback to find out if there were any unusual / interesting stories.

NON-CUT ALTERNATIVE Make one copy per pair. Put Sts in pairs and give them some time to read through the cards. Tell them to choose two anecdotes each to tell each other. Then continue as above.

EXTRAIDEA Play *Truth or Lie.* For each anecdote, Sts first decide if they are going to tell the truth or lie. They then tell their anecdotes and the group decides whether it's the truth or a lie.

3B Tell the story

A groupwork activity

Sts describe pictures to each other and then put them in the correct order to make a story. Copy and cut up one worksheet per group of four.

LANGUAGE

adverbs, narrative tenses review, linkers

• Cut up the worksheet into four strips with two pictures on each. Put Sts in small groups of four. Shuffle the strips and give Sts one each.

I If you have a group of three or a pair, give one or both Sts two strips.

- Tell Sts that the pictures tell one story, so they have to describe their two pictures to the rest of the group (without letting them see them), and decide which order all the strips go in. Tell Sts not to worry about the adverbs on the picture.
- Monitor while Sts describe their pictures. When they have finished, tell them to look at the four strips and decide if their order is correct.
- Check Sts have the strips in the correct order. Now tell Sts to tell the story using narrative tenses and the adverbs on each picture.
- Finally, get feedback by getting students from different groups to tell the story picture by picture.
- 1 She wanted to go on a dream vacation, but she **obviously** didn't have the money.
- 2 She stayed up all night reading about how to make more money
- 3 Unfortunately, the bank refused to help her.
- 4 It was raining **incredibly** hard one day when she met a sad little dog.
- 5 She suddenly had a great idea when she was drying the dog.
- **Two weeks later** she'd started a successful (dog-walking) business.
- 7 She was walking in the park when she met a man with his dog. They **immediately** liked each other.
- 8 In the end, she did have her dream vacation.

EXTRAIDEA As a follow-up activity, get Sts to write the story in pairs.

NON-CUT ALTERNATIVE Make one copy per group. Sts work together to tell the story, using all the adverbs and narrative tenses. Ask one / two groups to tell their story during feedback.

4A In 20 years

A group discussion

Sts review the two new future tenses by discussing predictions. Copy one worksheet per group of three or four Sts.

LANGUAGE

will be + gerund, will have + past participle, will probably / definitely happen

It's already happening I think it's very unlikely

• Put Sts in small groups of three or four and give out the worksheets. Focus on the title of the worksheet and the predictions, making sure Sts understand them all. Sts then discuss each one in turn and decide if they think it will happen, and if they think it will be a good thing. They then take a group vote before making a decision and moving onto the next prediction.

EXTRA SUPPORT Discuss the first prediction with the whole class, eliciting opinions and giving your own opinion.

- Stop the activity when Sts have discussed all the predictions or when you think it has gone on for long enough.
- Get feedback from various groups, and find out which prediction Sts think is the most positive and which is the most negative.

4B Finish the sentences

A group activity

Sts race to complete sentences. Copy and cut up one worksheet per group of four or five Sts.

LANGUAGE

future time clauses

- Put Sts in groups of four or five and give each group a set of cards, either face down or in an envelope. Make one person the "manager."
- Each group picks up a card, and together Sts decide on a way to correctly finish the sentence. Tell Sts that they should use a verb phrase and <u>not</u> just a noun to complete the sentences. Then the "manager" writes down the sentence and takes it to the teacher, who checks if it is correct. If it's correct, their group scores a point. If not, they must re-write it.
- Set a time limit, e.g., ten minutes. Sts continue until they run out of cards or the time is up. The group with the most points when you stop the activity wins.

NON-CUT ALTERNATIVE Copy one worksheet per pair. Set a time limit for the pair to write continuations of the sentences. When the time is up check answers. The pair with the most correct continuations wins.

5A Would you survive?

A survival test and free-speaking activity

Sts read six extreme situations and discuss how to survive each one. Copy one worksheet per student and cut in half.

LANGUAGE

second conditional: What would you do?

- Tell Sts that they are going to look at some survival questions and at the end of the activity, they'll find out whether they'd survive or not.
- Put Sts in groups of four and give out one worksheet to each group only the *Would you survive?* part, <u>not</u> the bottom half with the answers.
- Tell Sts to take turns reading one of the situations to their group. They should then discuss what would be the best thing to do in each situation. Encourage them to give as much information as possible.
- When Sts have read each situation, give each student a copy of the bottom half of the worksheet with the answers. Sts read through the answers and see if they knew any of the answers.
- Get some quick feedback from the groups to find out which Sts might have survived in each situation.

5B Wishes

A pairwork activity

Sts write their wishes in circles. They then exchange circles with a partner, and ask each other to explain the information. **This is a two-page activity.** Copy one page (**A** and a **B**) per student.

LANGUAGE

wish for present / future wish for past regrets

- Put Sts in pairs, **A** and **B**, and give out the worksheets.
- Focus on a and instructions 1–10 for the circles. Point out that they each have different instructions for what to write. Make it clear that Sts should just write words in the circles, not sentences with wish, e.g., in A's circle 1 he / she should write a celebrity's name not I wish I could meet George Clooney.
- Give Sts five minutes to write answers in at least seven circles. When they have finished, focus on **b** and **c**, and tell them to fold their worksheet in half (or tear off the instructions).
- Now get Sts to exchange worksheets with their partner. Demonstrate the activity by taking a copy from one student and asking him / her *Why did you write...?*And elicit: *Because I wish....* Ask follow-up questions to continue the conversation.
- Tell Sts that they can ask about the information in any order. Monitor and help where necessary, correcting any errors Sts make using *wish* during feedback. Sts now do the activity in pairs.
- Get some feedback. Find out if there were any interesting / unusual answers.

6A usually, used to, get used to

A pairwork activity

Sts practice asking and talking about things people usually do, used to do, or could / couldn't get used to doing. Copy one worksheet per pair and cut into **A** and **B**.

LANGUAGE

Do you usually...?
Did you use to...?
Do you think you could get used to...?

- Put Sts in pairs, A and B, and give out the worksheets.
 Focus on the instruction for a and on the three question forms. Highlight that for each verb phrase from the list Sts must use the most appropriate question form. Tell an A student to ask the first question: Do you usually read everything on a tablet? Then elicit B's first question: Did you use to have a favorite toy?
- Remind Sts that after *get used to* they will need to use the gerund and highlight that the *get used to* questions need to be about something their partner doesn't already do.

EXTRA SUPPORT You could elicit all the possible questions for each category before moving to the next stage.

- In their pairs, Sts take turns asking and answering the questions. Remind them that the "questioner" should show interest and ask follow-up questions wherever possible.
- Get some feedback from various pairs.

6B Gerund or infinitive?

A pairwork activity

Sts complete questions with gerunds or infinitives and then ask each other the questions. Copy one worksheet per pair and cut into **A** and **B**.

LANGUAGE

verbs + gerund or infinitive or base form

- Put Sts in pairs, A and B, and give out the worksheets.
 Focus on a and explain that Sts should write in the VERB column on the right (<u>not</u> in the sentences). Give Sts time to work individually, and then check answers by eliciting the verbs only first Sts As and then Sts Bs.
- A 1 to live 2 speaking 3 to like 4 doing 5 eating 6 doing 7 to worry 8 play 9 to do 10 to visit 11 getting 12 to spend
- B 1 having 2 doing 3 to assemble / assembling
 4 emigrating 5 read 6 doing 7 meeting 8 eating
 9 learn 10 studying 11 seeing 12 watching
- Focus on instruction **b**. Tell Sts to fold their sheet on the fold line, so they can't see the verbs in the **VERB** column, and to try to remember the correct form of the **bold** verb in parentheses. Sts **A** ask Sts **B** their questions, and then they switch roles. Encourage Sts to react to what their partner says, and ask for more information when they can.
- Monitor and correct any mistakes with gerunds and infinitives.
- Finally, get feedback on some of the more interesting answers.

7A Guess my verb

A pairwork activity

Sts practice using past modals by trying to guess their partner's sentences. Copy one worksheet per pair and cut into **A** and **B**.

LANGUAGE

past modals

He may have gotten lost, He can't have seen you, He shouldn't have done it, etc.

- Put Sts in pairs, **A** and **B**, and give out the worksheets. If possible, sit Sts face to face, so they can't see each other's worksheet.
- Demonstrate the activity by writing on a piece of paper in big letters: JACK DIDN'T COME TO MY PARTY LAST NIGHT. HE MUST HAVE FORGOTTEN. Then write the same sentences on the board like this: JACK DIDN'T COME TO MY PARTY LAST NIGHT. HE MUST HAVE ______.
 Elicit ways of finishing the sentence. Highlight that there are often several possibilities, but Sts have to guess the exact ending you have on the piece of paper. If they say a correct sentence but not your original ending, say *Try again*. When they guess correctly, say *That's right*. Finally, show them the sentence you wrote on the piece of paper.
- Focus on the instructions for a and tell Sts to look at their sentences. Explain that their bold sentences have blanks, and that the missing words are a verb phrase. Where Sts A have a sentence with a blank, Sts B have the completed sentence, and vice versa. The goal of the activity is for Sts to try and guess the missing verbs. Give Sts time to fill in the blanks either by writing their answers down or by thinking what the missing words might be.
- Now focus on **b** and **c**, and tell Sts to try guessing until
 they say the exact phrase their partner has. Stress that
 they have a maximum of three guesses. Sts **A** should
 begin by trying to guess the missing verbs in their first
 sentence. Emphasize that, when Sts make their guesses,
 they should say the whole sentence. When **A** guesses the
 missing verbs correctly, he / she writes it in the blank.
- Then Sts **B** try to guess their first verbs, and Sts continue taking turns.

EXTRA CHALLENGE At the end of the activity, you could get Sts to turn over the sheets and try to recall the verbs by reading out the sentences one by one. Say "blank" or make a noise where the missing verbs are, and let the class call them out.

7B Two photos

A pairwork describing activity

Sts describe their photos to each other. Copy one worksheet per pair and cut into **A** and **B**.

LANGUAGE

present continuous, verbs describing body language, feelings adjectives, describing photos

This photo looks as if it was taken in the family's living room.

In the foreground...

In the center (of the photo), there is / there are... In the background...

- Before Sts start the activity, you might like to elicit or write on the board the phrases from Language.
- Put Sts in pairs, **A** and **B**, ideally face to face, and give out the worksheets. Make sure Sts can't see each other's worksheets.
- Explain that they both have different photos and have to describe them to each other. Tell Sts that they should focus on the people and their body language, and say who they think they are, what they think they're doing, and how they might be feeling. Demonstrate if you can with a photo from the Student Book, or one you have looked up online. Give Sts a minute to look at their photo 1 and think about how they are going to describe it. Sts
 A start with their photo 1. Then Sts switch roles and Sts B describe their photo 1. Sts then repeat for photos 2.
- Monitor and help if necessary.
- Sts then look at their partner's photos to see if they agree with each other's interpretations of the photos.
- Get some feedback from various pairs.

8A Good laws?

A group speaking activity

Sts read about laws in different countries and discuss whether they think they are good or not. They then invent some new laws they would like to see introduced in their own countries. Copy one worksheet per student or per group of three or four Sts.

LANGUAGE

passive (all forms), crime and punishment vocabulary

- Put Sts in pairs or small groups of three or four and give out the worksheets.
- Focus on the instructions and emphasize that all these laws are <u>real</u> laws. Tell Sts to look at the *Animals* section and read the two laws. Then set a time limit for Sts to discuss them (you can adjust the time limit as necessary if Sts have a lot to say). When the time is up, elicit some feedback to find out Sts' opinions.
- Now tell Sts to think of one new law related to animals. Monitor while Sts are talking, helping with vocabulary.
- Finally, get each group to explain their new law to the class. Get the class to vote if they think it is a good law.
- Repeat the process for the other topics.

8B TV political debate

A role-play activity

Sts discuss political ideas. Copy one worksheet per group of four Sts and cut into $\bf A \& B$ and $\bf C \& D$.

LANGUAGE

reporting verbs, media vocabulary
We promise to give free meals to all homeless people.

- Put Sts in groups of four and then put them in two pairs.
 Give out the worksheets. Ideally, Sts A and B should sit opposite C and D. If you have an odd number, you could have two Sts representing one political party and only one strong student representing the other.
- Go through the instructions. Highlight that Sts have to first decide how to defend their own policies, and then how to attack the opposition's policies. Stress that Sts are playing the role of politicians and it doesn't matter if they don't personally agree with the policies they have to defend.
- Set the scene by reminding Sts that it's a live TV debate the day before elections, and it's the politicians' last chance to convince viewers to vote for them.
- Set a time limit for Sts to prepare for the debate. Monitor and help with vocabulary if necessary.
- Sts now have their debate. Sts A and B begin by introducing their first policy and giving their reasons.
 Sts C and D then try to attack the policy, giving reasons.
 Next, Sts C and D introduce their first policy.
- When Sts have debated all the policies, ask Sts which ones they think would be a good idea in their country and why.

9A Tell me about...

A pairwork speaking activity

Sts complete circles and then use the information to explain their answers. Copy one worksheet per pair and cut into **A** and **B**.

LANGUAGE

vocabulary: clauses of contrast and purpose, e.g., in spite of, in order to, etc.

- Put Sts in pairs, **A** and **B**, and give out the worksheets. If possible, sit Sts face to face, so they can't see each other's worksheet.
- Focus on a and give Sts time to complete at least six circles. Point out that they each have different instructions for what to write.
- Now focus on **b** and tell Sts to take turns asking each
 other what they wrote in each circle and why. Encourage
 Sts to ask follow-up questions to get a conversation going.
 You could demonstrate the activity by asking a student
 about circle 1.
- When Sts have finished asking about what they have written in all the circles get some feedback.

9B Give your opinion

A group board game

Sts review countable and uncountable nouns by moving around the board and trying to talk for a minute about their opinion on different statements. Copy one worksheet per group of three or four Sts. You also need one die per group and one token per student.

The emphasis of the activity is fluency, but the teacher and Sts should also watch out for mistakes with the target language.

LANGUAGE

countable and plural nouns

- Put Sts in groups of three or four. Give each group the worksheet, a die, and enough tokens.
- If you don't have enough dice, give each group a coin. Sts toss the coin for their turn and move 1 for heads and 2 for tails.
- Each player puts a token on **START**.
- Explain the rules of the game: Sts take turns throwing the die and moving their token. If Sts land on a square with a statement, they must then talk for one minute about the topic on that square. They should first read out the statement, and then say what they think. Ask someone in each group to monitor the time. If Sts successfully speak for one minute about the subject, they can keep their token where it is. If they "dry up" before the minute is up, they must move their token back to the last square it was on. If they land on a blank square, their turn is over and the next person plays.
- Before Sts start, remind them that the main emphasis of the activity is fluency.
- The first student to reach **FINISH** wins.
- When everyone has finished, highlight any common or important errors with the target language and get Sts to provide the correct answers.

10A Science quiz

A quiz about natural sciences

Sts review quantifiers by taking a true / false science quiz. Copy one worksheet per pair and cut into **A** and **B**.

LANGUAGE

quantifiers, animal vocabulary each, all, neither, etc.

- Put Sts in pairs, **A** and **B**, and give out the worksheets.
- Focus on **a** and give Sts time, e.g., five minutes, to circle the correct quantifier in each sentence.
- Check answers, by eliciting the quantifiers only.
- A 1 Most 2 All the 3 anything 4 either 5 None
 6 all 7 any
 B 1 both 2 no 3 Every 4 Most 5 Both 6 any 7 nor
- Tell Sts to read the information again and to remember the explanation for each sentence.
- Now focus on **b** and tell Sts **A** to read all their sentences to Sts **B**, who have to guess whether they are true or false.

- Encourage them to try and give an explanation for their answers and to use their own words when giving the explanation for a wrong answer.
- Make sure Sts switch roles.
- At the end of the activity, find out who got the most answers correct.

10B General knowledge quiz

A quiz on a range of subjects

Sts review articles by completing quiz questions and try to answer them in pairs. Copy one worksheet per student.

LANGUAGE

definite and indefinite articles

- Put Sts in pairs and give out the worksheets.
- Focus on **a** and set a time limit for Sts to complete the questions. They can do this individually or in their pairs.
- Check answers.

```
1 - 2 the, the 3 a 4 the 5 the, the 6 - 7 - 8 the, the 9 the, - 10 -, - 11 the 12 -, - 13 the 14 a 15 a 16 the, the 17 -, the 18 the, the 19 a, - 20 the 21 - 22 a, an 23 the, a 24 the 25 -, -
```

- Focus on **b** and set a time limit, e.g., five minutes, for Sts to try to answer as many questions as possible.
- When time is up, check answers, making sure Sts use the article correctly in their answers. Find out which pair had the most correct answers.
- 1 Peru and Bolivia
- 2 Buzz Aldrin
- 3 4
- 4 The Indian Ocean
- 5 Mont Blanc
- 6 25
- 7 Blue for Caucasian babies, gray or brown for babies of African or Asian descent.
- 8 The Bald Eagle
- **9** "P" on both "QWERTY" and "AZERTY" keyboards. NB: You may wish to check the keyboard type used in your country, as there are sometimes national differences.
- 10 Dogs
- 11 Neptune
- 12 The most common answer amongst researchers in this area is that there are slightly more men than women.
- 13 4: England, Scotland, Wales, Northern Ireland
- 14 Apple
- **15** 5
- **16** Aries
- 17 New Zealand
- 18 Yuri Gagarin
- 19 Switzerland
- 20 The Great Wall of China
- 21 Chickpeas
- 22 No, it's an arachnid.
- 23 Orange
- 24 Russia
- 25 light

Review

Questions to review vocabulary, verb forms, and tenses

Sts ask each other questions about key vocabulary areas, using a range of tenses and verb forms from the Student Book. This could either be used as a final "pre-test" review or as an oral exam. Copy and cut up one set of cards per pair.

LANGUAGE

grammar and vocabulary of the book

- Put Sts in pairs. Give each pair a set of cards face down. Sts take turns picking up the top card and talking to their partner about the topic on the card, using the prompts.
- Tell Sts to keep their cards and then if there is time, to switch cards with their partner.
- Encourage Sts to ask follow-up questions.
- Monitor, help, and correct if necessary.

NON-CUT ALTERNATIVE Give one worksheet per pair. Give Sts time to read through the cards. They take turns asking their partner questions on one topic. They continue until they have used up all their topics.

COMMUNICATIVE Tell me about it

Student A Instructions

Read the instructions and write your answers in the correct place in the chart.

In number 1, write your first name.

In number 2, write the name of a café or restaurant you often go to.

In number 3, write the name of the last movie you really enjoyed.

In number 4, write the place you went to on your last vacation.

In number 5, write the name of an app you use a lot.

In number 6, write the number of years you've been living in this town / city.

In number 7, write your favorite day of the week.

In number 8, write a date that is important for you.

In number 9, write the name of the person in your family you get along with best.

In number 10, write two things you like doing in your free time.

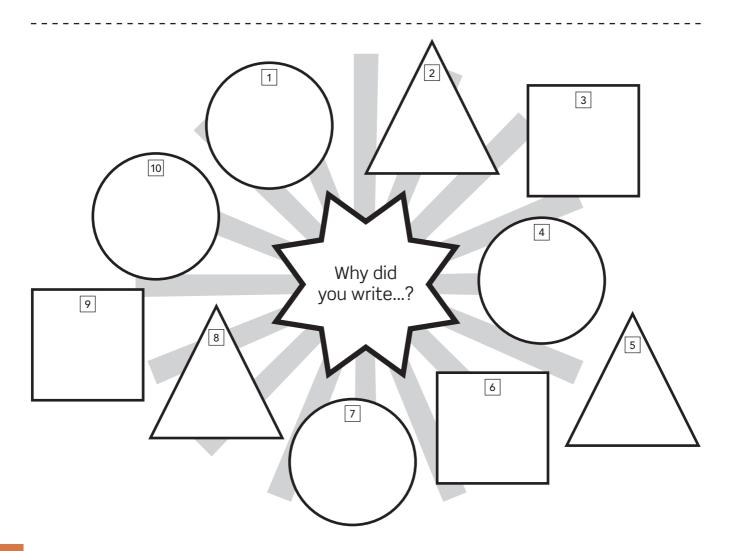
b Exchange charts with **B**. Ask **B** to explain his / her answers. Ask for more information.

(Why did you write "4"?

Because I've been learning English for 4 years.

(Where did you study before?

Now answer **B**'s questions.



COMMUNICATIVE Tell me about it

Student B Instructions

Read the instructions and write your answers in the correct place in the chart.

In number 1, write your first name.

In number 2, write the number of years you've been learning English.

In number 3, write your favorite food or drink.

In number 4, write the name of a website you've used to improve your English.

In number 5, write the last gadget you bought.

In number 6, write the name of a TV show you've been watching recently.

In number 7, write the name of a game you play a lot, e.g., on your phone.

In number 8, write a number that is important to you in some way.

In number 9, write the name of a sport you like watching or playing.

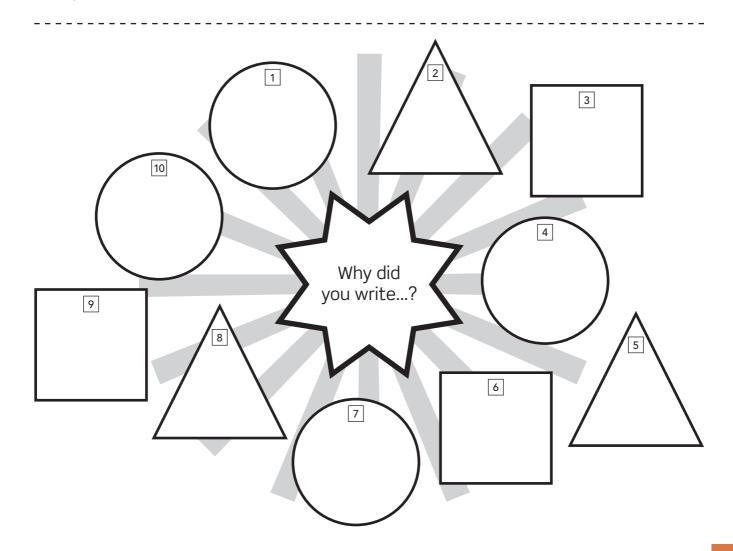
In number 10, write the name of your oldest friend.

- **b** Exchange charts with **A**. Answer **A**'s questions.
- Ask **A** to explain his / her answers. Ask for more information.

(Why did you write "Starbucks"?

Because I often go there for coffee.

(Why do you like it?



1A COMMUNICATIVE Ask me a question

a In pairs, read the questions and think about what the missing words are. Don't write them in.

Yo	ur home
1	Where live?
2	How long lived there?
3	Who live ?
4	What like most about your home?
5	Is anything you like about your neighborhood? Why not?
Ge	etting around
1	How usually get work (or school / college)?
2	How long take?
3	drive? car ?
4	often you public transportation?
5	the best way get your town / city?
	ee time
1 2	What enjoy doing in your free time? of music listen ?
3	How go out during the week?
4	sport(s) like playing?
5	time do you spend on social media every day?
	estyle
1	How tea or coffee drink day?
2	hours sleep at night?
3	What do relax?
4	What do do keep healthy?
5	What the last live event you went ?
Tra	avel
1	What's beautiful place you been to?
2	Where you going for your next vacation?
3	think it's better travel alone with other people?
4	prefer taking vacations your country or abroad?
5	Have been an English-speaking country?
Fa	mily
1	people there in your immediate family?
2	in your family most like talking?
3	prefer spending time , family friends?
4	How much know your family tree?
5 Ch	When last time all family did something together?
	Where born?
1 2	
3	Which high school go ? What best / worst subject?
4	ever cheated on a test? get caught?
5	When you were a child, what want be when you grew up?
	male or female relative (e.g., brother, nephew, aunt, grandmother)
1	name?
2	How old ?
3	do?
4	look ? (appearance)
5	like? (personality)

b Choose a topic. Interview your partner. Ask for more information.

1B COMMUNICATIVE What's in a signature?

- a On a piece of paper, write Yours sincerely and your signature underneath.
- b Look at the signatures of some famous people. Match the names to the signatures. Do you know anything about these people's personalities?

Barack Obama Usain Bolt Leo Tolstoy 3 Paris Hilton Charles Schultz Charles Dickens Elijah Wood Paul McCartney Sean Connery Damien Hirst 2 3 1 4 7 6

9

Read the information about interpreting someone's personality from their signature. With your partner, look at the signatures above again and interpret them.

How you write your name

Your first name represents your private self, and your last name represents your public self. If you use only initials for your first name or surname, it means you are more secretive and protective about that part of your personality. Is there a space between the first name and surname? The bigger the space, the more you want to keep those two parts of your personality separate.

8

Size

The part of the signature (first name or last name) that is bigger is the most important part of your personality. So, if it's the first name, for example, you care more about your private self. If both are big, you are very confident. Capital letters suggest that you are arrogant or big-headed. If you have very small writing, you may be insecure or have low self-esteem.

10

What your signature says about you

Legibility

If the signature is easy to read, you have clear ideas and objectives, but if it's difficult to read, it may mean you're disorganized or indecisive and maybe also quite secretive. The more illegible the signature is, the less assertive you are.

Angle

If the signature goes up, it means you work hard to overcome problems. You are determined, optimistic, and ambitious. If the signature goes down, it means that you get depressed when you have problems, and you aren't very self-confident. A horizontal signature, one that goes straight, means that you are well-balanced, emotionally stable, and generally satisfied with life.

d Now look at your partner's signature and try to interpret it. Do you both agree with the interpretation of your signatures?

2A COMMUNICATIVE Ask the doctor

A Role-play 1

You're a family doctor. B is your patient.

You've just finished medical school, and today is your first day in this office. You feel very enthusiastic! At medical school, they taught you to find out as much as you can about a patient when you first meet them. You're a great believer in alternative medicine like homeopathy and acupuncture. You really believe that some conditions can be better treated using alternative remedies, e.g., hypnotherapy for people with phobias or weight problems.

- Find out as much information as you can about the patient, e.g., age, job, family life, previous illnesses, operations, etc.
- Ask the reason for today's visit. Find out how long he / she has had this problem.
- You don't like the medicine the patient usually takes, Calmozone. You prefer a natural, homeopathic one called Tranquilium.

B will start.



Role-play 2

You're a patient. B is your family doctor.

You know your doctor very well because you make an appointment to see him / her at least once a week. You're a favorite patient! You think of him / her as a friend and that's why you call him / her by his / her first name (Chris) and not Dr. Jones.

- Today, you've made an appointment with the doctor because you've got some very strange symptoms (decide what they are), and you're convinced that you have a problem with your heart. You want the doctor to take you seriously and agree with what you think is the problem.
- Explain all your symptoms to the doctor.
- Ask the doctor to check your blood pressure and take your pulse.
- Tell him / her that you'd like to see a specialist. Be prepared to argue with him / her if necessary.

You start the conversation.

Hi, Chris. How are you?

B Role-play 1

You're a patient. A is your family doctor.

You haven't been to the doctor's for about a year, so you're really surprised to see that you have a new family doctor. He / she's very young! What experience does he / she have? You'd known your previous doctor all your life. He knew all about your fear of flying and was very sympathetic to the problem. You're going on vacation next week – by plane. Your old doctor always prescribed Calmozone, a tablet that relaxes you when you fly.

If you take two before the plane takes off, you don't feel nervous. You know what you want – Calmozone! If you don't get it, you can't go on vacation. You aren't very convinced by alternative remedies, especially hypnotherapy and homeopathy!

- Answer any questions the doctor asks you. Explain the reason for today's visit.
- Ask the doctor to prescribe Calmozone and explain why you need it.
- Only accept an alternative remedy you feel completely happy with.

You start the conversation.

Good morning, doctor. You're new, aren't you?

Role-play 2

You're a family doctor. A is your patient.

You're fed up and exhausted! The government spending cuts mean that today you've worked for eight hours on your own in the office and there's still paperwork to do. You want to go home! Unfortunately, you have one more patient to see and he / she is a nightmare! He / She comes to see you at least once a week, always with a different problem. You think he / she is a hypochondriac.

For some reason, this patient always calls you by your first name. You hate that!

- Ask him / her not to call you by your first name.
 Ask him / her to call you Dr. Jones.
- Ask him / her what his / her symptoms are (this week!) and how long he / she has had them.
- Give your diagnosis (decide what you think) and decide what medication (if any) to prescribe. You don't think he / she needs to see a specialist.



2B COMMUNICATIVE You're only as old as you feel

Read the statements. Put a cross on the line, showing to what extent you agree or disagree with each one. The older people become, the less productive they are. Disagree Agree The cultural gap between young and old people has widened considerably, and consequently they have much less in common these days than in the past. Disagree Agree Older people should be paid more than younger people because they have more experience. Disagree **Agree** My culture values the young more than the elderly. Disagree **Agree** Men tend to age better than women. Disagree Agree "Age and size are only numbers. It's the attitude you bring to clothes that make the difference." (Donna Karan, fashion designer) Disagree **Agree** The older people are, the less adventurous they are about what they wear. Disagree Agree Fashion designers design for the young, but the young often can't afford them. Disagree **Agree** Young people don't care about being warm or comfortable, they only want to look good. Disagree Agree It is a fact that women can wear any clothes that are designed for men, but men can't wear most clothes that are designed for women. Disagree Agree

b Work in small groups. Discuss each of the statements.

3A COMMUNICATIVE Talk about it

something you wanted that you recently bought

- What exactly did you buy?
- Why had you wanted it for so long?
- Did you do any research before you bought it? How?
- Where did you buy it?
- Have you been using it much since you bought it?



a time you went for an interview for a job or school

- What job / school was it for?
- Where had you found out about the job / school?
- How did you feel before the interview?
- Were there any questions you found hard to answer? What were they?
- Did you get the job / get into the school?



a time you had a really bad restaurant meal

- When / Where did you have it? Who with?
- Why had you decided to go to this particular restaurant?
- Why was the meal so bad?
- Were you or any of the other people sick afterwards?
- Did you complain? If not, why not?



a time when someone stole something from you (or someone you know)

- What was taken?
- What had you been doing just before it was stolen?
- How did you feel after you realized it had been stolen?
- Did you call the police? Were they helpful?
- Did you ever get it back?



a time when you overslept and missed something important

- What important thing were you going to do that day?
- Had you gone to bed very late the night before? Why?
- Had you set an alarm?
- How late did you wake up? What did you do?
- What happened in the end?



a time when your parents were very angry with you about something

- How old were you?
- Why did they get angry? What had you done / been doing?
- How did your parents find out?
- Did they punish you? How?
- Have your parents forgotten about it?



a time you met or were very close to a celebrity

- When did it happen?
- Where were you?
- What were you doing?
- Which celebrity did you see?
- What was he / she doing there?
- Did you speak to him / her? What about?
- Did you take a photo of him / her?



a time you won something

- What was it?
- When? Where? How old were you?
- Were you expecting to win?
- How did you feel when you realized you'd won?
- Did you celebrate? What did you
 do?




a vacation you didn't enjoy

- Where / When was it?
- Who went?
- Had you been there before?
- What did you do there?
- Why didn't you enjoy it? Did you ever go there again?



3B COMMUNICATIVE Tell the story

















4A COMMUNICATIVE In 20 years

- Discuss each prediction with your group. Decide:
 - a if you think it will happen.
 - **b** if you think it will be a good thing.
 - 1 People will be mostly reading print books and e-readers will have declined in popularity.




2 The number of people learning foreign languages will have fallen because apps will translate everything simultaneously.



3 There will be no retirement age. People will be working until 70 and even beyond.



4 We will have established a colony on Mars.



The bicycle will have replaced the car as the main form of private transportation in towns and cities.



People will have stopped using social media sites like Facebook and Twitter and returned to face-to-face communication.



7 An increasing number of jobs will have been replaced by robots.



8 We will be mainly watching movies with computeranimated actors who will have replaced human actors.



9 Families will be getting smaller and the birth rate will have dropped even further.



10 We will be seeing much more women's sports on TV because it will have greatly increased in popularity.



11 Life expectancy will have gone down in the developed world because of unhealthy eating habits.



12 It won't be necessary for anyone to learn to drive because we'll be using self-driving cars.



4B COMMUNICATIVE Finish the sentences

As soon as we've arrived at the hotel	Continue taking the antibiotics until
What are you going to do when	Don't disturb the boss unless
I'll give you a call after	Let's take the GPS in case
I'll do the dishes if	I'm going to buy a motorcycle as soon as
I'm sure your husband will understand if	We'll be having a barbecue tomorrow unless
Shh! Don't make a noise in case	Unless you hurry up
We could go for a walk after	If his wife has told him to do it
We must say goodbye to Louise before	We need to book the vacation soon in case
If you're not feeling better tomorrow,	We're going to celebrate when
You might get an electric shock if	I won't be able to start cooking dinner until

5A COMMUNICATIVE Would you survive?



You're walking on a beach on your own. You walk on some sand and you begin to sink very quickly. It's quicksand! What would you do?



You're in a tall building. Suddenly, you can smell smoke and everything feels quite hot. The building's on fire! What would you do?



You're walking in a forest when suddenly you feel a terrible pain in your leg. You've been bitten by a snake that you think is poisonous. What would you do?



You're camping in a forest, and decide to go for a walk. Suddenly, you come face-to-face with a black bear. It looks ready to attack you! What would you do?



You're in a city street and suddenly shooting starts between two rival gangs. What would you do?



You're swimming in the sea when you see the dark fin of a shark approaching you. What would you do?

The answers

- 1 The good news is, you can't sink all the way down because, like in water, your body floats. Take off anything heavy, though, like a backpack or a camera. You need to try and create space between your legs and the sand by moving them slowly but continuously, and move slowly up until you can get out.
- 2 Don't try to put the fire out! Leave the building and pull a fire alarm on your way out if you can. Touch every door before you open it. If it's hot, it means there's fire on the other side and you should find a different way. If there's too much smoke, get closer to the floor. Once you're out of the building and in a safe place, call the emergency services.
- 3 Wash the bite with soap and water as soon as you can. Keep the area where the bite is lower than your heart. Wrap a bandage tightly around your leg above the bite to help slow the poison until you can get medical help. Don't suck out the poison and don't tie the bandage too tight.

- 4 Lie still and quiet. An attack by a mother bear often ends when the person stops fighting. Don't run or climb a tree as a bear can run much faster than you, and is an expert at climbing trees. If you lie still and the bear still attacks you, try to scare it away by hitting it with anything you can find. Try to aim for the eyes or nose if possible.
- 5 Get down on the ground and stay there. Lie flat on your stomach. If there are cars, lie down behind one of the wheels. If there are no cars, lie in the road right next to the sidewalk. Don't run away because that will only draw attention to you and you could be shot by mistake.
- **6** Your only hope if the shark attacks you is to try to hit the shark in the eyes, which is the area most sensitive to pain.

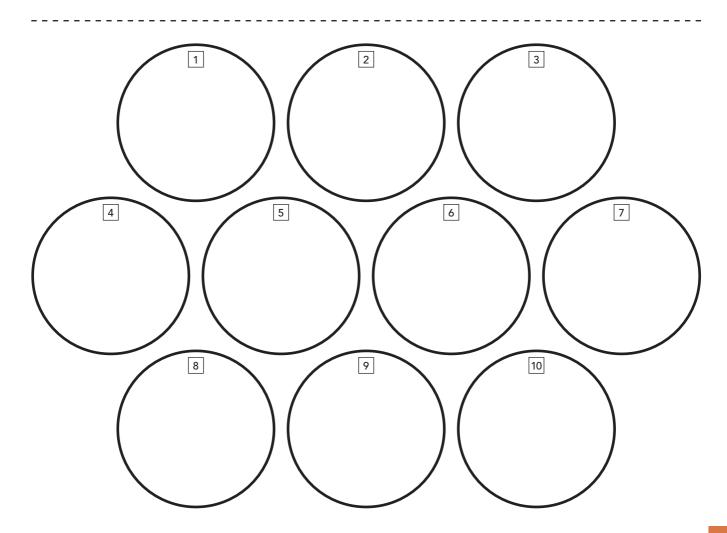
5B COMMUNICATIVE Wishes

Student A Instructions

- a Write something in at least seven of your circles.
 - Circle 1: a well-known person you wish you could meet or could have met
 - Circle 2: a new gadget you wish you had
 - Circle 3: a name you wish your parents had called you (instead of the one they gave you)
 - Circle 4: something you wish the local government would do to improve your town / city
 - Circle 5: a concert or sporting event you wish you'd been able to go to
 - Circle 6: something you wish people wouldn't do in the movie theater
 - Circle 7: an activity you wish you didn't have to do every day
 - Circle 8: a language (other than English) you wish you could speak
 - Circle 9: something you wish you had learned to do when you were younger
 - Circle 10: something you wish you hadn't spent money on
- **b** Give your sheet to **B**. He / She will ask you to explain what you have written.
- Ask **B** to explain what he / she has written.

(Why did you write "Breaking Bad" in circle 1?

Because I wish they had made more seasons of it. I love it.)



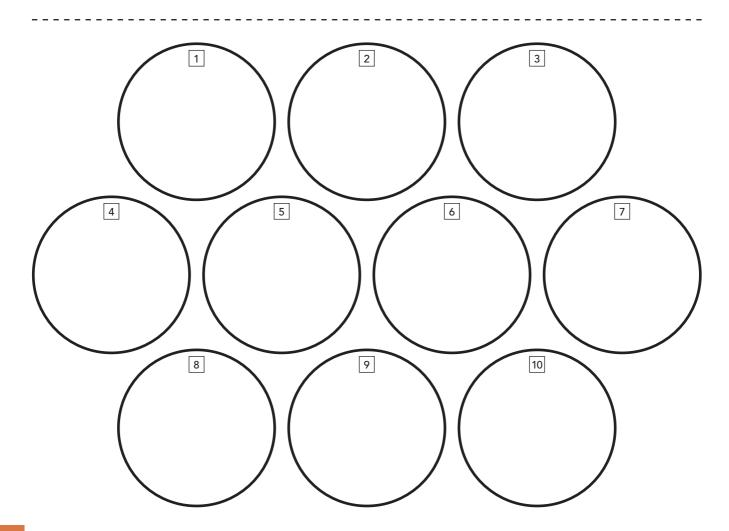
5B COMMUNICATIVE Wishes

Student B Instructions

- a Write something in at least seven of your circles.
 - Circle 1: a TV drama or comedy you wish they had made more seasons of
 - Circle 2: something you wish drivers or cyclists would or wouldn't do
 - Circle 3: somebody you wish you could see more often
 - Circle 4: somewhere you wish you had a house or apartment
 - Circle 5: a free-time activity you wish you had more time to do
 - Circle 6: a group or singer you wish would come and play in your city
 - Circle 7: something you wish hadn't been invented
 - Circle 8: something you wish people wouldn't do on social media
 - Circle 9: something annoying you wish someone in your family wouldn't do
 - Circle 10: something you wish you hadn't done when you were younger
- **b** Give your sheet to **A**. He / She will ask you to explain what you have written.
- Ask A to explain what he / she has written.

(Why did you write "Salvador Dali" in circle 1?

Because I wish I could have met him. He was a great artist.)



6A COMMUNICATIVE usually, used to, get used to

Student A

Complete the questions with an appropriate verb phrase from the box in the correct form. You don't need to use all the phrases.

Do you usually		•
	?	,
	?	,
Did you use to	?	?
	?	,
)
Do you think you		
could get used to)
	?	,
	?	,

- Ask **B** your questions.
- Answer B's questions.

(read) everything on a tablet

(study) in the evenings or at night

(share) a bedroom with a brother or sister

(eat) a lot of sweets when you were a child

(cook) for yourself

(watch) cartoons on TV when you were young

(buy) books and music online

(live) in the UK or the US

(cheat) on exams at school

(go) to bed before midnight

(not eat) meat

(have) only two weeks vacation a year

Student B

Complete the questions with an appropriate verb phrase from the box in the correct form. You don't need to use all the phrases.

Do you usually	
Did you use to	
Do you think you	
could get used to	
	3

- Answer A's questions.
- Ask A your questions.

(have) a favorite toy

(bicycle) to work or school

(get up) at 5:30 every morning

(listen) to music in the car

(celebrate) your birthday

?

(live) on your own

(read) a lot when you were a child

(drive) on the left

(live) without having access to the internet

(watch) TV in the morning

(hate) a particular food or drink when you were a child

> (go) to the hair stylist's more than twice a month

6B COMMUNICATIVE Gerund or infinitive?

Student A

а	Complete the VERB column with the correct form of the verbs in parentheses.	 	VERB
	1 Could you manage for a week without your phone? (live)	!	
	2 Do you ever get the chance to practice English outside class? (speak)	i	
	3 If you really hated your friend's partner, would you pretend him / her? (like)	1	
	4 Is there any kind of housework you can't stand (do)	1	
	5 Would you ever risk something that was past its sell-by date? (eat)		
	6 Is there anything that you think you ought to give up ? (do)	i	
	7 What kind of things do you tend about? (worry)	FOLD	
	8 Did your parents let you in the street when you were a child? (play)	Ĭ.	
	9 Do you have a good memory, or do you sometimes forget things? (do)	i	
	10 Is there a city or country that you really want ? (visit)	1	
	11 Are there any apps you'd recommend (get)	!	
	12 Would you prefer a week on the beach or a week in the country? (spend)	į	
		1	
р	Ask your partner the questions in a .	1	
C	Answer B 's questions.		
St	cudent B		
а	Complete the VERB column with the correct form of the verbs in parentheses.	 	VERB
	1 Do you think it's worth a medical check-up every year? (have)	1	
	2 Is there anything that really needs to your house or apartment? (do)	!	
	3 Have you ever tried flat pack furniture? (assemble)		
	4 Can you imagine to another country? (emigrate)	i	
	5 Would you rather an e-book or a printed book? (read)	I I	
	6 Are there any jobs in the house that you don't mind ? (do)	1	
	7 Do you remember your best friend for the first time? (meet)	FOLD	
	8 Have you ever had to stop a type of food because you were allergic to it? (eat)	_O	
	9 Did your parents ever make you something you really didn't enjoy? (learn)	l I	
•	10 Do you think that you'll continue English next year? (study)	!	
	11 Is there a movie you're looking forward to in the movie theater? (see)	 	
•	12 Is there a TV show you can't help even though you don't think it's very good? (watch)		
b	Answer A's questions.	! !	
	Ask your partner the guestions in a	I I	

7A COMMUNICATIVE Guess my verb


Student A

а	Complete the bold sentences in a natural way using a verb phrase.
	1 Greg's really late. He may have
	2 You can't have finished that book. You only started it yesterday and it has over 600 pages!
	3 Maria looks so tired. She can't have last night.
	4 You should have come with us last night. We had a great time!
	5 Ellie usually calls me on my birthday, but this year she didn't. She must have
	6 I don't have my wallet with me! I must have left it at home.
	7 My neighbor just bought a really expensive new car. She might have!
	8 It's your own fault you got sunburned! You ought to have put on sunscreen.
	9 Have you seen Kathy's huge engagement ring? It must have!
	10 They can't have gone out. Their car's outside.
	11 I've got a stomachache. I shouldn't have
	12 Michelle isn't in her office. She may have gone home. She wasn't feeling very well.
Ь	Read sentence 1 to B , who has the completed sentence. If you say what B has, he / she will say "That's right," if not, he / she will say "Try again." You can have another two tries. If none of your endings are what B has, B will tell you his / her ending.
С	Now listen to B invent an ending for sentence 2. If it is the same as what you have, say "That's right," if not, say "Try again." B can have another two tries. If none of B 's endings are what you have, tell B your ending.
St	Complete the bold sentences in a natural way using a verb phrase.
	1 Greg's really late. He may have gotten lost.
	2 You can't have You only started it yesterday and it has over 600 pages!
	3 Maria looks so tired. She can't have slept very well last night.
	4 You should have last night. We had a great time!
	5 Ellie usually calls me on my birthday, but this year she didn't. She must have forgotten.
	6 I don't have my wallet with me! I must have
	7 My neighbor just bought a really expensive new car. She might have won the lottery!
	8 It's your own fault you got sunburned! You ought to have
	9 Have you seen Kathy's huge engagement ring? It must have cost a fortune!
	10 They can't have Their car's outside.
	11 I've got a stomachache. I shouldn't have eaten so much.
	12 Michelle isn't in her office. She may have She wasn't feeling very well.
Ь	Now listen to A invent an ending for sentence 1. If it is the same as what you have, say "That's right," if not, say "Try again." A can have another two tries. If none of A 's endings are what you have, tell A your ending.
C	Read sentence 2 to A , who has the completed sentence. If you say what A has, he / she will say "That's right," if not, he / she will say "Try again." You can have another two tries. If none of your endings are what A has, A will tell you his / her ending.

7B COMMUNICATIVE Two photos

Student A


- a Look carefully at your photo
 1. Then describe it in detail
 to **B**, focusing on the people
 and their body language. Say
 who you think they are, what
 you think they're doing, and
 how they might be feeling.
- b Listen to **B** describe his / her photo. Try to visualize it.
- Repeat with your second photos.
- d Show your photos to **B** and see if he / she agrees with your interpretation of the photos.





Student B

- a Listen to A describe his / her photo 1. Try to visualize it.
- b Now describe your photo 1 in detail to **A**, focusing on the people and their body language. Say who you think they are, what you think they're doing, and how they might be feeling.
- Repeat with your second photos.
- d Show your photos to A and see if he / she agrees with your interpretation of the photos.





8A COMMUNICATIVE Good laws?

- a Read about some existing laws in different countries. In pairs or small groups, discuss whether you think each law is a good one, and whether you would like to have it in your country.
- **b** For each section write one new law that you would like to see introduced in your country.

Animals

1 Poland

If you have a dog, it must always wear a muzzle and be kept on a leash when you take it for walks.



2 Sweden

All animals that are kept inside a house / apartment must have access to natural light.

3 New law

The environment

1 Norway

When you buy a bottle or a can of drink you have to pay a deposit. When the bottle or can is empty, you take it back to a recycling center where your deposit is refunded.



2 Mexico

There is a complete ban on free plastic bags in Mexico City. Customers are charged if they want them, and the bags must be biodegradable.

3 New law

On the road

1 Germany

People who want to get a driver's license have to take a first-aid training course. They must also carry a first-aid kit in their cars.



2 Spain

Car drivers are not allowed to wear flip-flops while driving.

3 New law

Food and health

1 Brazil

All Brazilian state-school children are given one free meal at school every day. 70% of this food has to be fresh, and the other 30% must come from local family farmers.



2 Japan

There is a special tax on food or drink which the government considers to be unhealthy. People who want to buy these things have to pay a lot more than they would for healthier options.

3 New law

In the street

1 Iceland

Teenagers between the ages of 13 and 16 are not allowed to be outdoors after 10:00 at night unless they are on their way home from a recognized event organized by a school, sports organization, or youth club. During the summer months, they can be outdoors for two hours longer.



2 United States

In most places in the US, people can take pictures of anyone they want to in a public place without getting their permission.

3 New law

8B COMMUNICATIVE TV political debate

Students A & B

You're the leader and deputy leader of a local political party. Tonight, you're going to appear "live" on TV in a face-to-face debate with the leader and deputy leader of the opposition party.

- a Prepare some ideas to <u>defend</u> your party's five policies before the interview. Think of reasons why your policies are good ideas. Make notes. Add one new policy of your own.
- Now prepare some other ideas to <u>attack</u> your opponent's policies. Think of reasons that explain why the other party's policies aren't good ideas. Make notes.
- C Sit opposite C & D and take turns presenting and debating your policies.

Your party's policies

- To ban all dogs from downtown
- To close downtown to traffic on Saturday mornings from 9:00 a.m. 1:00 p.m.
- To promote tourism in the town by organizing a big sporting event (decide what)
- To introduce strict fines for people who download music or movies from the internet without paying
- To ban fast food restaurants near all schools and universities

Your opponent's policies

- To ban cyclists from using all main roads
- To make it compulsory for everyone to vote in local elections
- To make tourists pay a tax when they come into the country
- To make dance clubs and restaurants downtown close before 11 p.m. during the week
- To give free internet access to all homes and mobile devices

Students C & D

You're the leader and deputy leader of a local political party. Tonight, you're going to appear "live" on TV in a face-to-face debate with the leader and deputy leader of the opposition party.

- a Prepare some ideas to <u>defend</u> your party's five policies before the interview. Think of reasons why your policies are good ideas. Make notes. Add a new policy of your own.
- b Now prepare some other ideas to <u>attack</u> your opponent's policies. Think of reasons that explain why the other party's policies aren't good ideas. Make notes.
- C Sit opposite A & B and take turns to present and debate your policies.



Your party's policies

- To ban cyclists from using all main roads
- To make it compulsory for everyone to vote in local elections
- To make tourists pay a tax when they come into the country
- To make dance clubs and restaurants downtown close before 11:00 p.m. during the week
- To give free internet access to all homes and mobile devices

Your opponent's policies

- To ban all dogs from downtown
 To close downtown to traffic on
- Saturday mornings from 9:00 a.m. 1:00 p.m.
- To promote tourism in the town by organizing a big sporting event
- To introduce large fines for people who download music or movies from the internet without paying
- To ban fast food restaurants near all schools and universities

9A COMMUNICATIVE Tell me about...

Student A

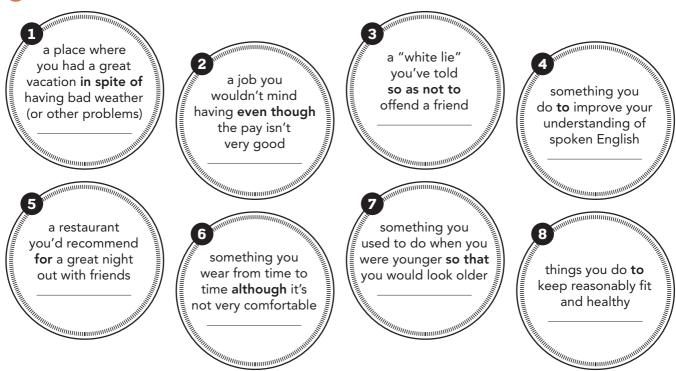
a Look at the circles. Try and write something in at least six of them.



b Ask **B** what he / she wrote in circle 1, and why. Continue with the other circles.

Student B

a Look at the circles. Try and write something in at least six of them.



b Ask **A** what he / she wrote in circle 1, and why. Continue with the other circles.

9B COMMUNICATIVE Give your opinion

29	30			
		FIN	ISH	
28	27	26	25	24
	Modern furniture is usually less	GO FORWARD FOUR SPACES	All uniforms should be unisex, with	GO FORWARD ONE SPACE
	comfortable than old-fashioned		shorts or pants for both men	//
	furniture.		and women.	
19	20	21	22	23 Hotel and
GO FORWARD	Parents should teach their children	GO FORWARD TWO SPACES	If you want to get information about	restaurant staff in my country are
SIX SPACES	good manners . It's not the		an illness, the	usually friendly and efficient.
>>>	teacher's job.		worst place to look is online.	drid driviolorie.
18	17	16	15	14
Most of the news on TV is not worth	The police should not be allowed to	The most important thing to consider if	GO FORWARD TWO SPACES	The best way of testing students'
watching.	carry arms .	you are buying or renting an apartment	TWO SPACES	progress is through exams.
		is the amount of light and space .		tillough exams.
	10	11	12	13
9 Children these days	You should never	GO FORWARD	The clothes people	The most useful subjects to study
have too much homework.	travel abroad without booking	TWO SPACES	wear can tell you a lot about them.	in college are economics and
	accommodations in advance.	<i>>></i>		business.
			_	
8 Children's behavior	7 The best place to	6 The weather is a	5 GO FORWARD	4
today is much worse than	go on vacation is somewhere with	major influence on a country's economy	THREE SPACES	Friends are better at giving advice
it was in the past.	beautiful scenery .	and lifestyle.		than family.
1			2 GO FORWARD	3
	START		SEVEN SPACES	
			>>>)

10A COMMUNICATIVE Science quiz

Student A

- a Read the sentences. Circle the correct quantifier, and read the answers so that you can retell them from memory.
 - 1 Most / Most of thunderstorms happen at night.
 (False. Most happen late afternoon because the ground and air are warmest at that time of day. This heat fuels the storms. But thunderstorms can happen any time of the day if the conditions are right.)
 - 2 All the / All bones in our body continue to grow until we are 16 and then they stop growing.
 (False. Our bones continue growing until we are
 - **3** A snake can't see anything / nothing if both its eyes are closed.

(False. It can see through its eyelids.)

around 20.)

4 A new-born shark doesn't swim close to either / neither of its parents.

(True. As soon as it's born it swims away so that the mother doesn't eat it.)

- 5 No / None of the footprints or tire marks made on the moon are still visible today.
 - (False. Footprints from the astronauts who landed on the moon in 1969 could be there forever because there is no wind to blow them away.)
- **6** Twelve percent of every / all humans that have ever been born are alive at this very moment.

(True. The total human population today is around 7 billion. Scientist estimate that 57 billion people have existed since humans first evolved 200,000 years ago.)

7 Whales don't have any / no teeth.

(False. The whole family is divided into two types: toothed whales such as dolphins, and baleen whales which have a "filter feeder" instead of teeth, e.g., blue whales.)

- Bead your sentences to **B**, and ask if they are *True* or *False*. If **B** is wrong, tell him / her the answer, and give the explanation.
- **C** Listen to **B**'s sentences and say whether they are *True* or *False*. If you can, say why.

Student B

- a Read the sentences. Circle the correct quantifier, and read the answers so that you can retell them from memory.
 - 1 If a child's parents the both / both have blue eyes, it is impossible for the child to have brown eyes.
 (False. It is not common, but it is possible for the child to have brown eyes if both parents carry the brown-eye gene.)
 - 2 Almost no / none wild birds sing during the summer. (True. Birds usually sing during spring and early summer to establish a territory and attract a mate. By the middle of summer most birds have already mated, so there is no need for them to sing.)
 - 3 Every / All the time we sneeze, our heart stops for one second.

(False. Although it feels as if our heart stops for a very short period, it doesn't, it's just a change in pressure in our chests.)

4 Most / Most of fruit and vegetables (but not all) contain vitamin C.

(False. All fruit and vegetables contain some vitamin C. Among those containing the highest amounts are citrus fruits, kiwi fruit, broccoli, and green and red peppers.)

- 5 Both / Both of men and women who are left-handed live longer than people who are right-handed.
 - (False. Although some studies showed that right-handed people live longer, the figures were in fact misinterpreted. There is no connection between being right- or left-handed and life span.)
- 6 Children grow more quickly in the summer than in any / no other season.

(False. In most children, there will be weeks or months of slow growth. This will alternate with mini "growth spurts" when they grow more quickly and suddenly. Children tend to grow a little faster in the spring than during other times of the year.)

7 Neither dogs *or /nor* cats should be given cow's milk

(True. Neither of them have systems that can break down lactose, a chemical found in some types of milk. They should only be given water to drink.)

- **b** Listen to **A**'s sentences and say whether they are *True* or *False*. If you can, say why.
- Read your sentences to **A**, and ask if they are *True* or *False*. If **A** is wrong, tell him / her the answer and give the explanation.

COMMUNICATIVE General knowledge quiz

a Complete the questions with a, an, the, or – (nothing) where necessary.

1	What two countries is Lake Titicaca between?
2	Who was second person to walk on moon?
3	How many strings does bass guitar have?
4	In which ocean can you find Seychelles?
5	What's highest mountain in Alps?
6	What is 50% of 50?
7	What color are babies' eyes at birth?
8	Which bird is symbol of US?
9	What letter is to right of "O" on a keyboard?
10	Which animals were domesticated first: cats or dogs?
11	Which planet in our solar system is furthest from sun?
12	Who are more numerous in the world, men or women?
13	How many countries are there in UK?
14	What type of fruit is Granny Smith?
15	How many players can be on the court inbasketball game?
16	What is first sign of zodiac?
17	Which nation first gave women right to vote?
18	What was name of first man to be sent into space?
19	Which European country hasn't fought in war since 1815?
20	What is largest man-made structure on Earth?
21	What vegetable is hummus made from?
22	ls spider insect?
23	What color is "black box" flight recorder on plane?
24	What country does Volga river flow through?
25	Which travels faster: light or sound?



а



In pairs, see how many questions you can answer.

COMMUNICATIVE Review

Personalities

Tell your partner about somebody you know who is...

- very bad-tempered.
- incredibly absent-minded.
- extremely big-headed.
- rather tight-fisted.
- a little two-faced.

Your town

- In which part of your town / city do you live? (downtown, on the outskirts, etc.)
- What do you like best / least about your neighborhood?
- Are there any famous landmarks or sights in your town?
- Are there any problems with...?a homelessness b pollution c crime
- If you had to choose one adjective to describe your town, what would it be?
- Are you happy living in your town, or would you like to move?

2 Your style

- Do you have a lot of clothes that you never wear?
- Do you prefer wearing plain or patterned clothes?
- Do you consider yourself to be very trendy?
- What's your favorite item of clothing?
- Where do you tend to buy most of your clothes?
- Do you ever buy clothes online?

4 Your health

Tell your partner about a time when you, or someone you know,...

- needed stitches.
- fainted.
- had food poisoning.
- choked on something.
- had an allergic reaction to something.
- twisted their ankle.

5 Music

- When and where do you usually listen to music?
- What kind of music do you listen to?
- Did your parents listen to a lot of music when you were growing up? What kind?
- Is your taste in music similar in any way to your parents'?
- Do you tend to have friends who share your musical tastes?
- If you could be a world-class musician, what instrument would you choose to play?

6 The media

- How up-to-date are you with what's going on in the world?
- Where do you usually get the news from?
- Do you think news reporting in your country is objective or biased?
- What's the biggest story in the news right now?
- What kind of reviews do you usually read? Are you influenced by them?

7 Feelings

Tell your partner about a time you felt...

- really disappointed about something.
- a little homesick.
- very grateful for something someone did for you.
- proud because of something a friend or family member did.
- scared stiff before you had to do something.

8 The weather

Tell your partner about...

- the kind of weather you enjoy.
- the kind of weather you hate.
- the most extreme weather you have ever experienced.
- a vacation, trip, or excursion that was a disaster because of the weather.

9 Crime and punishment

- What are common crimes in your town / city?
- Have you, or someone you know, ever been the victim of a crime?
- What would you do to reduce crime?
- Have you or someone you know ever been on a jury?
- Do you enjoy...?
 - a reading detective novels
 - b watching TV crime shows

10 Advertising

Talk about...

- an ad (or TV commercial) you love.
- an ad that really irritates you.
- a brand that has a memorable logo or slogan.
- an ad that made you buy something.

Vocabulary activity instructions

2A Illnesses and injuries A pairwork vocabulary race

Sts race to think of answers to questions. Copy one worksheet per pair.

LANGUAGE

illnesses and injuries

- Put Sts in pairs and give out the worksheets. Tell Sts that they have to read the questions or definitions and write down as many answers as they can in three minutes. You could give Sts more time if you see that they need it.
- Check answers. Model and drill the pronunciation of any words your Sts find difficult to pronounce. The first pair to complete all the answers correctly wins, or the pair with the most correct answers at the end of the time limit wins.

2 blood pressure 3 sunburn 4 painkillers 5 get over
6 sniff / sneeze, cough 7 allergic reaction 8 lie down
9 faint, pass out, come around 10 flu 11 bleed
12 sprained 13 burn 14 bandage 15 food poisoning
16 choke 17 swollen 18 vomit, throw up

- Now focus on **Activation**. Put Sts in pairs and get them to discuss the questions.
- Get feedback.

2B Clothes and fashion A crossword puzzle activity

Sts read clues and complete the crossword. Copy one worksheet per student or one worksheet per pair.

LANGUAGE

clothes and fashion

- Explain to Sts that they are going to complete a crossword. Make sure they understand the difference between *across* and *down*.
- Either give each student a worksheet or put Sts in pairs and give each pair a worksheet. Tell Sts to write the words in the puzzle. Set a time limit, e.g., five minutes.
- If Sts worked individually, get them to compare with a partner, and then check answers. Model and drill the pronunciation of any words your Sts find difficult to pronounce.

ACROSS

8 scruffy 9 sleeveless 10 loose 14 classic 15 go with 16 denim 17 get changed

DOWN

1 old fashioned 2 striped 3 dotted 5 hooded 6 dress up 7 casual 11 suede 12 plain 13 fit

Now focus on **Activation** and put Sts in pairs, **A** and **B**. Sts **A** read a clue from the worksheet and Sts **B** (not looking at the worksheet) guess the word. Make sure they switch roles.

3A Air travel

An alphabet race

Sts race to complete sentences with the correct word. Copy one worksheet per student or one worksheet per pair.

LANGUAGE

air travel

- Put Sts in pairs and give out the worksheets to individual Sts or pairs. Focus on the instructions and tell Sts that they have to complete as many answers as they can in five minutes. Highlight that each word begins with a different letter of the alphabet. Point out that not all letters of the alphabet are used here. You may want to give Sts a little longer than five minutes, or stop the activity when one pair has finished.
- Check answers. Model and drill the pronunciation of any words your Sts find difficult to pronounce. The first pair to complete all the answers correctly wins, or the pair with the most correct answers at the end of the time limit wins.

B boarding pass C check-in desk D domestic E excess
 F fill in G gate I illegal J jet lag L long-haul
 M metal N noisy O online P pick up
 R runway S security T turbulence U unpack
 V visa W wait

• Now focus on **Activation**. Put Sts in pairs and tell them to turn the worksheet over. Sts test themselves by trying to go through the alphabet in order and remembering the words. They should add extra ones for as many letters as they can, e.g. *B boarding pass, baggage claim*, etc.

3B Adverbs and adverbial phrases

A vocabulary completion and differentiation activity

Sts complete the sentences with the correct adverb / adverbial phrase. Copy one worksheet per student or one worksheet per pair.

LANGUAGE

adverbs and adverbial phrases

- Put Sts in pairs and give out the worksheets to individual Sts or pairs. Tell Sts to circle the correct adverbs / adverbial phrases. Set Sts a time limit, e.g., five minutes.
- If Sts worked individually, get them to compare with a partner, and then check answers. Model and drill the pronunciation of any words your Sts find difficult to pronounce.

2 right now 3 late 4 hardly 5 in the end
6 specially 7 even 8 still 9 nearly 10 lately 11 Ideally
12 at the end 13 ever 14 near 15 hard 16 in fact
17 yet 18 actually 19 apparently 20 obviously
21 basically 22 eventually 23 gradually 24 certainly

- Now focus on **Activation**. Put Sts in pairs and get them to discuss each topic, giving as much information as possible.
- Get some feedback.

4A Weather

An information gap activity

Sts define words / phrases to help their partner complete a crossword. Copy one worksheet per pair and cut into **A** and **B**.

LANGUAGE

weather

- Put Sts in pairs, A and B, ideally face to face, and give out the crosswords. Make sure that Sts can't see each other's worksheets. Explain that A and B have the same crossword, but with different words missing. They have to describe / define words to each other to complete their crosswords
- Give Sts a minute to read their instructions. If they don't know what a word means, they can refer to **Vocabulary Bank** Weather p.156.
- Sts take turns asking each other for their missing words (e.g., What's 1 down? What's 3 across?). Their partner must define / describe the word until the other student is able to write it in his / her crossword. Sts should help each other with other clues if necessary.
- Monitor and make sure Sts are pronouncing the words and phrases correctly.
- When Sts have finished, get them to compare their crosswords to make sure they have the same words and have spelled them correctly.

5A Feelings

A vocabulary differentiation activity

Sts read sentences and guess the correct feeling adjective. Copy one worksheet per pair and cut into **A** and **B**.

LANGUAGE

adjectives of feeling

- Put Sts in pairs, **A** and **B**, ideally face to face, and give out the worksheets.
- Focus on the instructions in **a** and **b**, and give Sts time to read the sentences to each other and complete the words.
- Check answers. Model and drill the pronunciation of any adjectives your Sts find difficult to pronounce.

Student A

1 miserable 2 bewildered 3 stunned 4 devastated 5 fed up 6 grateful 7 desperate 8 offended 9 thrilled 10 homesick

Student I

1 down 2 upset 3 delighted 4 worn out 5 lonely 6 scared stiff 7 overwhelmed 8 terrified 9 proud 10 relieved Now focus on **Activation** and put Sts in pairs. Get them to test each other by acting out the feelings that they completed.

EXTRAIDEA If you think your Sts won't enjoy the miming / acting activity, you could tell them to do the activity again, but this time Sts **A** read the sentences in random order, Sts **B** should cover their worksheet and try to complete the adjectives from memory. Sts then switch roles.

7A Verbs often confused

A vocabulary discrimination activity

Sts circle the correct verb. Copy one worksheet per student or one worksheet per pair.

LANGUAGE

verbs that are often confused

- Either give each student a worksheet or put Sts in pairs and give each pair a worksheet. Give Sts time to circle the verbs
- If Sts did the activity individually, get them to compare with a partner, and then check answers. Model and drill the pronunciation of any verbs your Sts find difficult to pronounce.

```
2 advise 3 refuses 4 discuss 5 warned 6 wait
7 denied 8 lying 9 reminded 10 preventing
11 robbed 12 lent 13 avoid 14 realizes 15 laid
16 beat 17 matter 18 notice 19 mind 20 stole
21 win 22 rises 23 remember 24 arguing 25 expect
26 raising 27 hope 28 borrow
```

7B The body

A pairwork vocabulary race

Sts race to read a series of clues and write the words. Copy one worksheet per pair.

LANGUAGE

the body

- Put Sts in pairs and give out the worksheet pairs. Focus on the instructions and tell Sts that they have to complete as many answers as they can in five minutes. Highlight that each word begins with a different letter of the alphabet. You may want to give Sts a little longer than five minutes, or stop the activity when one pair has finished.
- Check answers. Model and drill the pronunciation of any words your Sts find difficult to pronounce. The first pair to complete all the answers correctly wins, or the pair with the most correct answers at the end of the time limit wins.

```
2 brush your teeth
3 thigh
4 touch your toes
5 lungs
6 waist
7 heel
8 bite your nails
9 wink
10 blow your nose
11 raise your eyebrows
12 yawn
13 hug
14 wave
15 shake hands
16 nod your head
17 elbow
18 stare
19 stretch
20 frown
```

Now focus on **Activation** and put Sts in pairs, **A** and **B**.
 Sts **A** read clues 1–10 from the worksheet and Sts **B** (not looking at the worksheet) guess the words. Then they switch roles and Sts **B** read clues 11–20 for Sts A to guess.

8A Crime and punishment

An alphabet quiz

Sts read the sentences and complete them with the correct word. Copy one worksheet per student or one worksheet per pair.

LANGUAGE

crime and punishment

- Put Sts in pairs and give out the worksheets to individual Sts or pairs. Focus on the instructions and tell Sts that they have to complete as many answers as they can in five minutes. Highlight that each word begins with a different letter of the alphabet. You may want to give Sts a little longer than five minutes, or stop the activity when one pair has finished.
- If Sts did the activity individually, get them to compare with a partner, and then check answers. Model and drill the pronunciation of any words your Sts find difficult to pronounce.

B burglar C committed E evidence F fraud
 G guilty H hacker I innocent J judge K kidnapped
 M mugger P proof Q question R robberies S stalker
 T theft V verdict W witnesses

Now focus on Activation and put Sts in pairs, A and B.
 Sts A read clues A–J from the worksheet and Sts B (not looking at the worksheet) guess the words. Then they switch roles and Sts B read clues K–W for Sts A to guess.

8B The media

A pairwork vocabulary race

Sts race to read definitions and write the answers into the spaces. Copy one worksheet per pair.

LANGUAGE

the media

- Put Sts in pairs and give out the worksheets.
- Focus on the instructions and point out that the missing letters are all consonants. Set a time limit for Sts to complete as many words as they can in the time limit.
- Check answers. Model and drill the pronunciation of any words your Sts find difficult to pronounce. The first pair to complete all the answers correctly wins, or the pair with the most correct answers at the end of the time limit wins.

2 headline 3 objective 4 journalist 5 paparazzi
6 sensational 7 freelance 8 censored 9 back
10 accurate 11 spat 12 clash 13 critic 14 reporter
15 host 16 editor

• Now focus on **Activation** and put Sts in pairs, **A** and **B**. Sts **A** read clues 1–8 from the worksheet and Sts **B** (not looking at the worksheet) guess the words. Then they switch roles and Sts **B** read clues 9–16 for Sts A to guess.

9A Business

An information gap activity

Sts define words / phrases to help their partner complete a crossword. Copy one worksheet per pair and cut into **A** and **B**.

LANGUAGE

business

- Put Sts in pairs, A and B, ideally face to face, and give out the crosswords. Make sure that Sts can't see each other's worksheets. Explain that A and B have the same crossword, but with different words missing. They have to describe / define words to each other to complete their crosswords.
- Give Sts a minute to read their instructions. If they don't know what a word means, they can look it up in **Vocabulary Bank** Business p.162.
- Sts take turns asking each other for their missing words (e.g., What's 1 down? What's 3 across?). Their partner must define / describe the word until the other student is able to write it in his / her crossword. Sts should help each other with other clues if necessary.
- Monitor and make sure Sts are pronouncing the words and phrases correctly.
- When Sts have finished, get them to compare their crosswords to make sure they have the same words and have spelled them correctly.

9B Word building

A fill-in-the-blank activity

Sts complete sentences by adding suffixes / prefixes to a given word or writing new nouns. Copy one worksheet per student.

LANGUAGE

prefixes, suffixes, irregular nouns

- Give out the worksheets. Focus on the instructions and on the three sections. Set a time limit. Tell Sts that they have to complete the sentences with the correct form of the words in parentheses. They must write as many words as they can in the column on the right in the time limit.
- Check answers. Model and drill the pronunciation of any words your Sts find difficult to pronounce.

Prefix:

2 underpaid 3 multimillionaire 4 subtitled

5 monolingual 6 autobiographies 7 antivirus

8 misread 9 post-war 10 megabyte

Suffix:

1 comfortable 2 sleepless 3 cheerful 4 recognizable

5 terrorism 6 improvement 7 inflation 8 weakness

9 elegance 10 childproof

Irregular:

1 heat 2 loss 3 height 4 death 5 Hunger 6 success 7 strength 8 width 9 thought 10 belief

• Now focus on **Activation**. Put Sts in pairs and get them to cover the column on the right. Sts test themselves or each other by trying to complete the sentences.

Review

A pairwork card game

Sts define words / phrases for their partner to guess. Copy and cut up one set of cards per pair.

LANGUAGE

review from Files 1–10

- Put Sts in pairs and give them a set of cards face down, or in an envelope.
- Demonstrate the activity. Take a card, tell Sts what the word group is, and define the first word for the class to guess.
- Sts continue in pairs, picking a card, saying the topic, and describing the words and expressions on it for their partner to guess. Remind Sts that they can't use the word itself in the definition. They should try to take no longer than two minutes per card.

EXTRA IDEA Put Sts in pairs. Copy one worksheet per pair and cut it down the middle. Give each student half the worksheet, and continue as above.

2A VOCABULARY Illnesses and injuries

Work with a partner. Complete the words as quickly as you can.

1	Three parts of the body that we use with "ache." e <u>ar</u> ache, s <u>tomach</u> ache, t <u>ooth</u> ache	575 DM
2	Something that can be high, often because of stress or bad diet. bl pr	2
3	Something you could get on the beach if you're not careful. s	
4	What you should take if you have a headache, e.g., aspirin or acetaminoph ${\bf p}_{{\bf s}}$	nen.
5	A phrasal verb that means to recover from an illness. g o an illness	
6	When you have a cold, you sn and c	
7	A condition when something you eat can make you feel ill. You should take antihistamine tablets. an $\bf a$ $\bf r$	
8	You should do this when you feel unwell or tired. I	
9	A verb and a phrasal verb that mean to become unconscious, and a phrasal verb that means to become conscious again. f, po, ca	
10	An infectious illness like a very bad cold that causes fever, pain, and weakness. fl	
11	If you cut your finger with a sharp object, it will bl	
12	An injury to your leg which means you can't walk. a spr ankle	
13	This can happen if you drop very hot liquid on yourself. b yourself	
14	Something you should put on a small cut. a b	
15	You might get this if you eat food which is past its sell-by date. f p	
16	This can happen to you if a piece of food gets stuck in your throat. You might ch	

ACTIVATION

Work with a partner. Have you had any of the following illnesses or injuries recently? How long were you unwell for? Did you have any treatment?

17 Adjective to describe a part of your body that has gotten bigger

because of an injury. (a) **sw**_____ (finger)

18 Two verbs that mean to be sick.

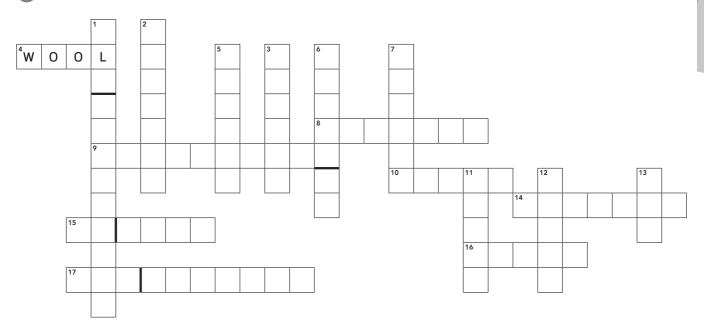
v_____, thr_____ u____

- a temperature
- a rash
- sunburn

- a sore throat
- a blister on your foot
- an allergic reaction

2B VOCABULARY Clothes and fashion

Look at the clues and fill in the crossword.



Across \rightarrow

- 4 the material that comes from a sheep or goat
- 8 a word to describe a person whose hair / clothes / appearance is untidy or dirty
- 9 an adjective that describes a top without arms
- 10 an adjective that is the opposite of tight
- 14 simple and traditional in style or design
- 15 a phrasal verb that means to combine well with something
- 16 a type of material that is usually blue and often used for making jeans
- 17 a verb that means to take off one set of clothes and put on another

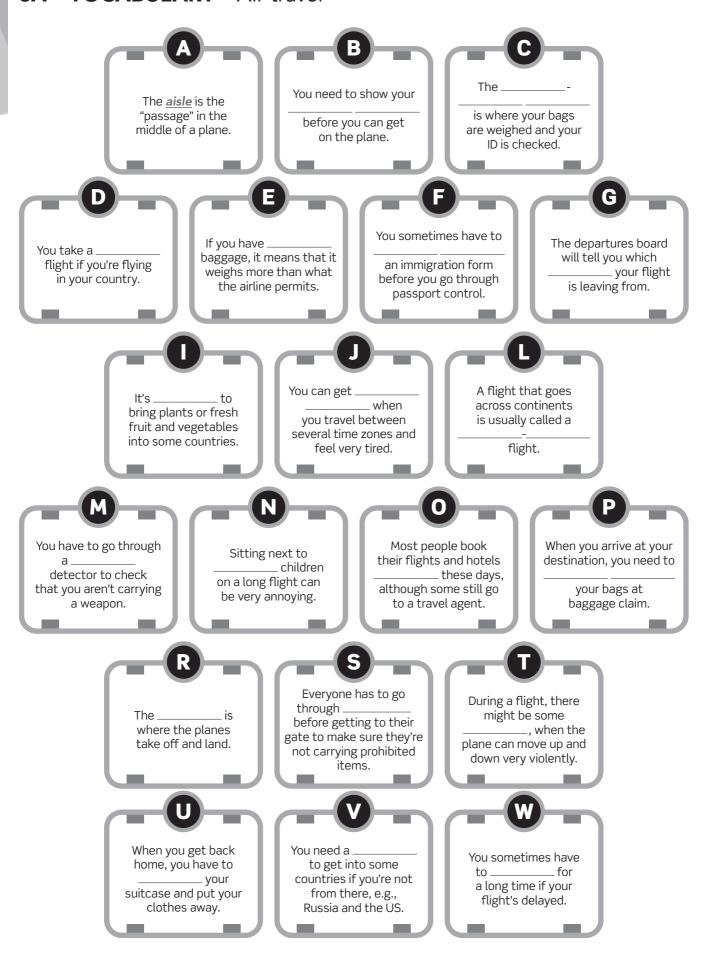
Down ↓

- 1 an adjective that means not modern
- 2 a pattern of lines, either side to side or top to bottom
- 3 an adjective that describes a regular pattern of round circles
- 5 an adjective describing e.g., a jacket or sweatshirt that has a part that covers the head
- **6** a phrasal verb that means to put on clothes that are more formal and elegant than those you usually wear
- 7 an adjective that means not formal
- 11 a type of soft leather with a surface like velvet on one side
- 12 no pattern, simple
- 13 a verb that means to be the right shape and size for somebody

ACTIVATION

Cover the crossword. In pairs, take turns reading out a clue. Try to remember the answers.

3A VOCABULARY Air travel



ACTIVATION

In pairs, go through the alphabet and remember the words about air travel.

3B VOCABULARY Adverbs and adverbial phrases

- Circle the correct adverb or adverbial phrase.
 - 1 I love chocolate, **especially** / **specially** dark chocolate.
 - 2 I'm working part-time **right now** / **actually**, but I think they'll offer me a full-time job soon.
 - **3** I stayed up **late** / **lately** last night, so I'm really tired today.
 - 4 Ben is really busy, so we hard / hardly see him now.
 - **5** It was raining on the day of the picnic, so we didn't go **in the end** / **at the end**.
 - **6** This dress has been **especially** / **specially** designed for her, so no one else will have one like it.
 - 7 I love unusual foods. I've even / ever tried fried insects!
 - 8 We **yet** / **still** haven't decided where to go on vacation this summer. We've been talking about it for weeks!
 - 9 I can't believe that I've been a teacher for nearly / near 25 years now!
 - **10** Sally hasn't been feeling very well **lately** / **late**, so she's going to make an appointment to see her doctor.
 - 11 Ideally / Gradually, you should wash wool by hand because that way there's less chance it will shrink.
 - 12 I'll pay you back in the end / at the end of the month.
 - 13 Have you even / ever been camping in the mountains?
 - **14** They're building a highway **nearly** / **near** my house. The noise is terrible.
 - 15 Sara works really hard / hardly, but her boss won't give her a promotion.
 - **16** Rosie's looking absolutely fantastic, but **ideally** / **in fact**, she's been sick for the last three months.
 - 17 Oh, don't go yet / still! Stay for a little longer.
 - 18 Her dress looks really expensive, but **right now** / **actually**, it was pretty cheap.
 - **19** I thought my boss was retiring next year, but **apparently / eventually**, she wants to continue working until she's 70!
 - 20 Mark's unemployed, so gradually / obviously, he doesn't have much money to spend on going out.
 - 21 I won't give you the details now, but **right now**, the plan's very simple.
 - 22 After looking for his cell phone all morning, my son eventually / obviously found it under the sofa!
 - 23 I've been learning French for a long time, and ideally / gradually, I'm starting to feel more confident.
 - 24 It's a pity you couldn't come to the concert with us. You would have certainly / eventually enjoyed it.

ACTIVATION

In pairs, say something you...

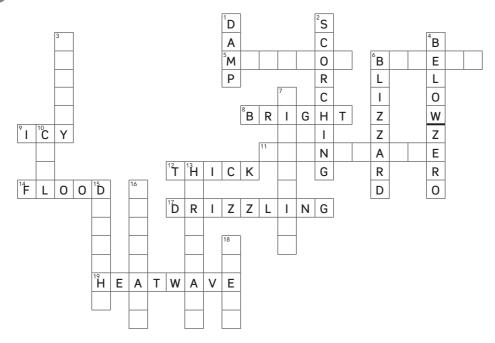
- find really hard to do.
- you'll probably do tonight.
- would ideally never do again.
- you've started doing lately.
- you nearly bought (but didn't).
- you're excited about right now.



4A VOCABULARY Weather

Student A


- a Look at your crossword and make sure you know the meaning of all the words you have.
- **b** Ask **B** to define a word for you. Ask, for example, What's 3 down? What's 5 across? Write the word in.
- Now **B** will ask you to define a word.





Student B

- a Look at your crossword and make sure you know the meaning of all the words you have.
- **A** will ask you to define a word.
- Now ask **A** to define a word for you. Ask, for example, What's 1 down? What's 8 across? Write the word in.





5A VOCABULARY Feelings

Student A

		ead the senter	nces to your p	oartner. Do not s	ay the words in pa	rentheses.	
	2 3 4 5 6 7 8	Marta's lied to This is such go It's been a rea I haven't seen Oh, I think can Thanks so muo There's a s-s-s My wife just go	o me, several ti bood news! I can Ily long day an anyone all wed hear somethin ch for coming, pider? I can't g ot a promotion	n't stop smiling. I'n d I haven't had ar ek. I'm feeling ver ng downstairs! No everyone. It mean go in. They scare r n! She's awesome	out. I'm really	m !! (sca 'm a little !! (sca 'm a little !! (ca fied)	ared stiff) overwhelmed)
b	No	ow listen to yo	our partner. C	complete the wo	rds.		
	1 1	m	2 b	3 st	4 d	5 f	u
	6	g	7 d	8 o	9 th	10 h	
		B	ss. ·				
St	Lis		artner and co	mplete the word			
	Lis 1	sten to your p	artner and co	3 d	4 w		
	Lis 1 6 5 1 4 5 5 1 6 1 7 1 8 1	sten to your p d sc ow read your: The vacation v I justI can't u It's such a surp She's the love Matt has been He helped me I've been tryin Well! It's really	sentences to sentences and this sentences of my life and a complaining for sout when my sentences to find a job sentences to sentences to sentence to senten	your partner. Do ined every day. I was! What does it manow what to say! I now she's gone. I for hours! I can't li car broke down. I for months. I need	4 w	9 prs in parentheses. rable) wildered) astated) I'm (f	ed up) . (desperate) y

ACTIVATION

Test your partner. Choose one of the adjectives or expressions that you completed in **a**. Act it out for your partner to guess.

7A VOCABULARY Verbs often confused

- Circle the correct word.
 - 1 | hope /(wish)| knew the answer to this question.
 - 2 The pharmacist can warn / advise you which is the best medicine to take.
 - 3 When I ask my son what the problem is, he just denies / refuses to talk about it.
 - 4 Don't you think we need to argue / discuss this before we make a decision?
 - 5 Emily's boss warned / advised her that if she was late for work again, she'd lose her job.
 - **6** Hurry up! I can't **expect** / **wait** forever.
 - 7 When the police accused Jim of the crime, he denied / refused being there that night.
 - 8 I love laying / lying on the beach with a good book in the summer.
 - **9** I **remembered** / **reminded** him that the meeting was at 2 p.m.
 - 10 What's **preventing** / avoiding you from applying for the job? You've got all the right qualifications.
 - 11 I was **robbed** / **stolen** when I took the train home last night.
 - 12 Has she returned the jacket you borrowed / lent her?
 - 13 If we leave at about 6:30 p.m., we'll be able to prevent / avoid the rush hour.
 - 14 I don't think Marcus notices / realizes how important it is for me to have my own income.
 - **15** The vet picked up the dog carefully and **lay** / **laid** it on the bed.
 - 15 Miriam is really good at tennis. I don't think you will be able to win / beat her.
 - 17 It doesn't mind / matter if you can't pay me back until next week. I don't need the money right now.
 - 18 Did you notice / realize how many times Ella checked her phone over dinner?
 - 19 Does Catherine mind / matter that you can't go to her wedding?
 - **20** Somebody **robbed** / **stole** my wallet when I was taking a photo of the Empire State Building in New York.
 - 21 Who do you think is going to win / beat the World Series this year?
 - 22 When it rains heavily, the river level rises / raises by several inches.
 - 23 Did you remember / remind to set the alarm?
 - **24** My two sisters don't get along. They're always **arguing** / **discussing**.
 - 25 You can't expect / wait me to believe you.
 - 26 Have you heard? The government is rising / raising taxes by 2% next month.
 - **27** Do you think it will snow tonight? I hope / wish not.
 - 28 I had to borrow / lend some money from my parents to pay the bills.

7B VOCABULARY The body

1 When you do a lot of exercise, you can feel this h e a r t organ beating very fast. 2 If you don't do this, you might have to go to the dentist's. 3 The top part of your leg. th 4 If you do yoga or you're very flexible, you can probably do this easily. 5 Without them, you can't breathe. 6 A belt usually goes around this. 7 It's the back part of your foot, below the ankle. 8 If someone looks at your fingers, they can tell if you have this nervous habit. 9 You can do this with one eye to show you're not being serious. 10 You do this with a tissue when you have a cold. bl 11 A way of showing surprise using the top part of your face. 12 When you're bored or tired, you open your mouth and do this. 13 Put your arms around someone to show that you like them. **14** Say goodbye using your hand. 15 What two people often do when they meet for the first time. 16 You can do this instead of saying yes. 17 The part of your body between your upper and lower arm. 18 When you look at something for a long time.

ACTIVATION

aren't pleased.

19 You should do this after doing exercise.

20 Move your forehead and eyebrows to show you

Test your partner. Student $\bf A$ read clues 1–10 and Student $\bf B$ (page face down) try to remember the words. Then change roles for 11–20.

str

fr

8A VOCABULARY Crime and punishment

A	The police stopped me and a c c u s e d me of dangerous driving.
В	When we got home last night, we discovered that a b had broken into our house and stolen our laptops.
С	The police still don't know who
E	There wasn't enough e to prove that he was guilty.
F	The banker tried to commit f by changing real dollars for fake ones.
G	The jury found the accused not 🛭 🔲 🔲 🔲 of the crime.
н	I was furious when a h used my identity on Twitter.
ı	He's i On the day of the crime, he was with me all day!
J	The j sentenced him to 12 years in prison.
K	The gang k the businessman and then demanded money for his return.
M	A m is somebody who attacks or threatens you in the street and tries to steal something from you.
M P	
	to steal something from you.
P	to steal something from you. There wasn't any P that the gun belonged to him.
P Q	to steal something from you. There wasn't any P
P Q R	There wasn't any P that the gun belonged to him. The police wanted to q the suspect about his alibi. There have been several r at this bank. They've taken thousands of dollars and the police haven't caught them yet! A s is somebody who watches and follows another person in a
P Q R	There wasn't any P that the gun belonged to him. The police wanted to Q the suspect about his alibi. There have been several r at this bank. They've taken thousands of dollars and the police haven't caught them yet! A s is somebody who watches and follows another person in a frightening way.

ACTIVATION

Test your partner. Student $\bf A$ read clues A–J and Student $\bf B$ (page face down) guess the words. Then change roles for K–W.

8B VOCABULARY The media

R	ead the definitions. Complete the column on the right.	The same of the sa
1	A word that means when, e.g., a newspaper shows favor towards a certain group or opinion.	BIASED
2	The title of a newspaper article, usually printed in big letters.	E A I E
3	Not influenced by personal opinions or feeling.	O E I E
4	Somebody who writes for a newspaper or magazine.	O U A I
5	Photographers who follow celebrities and sell the photos they've taken of them.	AAI
6	An adjective used to describe an article that tries to get your interest by presenting facts or events as worse or more shocking than they really are.	ss
7	A type of journalist who sells work to different newspapers, but doesn't work for any particular one.	EEAE
8	If a newspaper article is considered offensive or immoral it might get	EOE
9	A word used in headlines that means the same as support.	В
10	An adjective used to describe a story that has the facts right.	A
11	A word used in headlines which means the same as an argument.	P
12	A word used in headlines which means the same as disagree.	c
13	A journalist who expresses opinions about music, books, movies, etc.	
14	A person who collects and reports news for newspapers, radio, or TV.	E R R
15	A person who works on TV and introduces a show.	S
16	This person decides what goes into a newspaper and what shouldn't.	E I O

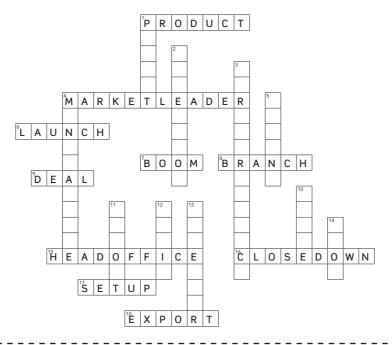
ACTIVATION

Test your partner. Student $\bf A$ read clues 1–8 and Student $\bf B$ (page face down) guess the words. Then switch roles for 9–16.

9A VOCABULARY Business


Student A

- a Look at your crossword and make sure you know the meaning of all the words you have.
- **b** Ask **B** to define a word for you. Ask for example, What's 3 across? Write the word in.
- Now B will ask you to define a word.



Student B

- a Look at your crossword and make sure you know the meaning of all the words you have.
- **b A** will ask you to define a word.
- Now ask **A** to define a word for you. Ask for example, *What's 1 down?* Write the word in.



9B VOCABULARY Word building

Complete the column on the right with the correct form of the word in parentheses.

Add a prefix

1	The bill should have been less than this. I think the waiter has us. (charged)	<u>overcharged</u>
2	Teachers don't earn enough. They're definitely	
3	My cousin won a fortune in the lottery. She's a now! (millionaire)	
4	Do you prefer watching a dubbed movie or one that is ? (titled)	
5	Is that dictionary or is it French–English? (lingual)	
6	Famous people often write their when they are still quite young. (biographies)	
7	You should always install good software to protect your computer. (virus)	
8	Sorry, I must have the number. I thought it was a "3" and not an "8." (read)	
9	Much of London was rebuilt in the era. (war)	
10	My first computer only had half a of memory. (byte)	
Add a	a suffix	
1	I like to wear clothes when I'm at home. (comfort)	
2	We had a night last night. The baby just wouldn't stop crying! (sleep)	
3	My mom's one of the most people I know. She's always happy! (cheer)	
4	One of the most easily symptoms of an allergic reaction is a rash. (recognize)	
5	One of the main problems facing governments today is (terror)	
6	Since Jane's been going to the gym, she's noticed a definite in the way she	
	looks and feels. (improve)	
7	The rate of has been very low in my country this year. (inflate)	
8	Martin's biggest is that he can't concentrate for very long. (weak)	
9	Kathy always dresses with such . (elegant)	
10	Medicine bottles have to be so that young children can't open them. (child)	
Irreg	ular nouns	
1	Although there's a sauna at my gym, I never use it because I can't stand extreme (hot)	
2	There are hundreds of weight books on the market right now.	
	Do you think any of them actually work? (lose)	
3	Did you know that the average of an American male is 5 feet 9 inches? (high)	
4	My mother inherited a lot of money after my grandmother's	
5	is still a big problem in several African countries. (hungry)	
6	The band's recent tour was a great . (succeed)	
7	Could you tell me what your greatest is? (strong)	
8	It's about 5 feet in	
9	The of going to the dentist makes me feel sick. (think)	
10	Contrary to popular , drinking coffee can be good for your health. (believe)	

ACTIVATION

Cover the column on the right. In pairs, read the sentences and try to remember the words.

VOCABULARY Review

Illness and injuries	Clothes and fashion
swollen food poisoning to bleed a blister flu an allergic reaction	scruffy silk loose patterned go with to dress up
Air travel	Weather
customs to take off long-haul flight jet lag runway gate	a drought changeable a heatwave smog damp to pour
Feelings	Verbs often confused
devastated relieved thrilled shocked worn out scared stiff	to expect to discuss to deny to warn to beat to remind
The body	Crime and punishment
The body	orinio ana panisimient
an ankle hips to wave to shake hands to stare to scratch	to burglarize a witness to bribe jury blackmail hacking
an ankle hips to wave to shake hands to stare	to burglarize a witness to bribe jury blackmail
an ankle hips to wave to shake hands to stare to scratch	to burglarize a witness to bribe jury blackmail hacking
an ankle hips to wave to shake hands to stare to scratch The media a newscaster biased censored a host paparazzi	to burglarize a witness to bribe jury blackmail hacking Word-building overcrowded homeless multicultural bulletproof neighborhood

Workbook Answer Key

1A

1 GRAMMAR

- a 3 X Where do you usually go
 - 4 /
 - 5 X What happened
 - 6 🗸
 - 7 🗸
 - 8 X Whose jacket did you borrow
 - 9 X Should we go now?
 - 10 X Who are you waiting for?
- **b** 2 where the elevator is
 - 3 where we parked the car
 - 4 if/whether there are any tickets left for the concert tonight
 - 5 what time the game starts
 - 6 when Anna's birthday is
 - 7 what Jamie does for a living
 - 8 where Natalie lives
 - 9 what Ava's boyfriend's name is
 - 10 how much you paid for your new car
- c 2 Who cooks in your family?
 - 3 When did your brother pass his driver's test?
 - 4 Do you know who's going to the party tonight?
 - 5 Who's the manager talking to now?
 - 6 Who drank the milk I left in the refrigerator?
 - 7 Why didn't you come to school yesterday?
 - 8 Do you remember what time the meeting is?
- **d** Students' own answers

2 PRONUNCIATION

- a 2 🗸 , 4 🗸 , 6 🗸
- c Expressions showing interest: Me too! Oh, really? Wow!

Expressions showing sympathy: I'm sorry. What a shame!

Follow-up questions: Why (not)? Why do you say that? Why is that?

- e 2 Why do you say that?
 - 3 I'm sorry.
 - 4 Why's that?
 - 5 Wow!
 - 6 What a shame!

3 READING & VOCABULARY

- a 2 light-hearted response
 - 3 good-natured rivalry
 - 4 job-seekers
 - 5 gut feeling
 - 6 the point of
 - 7 work-life balance
 - 8 foolproof
- b 2 thorough, 3 potential, 4 stand out,5 slouch, 6 steer clear, 7 genuine,8 fiddle

1B

1 GRAMMAR

- a 2 love that book
 - 3 listening to the instructions
 - 4 believe in ghosts
 - 5 going to the party
 - 6 always lock the front door
 - 7 visited a fortune-teller
 - 8 already heard the story

- **b** 2 do, would
 - 3 haven't, do
 - 4 aren't, have
 - 5 will, won't 6 could, did
 - 7 did, was
 - 8 are, do
- c Students' own answers

2 PRONUNCIATION

- a 2 weren't, weren't, were
 - 3 didn't, didn't, did
 - 4 was, were, wasn't
 - 5 won't, will, won't
 - 6 can, can, can't

3 GRAMMAR IN CONTEXT

- 2 more interesting, more likely
- 3 later, more difficult
- 4 further/farther, colder

14 well-behaved

- 5 more qualified, higher
- 6 bigger, longer

4 VOCABULARY

- a 2 open-minded, 3 tight-fisted,
 4 absentminded, 5 strong-willed,
 6 laid-back, 7 well-balanced,
 8 big-headed, 9 narrow-minded,
 10 two-faced, 11 good-tempered,
 12 self-centered, 13 easygoing,
- b 2 laid-back, 3 well-balanced,
 4 narrow-minded, 5 self-centered,
 6 two-faced, 7 open-minded,
 8 strong-willed, 9 tight-fisted,
 10 big-headed, 11 absentminded,
 12 well-behaved, 13 good-tempered,
 14 bad-tempered
- c 3 pretty, 4 ✓, 5 ✓, 6 very, 7 incredibly, 8 ✓
- d Students' own answers

5 VOCABULARY FROM READING

2 extraordinary, 3 remote, 4 trace, 5 baffle

Colloquial English 1

1 LOOKING AT LANGUAGE

2 do, 3 made, 4 make, 5 did, 6 making

2 VOCABULARY FROM THE INTERVIEW

2a, 3a, 4a, 5b

3 THE CONVERSATION

2 definitely, 3 really, 4 definitely, 5 really / bad, 6 wonderful

4 VOCABULARY FROM THE CONVERSATION

2 potentially, 3 white, 4 caught, 5 willing

Can you remember...? 1

GRAMMAR & VOCABULARY

- a 3 does this phone belong
 - 4 didn't you like
 - 5 Who gave you
 - 6 how much gas costs
 - 7 tell me whether you have

- 8 won't you
- 9 neither can my friends
- 10 does know about the meeting
- **b** 1 b, 2 b, 3 b, 4 c, 5 c, 6 b, 7 c, 8 c, 9 b, 10 a

2A

1 VOCABULARY

- a 2 swollen, 3 vomiting, 4 bleeding,
 5 sunburn, 6 sneezing, 7 cough,
 8 hurts, 9 headache, 10 temperature
- b 2 flu, 3 cut yourself, 4 fainted,5 blister, 6 sore throat, 7 feels sick,8 cold, 9 dizzy
- c 2 unconscious, 3 sprained,
 4 blood pressure, 5 food poisoning,
 6 choking, 7 burned
- **d** 2 f, 3 d, 4 a, 5 b, 6 c
- e 2 out, 3 over, 4 up, 5 around
- f 1 tip, 2 running water, 3 damp cloth, 4 rub, 5 press, 6 bandage
- g Students' own answers

2 VOCABULARY FROM READING

- 2 heart rate
- 3 worst-case scenario
- 4 life-threatening illness
- 5 under the weather
- 6 open-heart surgery7 scare stories

3 PRONUNCIATION

a 2 specialist, 3 finger, 4 stomach,5 couch, 6 negative

4 GRAMMAR

- **a** 3
 - 4 /
 - 5 we've run out of painkillers
 - 6 1
 - 7 How long have you known
 - 8 Sasha's been coughing all day
 - o 3a
 - 10 have you fainted recently
- **b** 2 have you eaten
 - 3 he hasn't been sleeping
 - 4 I have / I've just burned / I just burned
 - 5 I've been having
 - 6 I have / I've ever met
 - 7 Georgia hasn't been going
 - 8 Jamie's had
 - 9 has your girlfriend been looking for
- 10 I haven't read
- c 2 haven't been feeling
 - 3 have / 've had
 - 4 haven't been
 - 5 have / 've been lying
 - 6 has / 's been taking care of
 - 7 have / 've been thinking
 - 8 have / 've come up with
 - 9 have / 've been trying 10 haven't managed
- **d** Students' own answers

2B

1 GRAMMAR

- a 2 the unemployed
 - 3 the injured
 - 4 the disabled
 - 5 the rich
 - 6 the blind
 - 7 The young
 - 8 The deaf
- **b** 2 The Japanese
- 3 The Chinese
- 4 The Swiss
- 5 The Portuguese
- 6 The English
- 7 The Scottish
- 8 The French
- c 3 X white leather pants
 - 4 X scruffy old jeans
 - 5 🗸
 - 6 $\boldsymbol{\mathsf{X}}$ his new gray Armani suit
 - 7 🗸
 - 8 x some trendy purple glasses
- **d** 2 I met an interesting Brazilian woman at the party.
 - 3 My sister has pretty long black hair.
 - 4 Ava bought an expensive striped silk top.
 - 5 There's a beautiful round wooden table in my friend's kitchen.
 - 6 Max gave his girlfriend an unusual gold ring for her birthday.
 - 7 My boss drives a powerful red Italian sports car.
 - 8 We've been having some awful wet weather recently.

2 VOCABULARY

- a Across: 6 long-sleeved, 8 plaid,11 tight, 12 striped
 - **Down:** 2 loose, 3 V-neck, 4 hooded, 5 turtleneck, 7 sleeveless, 9 patterned, 10 dotted
- b 2 cotton, 3 lace, 4 leather, 5 linen, 6 silk, 7 suede, 8 velvet, 9 fur, 10 Lycra, 11 wool
- **c** 2 classic, 3 casual, 4 scruffy, 5 old-fashioned
- **d** 2 d, 3 g, 4 b, 5 h, 6 a, 7 c, 8 e
- e Students' own answers

3 PRONUNCIATION

a 2 striped, 3 shorts, 4 fit, 5 leather

3A

1 VOCABULARY

- a 2 rear
 - 3 approximately
 - 4 requiring
 - 5 proceed to
 - 6 disembark
 - 7 place
 - 8 locate
- **b** 2 baggage drop
 - 3 customs
 - 4 gate
 - 5 check-in desk
 - 6 runway
 - 7 airport terminal
 - 8 departures board
 - 9 security
 - 10 baggage claim
- **c** 2 cart
 - 3 Arrivals
 - 4 first class
 - 5 luggage
 - 6 illegal goods

- 7 collect
- 8 delayed
- **d** 2 connecting flight
 - 3 boarding pass
 - 4 Departures
 - 5 carry-on bag
 - 6 scanning 7 checked
 - 8 liquids
 - 9 sharp objects
 - 10 departures board
 - 11 boarding
 - 12 delayed
 - 13 take off
 - 14 on time
 - 15 board
 - 16 land
- e Across: 4 seat belt, 5 cabin crew, 6 turbulence, 8 jet lag, 9 domestic flight

Down: 2 long-haul flight, 3 direct flight, 7 row

- f 2a, 3c, 4b, 5c, 6a
- **g** 2 in, 3 off, 4 out, 5 on, 6 up, 7 off, 8 off
- h Students' own answers

2 GRAMMAR IN CONTEXT

2 such a, 3 so many, 4 such, 5 so much, 6 such, 7 so

3 GRAMMAR

- a 3 had been looking
 - 4 had picked up
 - 5 had been sitting
 - 6 1
 - 7 had canceled
 - 8 🗸
- **b** 2 arrived
 - 3 was raining
 - 4 left
 - 5 went
 - 6 got 7 looked
 - 8 had / 'd already checked in
 - 9 were waiting
 - 10 had / 'd given
 - 11 called
 - 12 had / 'd already gone
 - 13 had / 'd been waiting
 - 14 had been reading
 - 15 had been doing
- c Students' own answers

4 PRONUNCIATION

- **b** 2 sang, 3 paid, 4 met, 5 cut, 6 woke, 7 told, 8 flew, 9 stood, 10 said
- c 2 flying, 3 five, 4 music, 5 husband,6 suddenly, 7 noise, 8 sounded,9 pilot, 10 happened

3B

1 GRAMMAR

- **a** 2 in fact, 3 absolutely, 4 hard, 5 sometimes, 6 right away
- **b** 2 My daughter is hardly ever sick.
 - 3 His parents are retiring next year.
 - 4 The boy was extremely rude to his teacher.
 - 5 My sister dresses very stylishly.
 - 6 Apparently, Omar is getting divorced.
 - 7 I would never have thought you were 30
 - 8 His ankle was carefully bandaged by a nurse.
 - 9 I'll be there in five minutes.

- 10 I go to bed much later in the summer.
- **c** 2 Although she studies a lot, she rarely goes to the library.
 - 3 Unfortunately, I crashed my new car last week.
 - 4 Ideally, we should leave early tomorrow.
 - 5 I can hardly understand a word when people speak English quickly.
 - 6 Hiro almost forgot his doctor's appointment yesterday.
 - 7 She's incredibly angry because her husband came home late last night.
 - 8 Surprisingly, it didn't rain at all while we were in London.

2 VOCABULARY

- a 2 lately, 3 especially, 4 nearly, 5 yet,
 6 hardly, 7 ever, 8 near, 9 hard,
 10 specially, 11 right now, 12 at
 the end, 13 late, 14 in the end,
 15 actually, 16 still
- b 2 Ideally, 3 certainly, 4 gradually,5 eventually, 6 in fact, 7 Obviously,8 Apparently
- c 2 Now, 3 bitterly, 4 Suddenly,5 Unfortunately, 6 extremely, 7 angrily,8 normally, 9 slightly
- **d** Students' own answers

3 PRONUNCIATION

- a Stress on first syllable: actually, basically, definitely, fortunately, gradually, luckily, obviously Stress on second syllable: apparently, eventually, especially, ideally, incredibly, unfortunately
- 2 ------
- c 2 actually, married3 unfortunately, extremely
 - 4 incredibly, sad
 - 5 definitely, ideally
 - 6 Apparently, parents

Colloquial English 2 & 3

1 LOOKING AT LANGUAGE

2 actually, 3 sort of, 4 mean, 5 you know, 6 Well

2 VOCABULARY FROM THE

INTERVIEW2 brought, 3 go, 4 Take, 5 rules

3 THE CONVERSATION

2 stuff / things, 3 kind of / sort of, 4 I mean / like

4 VOCABULARY FROM THE

CONVERSATION2 a clue, 3 out of it, 4 huge, 5 key to

Can you remember...? 1–3

GRAMMAR & VOCABULARY

- a 1 narrow-minded, 2 swollen,
 3 infection, 4 incredibly, 5 sleeveless / short-sleeved, 6 fashionable,
 7 security, 8 Arrivals, 9 specially,
 10 gradually
- **b** 1 b, 2 c, 3 c, 4 b, 5 a, 6 a, 7 b, 8 c, 9 c, 10 b

4A

1 GRAMMAR

- a 2 we will be traveling
 - 3 won't have finished
 - 4 will be having
 - 5 will have had
 - 6 will be leaving
 - 7 will have gone
 - 8 will be waiting
- **b** 2 will be flying
 - 3 will / 'll have taken
 - 4 will have read
 - 5 will / 'll be playing
 - 6 will / 'll have built
 - 7 will / 'll have finished
 - 8 will / 'll be attending
 - 9 will have stopped
 - 10 Will you be going
- **c** 2 What will you be doing this time tomorrow?
 - 3 What time will you be getting up tomorrow morning?
 - 4 How much TV will you have watched by the end of this week?
 - 5 Where will you be going next weekend?
 - 6 When will you have finished your English homework?
 - 7 How many times will you have looked at your phone by the end of today?
 - 8 How many hours will you have spent studying English by the end of the week?
- **d** Students' own answers

2 VOCABULARY

- a 2 drought, 3 freezing, 4 chilly,5 changeable, 6 warm
- b 2 blizzard, 3 flood, 4 hail, 5 thunder,6 drought, 7 monsoon, 8 lightning,9 hurricane
- ${f c}$ 2 g, 3 i, 4 e, 5 h, 6 a, 7 d, 8 f, 9 b
- d 2 icy, 3 strong, 4 heavy, 5 mild,
 6 showers, 7 sunny, 8 changeable,
 9 breeze, 10 settled, 11 bright,
 12 hail, 13 warm, 14 cool, 15 chilly,
 16 mist, 17 clear, 18 damp, 19 drizzle,
 20 rain
- e Students' own answers.

3 PRONUNCIATION

a 2 flood, 3 mist, 4 blow, 5 mild,6 humid, 7 wear, 8 heat, 9 world,10 cloudy

4B

1 GRAMMAR

- **a** 2 eat, 0
 - 3 'll stay, 1
 - 4 doesn't answer, 0
 - 5 are, 0
 - 6 won't move, 1
 - 7 cooks, 1
 - 8 doesn't come, 1
- **b** 2 doesn't leave
 - 3 don't take
 - 4 is / 's studying
 - 5 are / 're
 - 6 will / 'll ask
 - 7 haven't read
 - 8 don't get
- c 2 as soon as he arrives
 - 3 unless the traffic
 - 4 in case he forgets
 - 5 before she goes

- 6 until you get
- 7 if I'm
- 8 when I go
- **d** Students' own answers

2 PRONUNCIATION

- a 2 worth it in
 - 3 and above all
 - 4 In an ideal
 - 5 unless it's
 - 6 as soon as
 - 7 As far as
 - 8 such an awful

3 VOCABULARY

- a 2 a, 3 f, 4 d, 5 c, 6 h, 7 e, 8 b, 9 g
- **b** 2 take advantage of
 - 3 take part in
 - 4 take your time
 - 5 take a risk
 - 6 take pity on
 - 7 take place
 - 8 take care of
 - 9 take to
- c 2 e, 3 c, 4 b, 5 h, 6 g, 7 a, 8 f
- d Students' own answers

5A

1 VOCABULARY & PRONUNCIATION

- Across: 3 upset, 4 proud, 8 relieved,
 9 miserable, 10 lonely
 Down: 2 disappointed, 5 homesick,
 6 grateful, 7 fed up
- **b** 2 bewildered, 3 horrified,
 - 4 astonished, 5 stunned, 6 delighted, 7 devastated, 8 overwhelmed, 9 desperate
- 2 sick and tired of, 3 scared stiff,
 4 worn out, 5 couldn't believe his eyes, 6 jumping for joy
- d Stress on first syllable: desperate, devastated, grateful, homesick, horrified, lonely, miserable

Stress on second syllable: bewildered, delighted, offended, relieved, upset

Stress on third syllable: disappointed, overwhelmed

f Students' own answers

2 GRAMMAR

- a 2 hadn't taken, 3 wouldn't have, 4 went, 5 would have, 6 would have been, 7 wouldn't be able to, 8 had known, 9 had, 10 had stayed
- **b** 2 we would / 'd have made a snowman
 - 3 I had / 'd known the water was so cold
 - 4 he didn't get so nervous
 - 5 we wouldn't have missed the last bus
 - 6 you wouldn't get sunburned
 - 7 they had / 'd read the book
 - 8 I could / I would / 'd be able to buy my own house
- 2 you hadn't gone
 - 3 you would / 'd have had
 - 4 you got lost
 - 5 the others hadn't kept
 - 6 a helicopter would have seen
 - 7 would you do
- 8 you didn't have
- d Students' own answers

5E

1 GRAMMAR

- **a** 2 e, 3 h, 4 b, 5 f, 6 c, 7 g, 8 a
- b speaker wants something to be different: 3, 5, 8 speaker is annoyed about something: 2, 4, 6, 7
- **c** 3 my boss wouldn't shout (all the time)
 - 4 I could drive
 - 5 my brother wouldn't use my computer
 - 6 my son wouldn't stay in bed all morning
 - 7 I had Dan's phone number
 - 8 you wouldn't leave the bathroom a mess
 - 9 I didn't have to work this weekend
 - 10 I had time to read books
- **d** Students' own answers

2 VOCABULARY

- a 2 exhausting, 3 disappointed,4 terrifies, 5 frustrates, 6 amazing,7 embarrassed, 8 inspired,
 - 7 embarrassed, 8 inspire 9 confusing, 10 thrilled
- **b** 2 impressed, impressive
 - 3 offended, offensive
 - 4 scared, scary5 stressed, stressful
- c 2 delighted, 3 impressive, 4 impressed, 5 scary, 6 stressed, 7 offensive, 8 scared, 9 delightful,

3 VOCABULARY FROM READING

2 honest, 3 anger, 4 enthusiastic, 5 sorrow, 6 encouraging, 7 bravery, 8 fear

4 GRAMMAR

a 2 g, 'd worn

10 stressful

- 3 h, hadn't eaten
- 4 c, 'd studied
- 5 f, hadn't fallen
- 6 d, hadn't shouted
- 7 a, 'd brought8 b, hadn't spentb 2 I wish I hadn't left my cell phone on
 - my desk.

 3 I wish I had / 'd given my boss the
 - report on time.

 4 I wish my girlfriend had called me
 - last night.
 5 I wish my friend had invited me to her wedding.
 - 6 I wish we hadn't lost our last basketball game.7 I wish I hadn't been rude to my
 - mother.
 8 I wish my son hadn't woken me up in the middle of the night.

5 PRONUNCIATION

- 1 that job
- 2 been, party
- 3 hadn't bought, shoes
- 4 stayed, home
- 5 hadn't told, that
- 6 hadn't driven, freeway

Colloquial English 4 & 5

1 LOOKING AT LANGUAGE

2 Amazingly, 3 Actually, 4 Basically, 5 Obviously, 6 Sadly, 7 strangely

VOCABULARY FROM THE INTERVIEW

2 worn out, 3 falling apart, 4 pretty much, 5 off the hook, 6 for the sake

3 THE CONVERSATION

2b, 3a, 4a, 5b

4 VOCABULARY FROM THE **CONVERSATION**

2 hilarious, 3 involved, 4 day, 5 taste

Can you remember...? 1-5

GRAMMAR & VOCABULARY

- a 2 interesting young Turkish
 - 3 will / 'll certainly save money
 - 4 had / 'd been walking for
 - 5 will / 'll be flying
 - 6 will have ended
 - unless it's sold out
 - 8 I wouldn't have gotten
 - 9 wish you would / 'd
 - 10 wish I had / I'd visited
- **b** 1 b, 2 b, 3 c, 4 a, 5 b, 6 c, 7 b, 8 c, 9 b, 10 b

6A

1 GRAMMAR

- a 2 driving, 3 living, 4 used to, 5 used to, 6 being, 7 working, 8 play, 9 used to, 10 would
- **b** 2 cooking, 3 living, 4 have, 5 being, 6 go, 7 taking care of, 8 study, 9 using, 10 talk
- gotten used to working
 - 3 isn't used to sleeping
 - 4 used to wear
 - 5 gotten used to living
 - 6 used to be
 - gotten used to using
 - 8 not used to having
- d Students' own answers

2 PRONUNCIATION

- a 2 used to living
 - 3 used to treat 4 used to have
 - 5 used to share
 - 6 used to carry
- **b** /yuzd/: Sentences 3, 6 /yust/: Sentences 1, 2, 4, 5
- e /s/: course, ice, loose, peace, place, price, race /z/: cause, eyes, lose, peas, plays, prize, raise

3 VOCABULARY

- a 2 blanket, 3 snores, 4 sleepy, 5 sleeping pills, 6 nap, 7 comforter, 8 pillow, 9 insomnia, 10 sheet
- **b** 2 e, 3 h, 4 a, 5 d, 6 b, 7 i, 8 g, 9 c
- 2 have, 3 set, 4 overslept, 5 fall, 6 sleepwalks, 7 keeps, 8 were
- d Students' own answers

6B

1 GRAMMAR

- a 2 c, 3 a, 4 a, 5 c, 6 b, 7 a, 8 c, 9 b, 10 c, 11 c, 12 b
- 2 reading, 3 to find, 4 to call, 5 ironing, 6 to send, 7 meeting, 8 climbing
- c 2 want, 3 to see, 4 to learn / learning, 5 to add, 6 listening to, 7 to take,
- d Students' own answers

2 VOCABULARY & **PRONUNCIATION**

a Down: 3 cello, 5 bass guitar, 6 choir,

Across: 2 violin, 4 keyboard, 7 saxophone, 8 drums, 10 conductor, 11 orchestra

- **b** 2 symphony, 3 encore, 4 mezzo-soprano, 5 chorus, 6 rhythm, 7 concerto, 8 genre
- c Stress on first syllable: cello, chorus, encore, genre, keyboard, orchestra, rhythm, saxophone, symphony Stress on second syllable: concerto, conductor, guitar, soprano Stress on third syllable: violin
- e 2 macchiato, 3 chorus, 4 fiancé
- 2 architecture, graffiti
 - paparazzi, photographs
 - soprano, microphone
 - 5 ballet, rhythm

7A

1 GRAMMAR

- a 2b, 3f, 4h, 5d, 6a, 7e, 8g
- 2 might have gone
 - 3 can't have seen
 - 4 might not have heard
 - 5 can't have moved
 - 6 might have fallen
 - 7 must have done
 - 8 might not have read
- c 2 We ought to have filled up at the last gas station.
 - 3 He shouldn't have left it on his desk.
 - You shouldn't have bought such high heels.
 - 5 I shouldn't have stayed up to watch that horror movie.
 - They ought to have dressed up for the wedding.
 - It should have gone off at 7:30.
 - She should have taken a taxi to the train station.
- d Students' own answers

2 PRONUNCIATION

- a 2 He can't have gotten my message.
 - What do you think of my new apartment?
 - The supermarket will have closed by now.
 - 5 How long have you been waiting?
 - 6 We went to see some friends of
- c 2 gotten, message
 - gotten, angry
 - booked, table
 - 5 been asleep
 - forgotten

3 GRAMMAR IN CONTEXT

- 2 would / 'd rather not cook tonight, if you don't mind
- would you rather do: stay in or go out
- 4 would / 'd rather we took a taxi home, if that's OK with you
- 5 would / 'd rather see that movie at the movie theater than on TV
- would / 'd rather sit by the window than next to the aisle

4 VOCABULARY

- a 2 mind, 3 avoid, 4 Remind, 5 arque, 6 borrow, 7 notice, 8 win, 9 wait, 10 raise, 11 advise, 12 refuse, 13 lie, 14 steal
- 2 lent, 3 beat, 4 robbed, 5 denied, 6 lay, 7 rose, 8 discussed, 9 prevented, 10 expected, 11 mattered, 12 realized, 13 warned, 14 hoped

7B

1 GRAMMAR

- a 2 looks as if
 - 3 smells
 - 4 tastes like
 - 5 sounds as though
 - 6 feel like
 - tastes as if
 - 8 seem
 - 9 going out
- 10 sound like
- **b** 2 sounds like, 3 looks like, 4 smells as if, 5 tastes, 6 feels as if, 7 sounds, 8 seem, 9 smells like, 10 looks as if
- 1 feels, smells, tastes 2–4 Students' own answers

2 VOCABULARY

- a Down: 3 knee, 4 calf, 6 nails, 9 elbow, 10 wrist, 11 thigh, 12 brain, 13 hip Across: 2 kidneys, 4 chest, 5 heel, 7 palm, 8 liver, 10 waist, 12 bottom, 14 fist, 15 heart, 16 lungs
- **b** 2 c, 3 m, 4 i, 5 a, 6 e, 7 g, 8 k, 9 j, 10 l, 11 f, 12 d, 13 b
- 2 hugged, 3 frowned, 4 chewed, 5 stretched, 6 knelt, 7 pointed, 8 waved, 9 winked, 10 yawned, 11 scratched

3 VOCABULARY FROM **READING**

2 lie, 3 detect, 4 liar, 5 gave, away, 6 deception

4 PRONUNCIATION

- a 2 b, 3 k, 4 l, 5 c, 6 h and t, 7 h, 8 t, 9 s, 10 g, 11 w
- **d** 2 whose, 3 doubt, 4 foreign, 5 wrong, 6 calm, 7 knife, 8 scissors, 9 wrinkle, 10 island, 11 what, 12 plumber
- 2 honest, 3 design, 4 doubt, 5 whose,

Colloquial English 6 & 7

1 LOOKING AT LANGUAGE

2 completely, 3 tremendously, 4 overwhelmingly, 5 extraordinarily, 6 absolutely, 7 fantastically

2 VOCABULARY FROM THE INTERVIEW

2 b, 3 d, 4 e, 5 a

3 THE CONVERSATION

2 e, 3 b, 4 a, 5 f, 6 c

4 VOCABULARY FROM THE CONVERSATION

2 soft, 3 certain, 4 bouncing, 5 factors

Can you remember...? 1–7

GRAMMAR & VOCABULARY

- a 1 big-headed, 2 hooded, 3 Basically,
 4 changeable, 5 stressful,
 6 impressive, 7 overslept, 8 awake,
 9 lay, 10 conductor
- **b** 1 a, 2 b, 3 b, 4 a, 5 c, 6 c, 7 c, 8 a, 9 a, 10 c

8A

1 VOCABULARY

- **a** 2 burglary, 3 burglar, 4 break into, 5 steal
- b 2 murder, 3 bribery, 4 stalking,
 5 vandalism, 6 blackmail, 7 hijacking,
 8 forgery, 9 terrorism, 10 hacking,
 11 theft, 12 fraud, 13 robbery,
 14 mugging, 15 smuggling,
 16 kidnapping
- c 2 murderer, 3 stalker, 4 vandal,
 5 blackmailer, 6 hijacker, 7 forger,
 8 terrorist, 9 hacker, 10 thief,
 11 fraudster, 12 robber, 13 mugger,
 14 smuggler, 15 kidnapper
- d 2 stalked, 3 smuggled, 4 bribed, 5 mugged, 6 committed, 7 burglarized, 8 murdered, 9 stole, 10 blackmailed, 11 hijacked, 12 forged, 13 set off, 14 kidnapped, 15 vandalized, 16 hacked
- e 2 catch, 3 committed, 4 arrest, 5 question, 6 charged, 7 judge, 8 jury, 9 court, 10 accused, 11 witnesses, 12 evidence, 13 proof, 14 acquitted, 15 verdict, 16 punishment, 17 sentenced

2 VOCABULARY FROM READING

2 prey, 3 impression, 4 hand over, 5 claim, 6 wary, 7 scam, 8 target

3 PRONUNCIATION

a 2 surroundings, 3 future, 4 punish, 5 quilty

4 GRAMMAR

- a 3 had been stolen
 - 4 be caught
 - 5 questioned
 - 6 visited
 - 7 has / 's just been arrested
 - 8 is /'s being held
 - 9 will be heard
 - 10 expects
 - 11 be given
 - 12 will be stolen
- **b** 2 have our burglar alarm tested
 - 3 have / 've had my car repaired (by a mechanic)
 - 4 had our windows broken
 - 5 will / 'll have my carpets cleaned
 - 6 has / 's had his computer hacked
 - 7 has his apartment cleaned
 - 8 are / 're having our back yard redesigned
- **c** 3 is expected to be acquitted
 - 4 are reported to have taken the president's wife

- 5 thought that the terrorists are hiding somewhere in France
- 6 known that the suspect is dangerous
- 7 said that the police have arrested three men
- 8 are reported to have damaged several buildings in the area
- d Students' own answers

8B

1 GRAMMAR

- a 2 eating, 3 return, 4 visiting,5 to dance, 6 of committing, 7 to take,8 to give, 9 not to be, 10 stealing
- **b** 2 insisted on going
 - 3 suggested going
 - 4 offered to make
 - 5 warned us not to park
 - 6 apologized for being
 - 7 invited Sarah to have dinner
 - 8 reminded me to sign
- c Students' own answers

2 PRONUNCIATION

- Stress on first syllable: offer, order, promise, threaten
 Stress on second syllable: admit, advise, agree, convince, deny, insist,
 - advise, agree, convince, deny, insist invite, persuade, refuse, regret, remind, suggest
- c 2 refused to
 - 3 threatened to
 - 4 promised to
 - 5 agreed to
 - 6 apologized to

3 VOCABULARY

- a 2 wed, 3 quit, 4 quiz, 5 back, 6 hit,7 tabbed, 8 vows, 9 spat, 10 split,11 bids, 12 clash
- b 2 advice columnist, 3 critics,
 4 commentator, 5 reporter, 6 editor,
 7 host, 8 freelance journalist, 9
 newscaster
- **c** 2 objective, 3 censored, 4 sensational, 5 accurate

4 VOCABULARY FROM READING

Can be trusted: legitimate, reliable, reputable

Can't be trusted: misleading, untrustworthy

Made more dramatic: exaggerated Not true: fake, false, improbable

9A

1 GRAMMAR

- a 2 to, 3 even though, 4 in order to,5 Although, 6 so as not to,
 - 7 in spite of, 8 so that, 9 though, 10 for
- **b** 2 in spite of its ideal location / being in an ideal location / the fact it was in an ideal location
 - 3 they could sell more products
 - 4 in order not to miss my train
 - 5 although I was very late
 - 6 despite being the managing director

2 VOCABULARY

 a 2 consumer, 3 brand, 4 advertising campaign, 5 misleading, 6 slogan,
 7 publicity, 8 be sued, 9 claim

- b 2 chain, 3 close down, 4 branch,5 recession, 6 boom, 7 flop, 8 drop,9 manufacture, 10 merge
- c 2 markets, 3 produces, 4 imports,
 5 has / 's expanded, 6 exports,
 7 growing, 8 launch a new product,
 9 become the market leader, 10 take over
- d 2 makes, 3 doing, 4 made, 5 made, 6 did, 7 made, 8 make, 9 doing, 10 make
- e 2 a, 3 d, 4 b, 5 e, 6 f, 7 h, 8 g
- f Students' own answers

3 PRONUNCIATION

2 trans<u>port, 3 in</u>crease, 4 de<u>creased,</u> 5 <u>prog</u>ress, 6 per<u>mits,</u> 7 pro<u>du</u>ces, 8 <u>re</u>funds, 9 <u>im</u>ports, 10 <u>re</u>cords

9B

1 GRAMMAR

- a 3 ✓
 - 4 some advice
 - 5 a piece of luggage
 - 6 some bad news
 - 7 glass
 - 8 /
 - 9 good behaviour
- 10 some paper
- **b** 2 are, 3 are, 4 is, 5 are, 6 is, 7 is, 8 is, 9 are, 10 is
- c Students' own answers

2 VOCABULARY

- a 2 post, 3 auto, 4 mono, 5 over, under,6 mega, 7 multi, 8 bi, 9 anti, 10 mis
- b 2 careful, 3 waterproof, 4 useful,5 homeless, 6 bulletproof,7 drinkable, 8 hopeless
- c 2 weakness, 3 absence, 4 vandalism, 5 Loneliness, 6 racism, 7 childhood, 8 entertainment, 9 improvement, 10 convenience, 11 distance, 12 brotherhood
- **d** 2 death, 3 heat, 4 width, 5 hunger, 6 loss, 7 height, 8 thought, 9 strength, 10 success

3 VOCABULARY FROM READING

- 2 head home
- 3 perks
- 4 a lack of
- 5 echoes
- 6 delivers7 sprawling
- 8 state-of-the-art

4 PRONUNCIATION

unemployment

Stress on first syllable: friendliness, government, ignorance, poverty
 Stress on second syllable: bilingual, convenience, excitement, reduction
 Stress on third syllable: entertainment, overcrowded,

Colloquial English 8 & 9

1 LOOKING AT LANGUAGE

2 had their day, 3 get into your head, 4 word for word, 5 their ears perk up, 6 a captive audience, 7 hit a false note

VOCABULARY FROM THE INTERVIEW

2 bet, 3 short, 4 fan, 5 tapped, 6 gold

3 THE CONVERSATION

2 a, 3 e, 4 f, 5 c, 6 b

4 VOCABULARY FROM THE CONVERSATION

2 subtle, 3 rush, 4 subliminally, 5 point

Can you remember...? 1–9

GRAMMAR & VOCABULARY

- a 1 has been studying
 - 2 climbing (very) much
 - 3 had his number
 - 4 get used to living
 - 5 looking forward to seeing you
 - 6 never forget visiting Florence
 - 7 must have left your jacket
 - 8 looks as if / though Emily
 - 9 had our shower fixed
 - 10 encouraged him to enter
 - 11 Despite leaving home / having left home late
 - 12 a new pair of shorts
- **b** 1 as, 2 have, 3 by, 4 is / 's, 5 fact, 6 to, 7 take, 8 spite, 9 Even, 10 at

10A

1 VOCABULARY & **PRONUNCIATION**

- a 2 c, 3 a, 4 c, 5 b, 6 a, 7 c, 8 b
- c 2 biology / biological; different syllable
 - 3 <u>bo</u>tany / bo<u>ta</u>nical; different syllable
 - 4 <u>che</u>mist / <u>che</u>mistry; same syllable
 - 5 ge<u>ne</u>tic / ge<u>ne</u>ticist; same syllable
 - 6 physics / physicist; same syllable
 - scientist / scientific; different syllable
 - 8 zo<u>o</u>logist / zoo<u>log</u>ical; different syllable
- d 3 drugs, 4 discovery, 5 carry out, 6 prove, 7 clinical trials, 8 volunteer, 9 guinea pigs, 10 clone

2 VOCABULARY FROM LISTENING

2 dissolve, 3 particle, 4 scatter, 5 water vapor, 6 reflect, 7 moist, 8 rotate, 9 gravity

3 VOCABULARY FROM READING

2 plausible, 3 far-fetched, 4 long, 5 achievable, 6 way, 7 obstacles, 8 implausible, 9 possible, 10 real, 11 speculative

4 GRAMMAR

- a 2 X Everybody was
 - X Everything went wrong
 - 4 🗸 5 **/**

 - 7 X Most people
 - 8 X All men
- **b** 2 None, 3 any, 4 none, 5 no, 6 Any

- c 2 neither, 3 either, 4 nor, 5 both, 6 Neither, 7 either, 8 nor
- d 2 most, 3 Both, 4 no, 5 any, 6 neither, 7 all, 8 none, 9 either, 10 every

10B

1 GRAMMAR

- **a** 2 a
 - 3 -, -
 - 4 5 the, the
 - 6
 - 7 a
- 8 -, -
- 2 the
 - 3 The
 - 4
 - -, the
 - 5 The, the
 - 6
- The, the
- 8
- 3 🗸
 - 4 X at school
 - 5 🗸
 - 6 X at church
 - 8 X in college
 - 9 X gone to prison
- 10 🗸
- **d** 2 c, 3 b, 4 c, 5 b, 6 b, 7 a, 8 a, 9 c,

2 VOCABULARY

- a 2 d, 3 i, 4 f, 5 g, 6 c, 7 e, 8 a, 9 j, 10 b
- **b** 2 rain or shine
 - 3 right or wrong
 - 4 now or never
 - 5 all or nothing
 - 6 once or twice
 - 7 more or less 8 sooner or later
- c 2 sick and tired
 - 3 By and large
 - 4 touch and go
 - 5 law and order 6 safe and sound
 - 7 wait and see
 - 8 now and again

3 VOCABULARY FROM **READING**

- 2 gift of gab
- sound bites
- 4 orator

4 PRONUNCIATION

- a Good morning / and thank you for coming. / I'm here / to talk about / an interesting place to visit / in my country. I'm going to tell you / about the city of Poughkeepsie / in upstate New York. / Poughkeepsie is on the Hudson River, / and it has one of the world's longest elevated pedestrian walking bridges / measuring 1.28 miles. / The city is famous / for Locust Grove, / the home of Samuel F.B. Morse / the inventor of Morse Code. / It has several beautiful colleges, / such as Vassar College / and Marist College. / Poughkeepsie is full of museums, / independent stores, / and wonderful places / to eat and drink. / The city / is easily accessible from New York City / by train, / and it is perfect / for a day trip / or a weekend break.
- c Students' own answers
- d Students' own answers

www.pardistalk.ir/library







